

May 2021

IN ULIP PRODUCTS THE INVESTMENT RISK IN THE INVESTMENT PORTFOLIO SHALL BE BORNE BY THE POLICY HOLDER

THE LINKED INSURANCE PRODUCTS DO NOT OFFER ANY LIQUIDITY DURING THE FIRST FIVE YEARS OF THE CONTRACT. THE POLICYHOLDER WILL NOT BE ABLE TO SURRENDER/WITHDRAW THE MONIES INVESTED IN LINKED INSURANCE PRODUCTS COMPLETELY OR PARTIALLY TILL THE END OF THE FIFTH YEAR.



#### Disclaimer/Disclosure

Aviva Life Insurance Company India Limited Aviva Towers ,Sector road,Opp.Golf Course, DLF Phase-V,Sector 43,Gurgoan,Haryana-122 003 Tel:+91(0)1242709000-01, Fax: +91(0)124 2571 214 Registered office:2nd Floor,Prakashdeep Building, 7,Tolstoy Marg, New Delhi -110 001

#### **MARKET REVIEW**

May 2021



#### **Equity Commentary:**

#### **India Market Updates**

The Indian equity markets registered notable gains, especially during the second half of the month with Nifty-50 rising by 6.5% as at May 201 end. During the first half of the month, the losses in the equity markets were on account of worsening Covid-2019 situation in the country and the resultant re-imposition of state level lockdowns. The elevated number of mortalities and the slow pace of vaccination amidst supply concerns weighed on investor sentiments coupled with the growing inflationary fears. These lockdown also led to downward revision in the GPD estimates by multi-lateral institutions. Following the decline in the case loads in the last 10 days of the month, improved macroeconomic data during the month (high GST collections for April, better than expected growth in industrial output amidst a low statistical base, benign CPI inflation) led to the index gains. The US S&P-500 gained 0.5% driven by improved prospects of economic recovery fuelled by sustained fiscal policy support, US Federal Reserve's assurance to provide ample liquidity support, strong momentum of corporate earnings data in Q1-2021 and robust macroeconomic data (better than expected US jobless claims and upbeat flash PMI data). Also, at the far end of the month, US President Joe Biden unveiled a \$6 trillion budget for next year that included new safety net programs for the poor and middle class. European shares performed exceedingly well in May compared with US equity markets, chiefly led by upbeat corporate earnings and buoyant corporate guidance for 2021, renewed optimism about economic recovery amidst easing of curbs and swifter pace of vaccinations.

During the month, RBI announced a host of liquidity and regulatory measures which included second tranche of GSAP 1.0 program aggregating Rs 35,000 crores, term liquidity facility of Rs 50,000 crores for emergency healthcare services, special long term repo operations of Rs 10,000 crores for small finance banks and resolution/restructuring framework-2.0 for individuals and small businesses with an exposure cap of Rs 25 crores. Gol also received a large RBI surplus of close to Rs 99,122 crores, which is almost Rs 45,000 crores more than the budget estimate.

India's manufacturing PMI slipped to a 10-month low of 50.8 in May'21 from 55.5 in Apr'21 as the country battled second wave of Covid-2019 infections. New orders rose at the slowest pace since Aug'20 on the back of subdued demand. Due to scarcity of row materials, input cost and inflation was above its long-run average. In April 2021, the eight core sectors registered a double-digit output growth of 56.1% compared with 11.4% growth in March 2021; the high growth is attributed to a low base effect (-37.9% in April' 20). On MoM (month-on-month) basis, the core sector output has been lower by 15.1% with a broad-based contraction across all segments.

WPI inflation jumped to 10.5% in Apr'21 from 7.4% in Mar'21 led by broad based increase in food, fuel and manufactured products inflation. A low base effect and rising global commodity prices imply WPI inflation will go up even further. Fuel and power inflation rose steeply by 20.9% in Apr'21 from 10.3% in Mar'21. Core inflation rose to its highest level at 8.4% in Apr'21 from 7% in Mar'21. Meanwhile CPI inflation moderated to 4.29% in April as against 5.52% in March, primarily due to reduction in food prices.

FDI inflows into India in FY21 rose by 10% to a historic high of US\$ 81.7bn and equity FDI inflows rose by 19% to US\$ 59.6bn. On the external front, India's exports rose by 195.7% in Apr'21 versus 60.3% in Mar'21, and imports rose by 167.1% versus 53.7% in Mar'21; the sharp jump is owing to have effect.

The country's GDP grew by 1.6% in the fourth quarter of FY21, an improvement over the 0.5% growth in third quarter and the negative growth of 24.4% and 7.4% in the first two quarters of FY21. India is one of the select few economies that have witnessed positive year-on-year growth in the last two consecutive quarters. The economic growth for the year as a whole came in at -7.3%, which was better than the -8.0% growth projected in the second advance estimate.

#### **Global Market Updates**

Global manufacturing PMI improved a tad in May'21 to 56 from 55.9 in Apr'21. Out of 30 countries, 24 registered improvement in business conditions. Eurozone led the gains with final manufacturing PMI at 63.1 versus 62.9 in Apr'21. Ut's final PMI too reached record high of 65.6 in May'21 up from 60.9 in Apr'21. Globally, firms reported upturn in output and sharp increase in new orders (at 11-year high).

Manufacturing PMI in both Japan (53 in May'21 from 53.6 in Apr'21) and South Korea (53.7 from 54.6) moderated, albeit remaining in the expansion territory. The moderation was led by softer pace of increase in new orders and output. However in China, Caixin manufacturing PMI rose to 52 in May'21 from 51.9, supported by domestic and external demand, Input costs remained elevated. Employment was broadly stable.

US GDP rose at an unrevised pace of 6.4% in Q1CY21 from 4.3% in Q4CY20. Euro Area GDP contracted by 0.6% in Q1CY21 on a QoQ basis; in Q4CY20. GDP declined by 0.7%.

#### Outlook

Global markets especially developed economies continued to rally mainly led by faster than expected Covid-2019 vaccination drives and additional stimulus package in the US. Accordingly, the pace of recovery across developed markets continued to surprise positively which has been well supported by key central banks who maintain their resolve for an easy monetary policy for many years to come. High frequency data related to output and employment continues to best expectations. Biden's infrastructure push and less restrictive immigration policies are positive for global growth and should drive recovery in emerging markets as well. The progress on the pace of vaccinations remains a key monitorable as surge in cases can be controlled and need for lackdowns can be done away with, leading to a more structural upside in earnings outlook over the medium term.

Before the surge in 2nd wave of infections, India's economy was also witnessing a sharp surprise in recovery, leading to strong earnings upgrades and better than expected GDP numbers. Given the sharp and rapid spread in infections during the 2nd wave, growth is expected to be hit to some extent. However, it will be significantly lower than the last wave as restrictions remain localized and phased out. Further, e-commerce, manufacturing and movement of goods remain largely unaffected. With the new cases already coming down sharply, the respective State Government are planning to reopen areas where cases have come down meaningfully.

Gol's slew of targeted measures for the MSMEs, Agri/Rural economy and Lenders and RBI's rate cuts and strong easing measures is supporting the recovery process. Forecast for a near-normal monsoons (fourth consecutive), the rural economy remains stable. The Union Budget for 2021-22, with a pro growth focus and thrust on infrastructure creation is akin to fiscal stimulus. The key risk remains postponement of demand and a more gradual recovery, given the larger number of households which have been impacted during the current wave.

Faster rate of vaccination is the only durable solution which has been the emphasis of the GoI in the recent months. Clearing the regulatory and pricing hurdles will pave the way for more vaccines to be launched. Improved availability and vaccination drives especially for the vulnerable section can lead to a more long-lasting recovery and normalization. In the near term, markets have broadly priced in the faster-than-expected normalization and can witness some consolication.

From a more structural standpoint, the pandemic has accelerated the progress on strong reforms o The cut in corporate tax rates, Gol's focus on Atmanirbhar Bharat and PLI (product-linked

- The cut in corporate tax rates, Gol's focus on Atmaniabhar Bharat and PLI (product-linked incentivisation) would encourage domestic manufacturing and would reduce import dependency and encourage domestic manufacturing.
- New labour laws passed recently is another momentous reform which will propel ease of doing business and manufacturing
- The farm sector reforms and the proposed power sector reforms will help strengthen the rural economy and improve urban infrastructure over the next 5-10 years

There are sustained signs of revival in the real estate sector, with decadal low interest rates, correction in prices and better affordability. Declining interest rate environment, massive global liquidity which has started flowing into EMs will lead to a cyclical recovery in the economy over the medium to long term.

#### No. Of Funds Managed

Fund Manager	Equity Fund	Debt Fund	Balanced Fund
Jayesh Sundar	10	NA	19
Nitin Garg	NA	6	19

#### **MARKET REVIEW**

May 2021



#### **Fixed Income Outlook:**

Indian Government Bond Yields continued to trade range bound around 6% in the month of May, , driven by a mix of factors: announcement of the second tranche of GSAP 1.0, partial auction rejections, and partial devolvement in auctions. In terms of AAA corporates, while front-end of the curve saw marginal spread compression, 10Y spreads remained rangebound.

India's second wave of Covid cases significantly receded by end of May with reduction in stress on medical infrastructure. India's Covid case addition is down 55% from peak and active cases are down 49% since peaking three weeks back. Cases in Mumbai / Delhi are now near 3-month lows. Several large states are also showing cases less than half recent peak. The test positivity ratio has declined to an 8-week low of 8.7%, with testing near recordhigh 2.1 m/day. The daily fatality rate has also started declining, though it's still high at 3.5k/day. Hospital bed occupancy in large cities is now off-peak, as well as for specialized care facilities (O2 and Ventilator beds).

CPI Headline inflation eased to 4.3% in Apr-21 and as compared to 5.5% in Mar-21. The was driven by a moderation in food inflation and a favorable base effect. Core CPI inflation (CPI excluding food, fuel, petrol and diesel) eased to 5.5% from 6.11% last month, although it remained significantly above the headline inflation print. For now, muted food inflation for the month suggests that pandemic related state lockdowns/restrictions had little bearing on food prices. However, going forward, the balance of risks is tilted towards the upside (input costs pressures, impact of supply disruptions etc.).

IIP jumped to a series high of 22.4% in Mar-21. While YoY improvement was largely expected, sequential improvement of 10.6% was a positive surprise. This suggests that sporadic lockdowns that were imposed in March had a limited impact on industrial activity and that the economy was on a solid path of recovery before the second wave became acute. Going forward, with rising number of states under a lockdown, IIP is expected to take a hit in April as suggested also by a number of high frequency indicators. Although, the fall could be less severe as compared to the first wave due to local containment strategies adopted instead of a nation-wide lockdown.

WPI inflation came in at 10.5% in April (7.4% in March), aided by low base and a spike in input costs. Food inflation was at 4.9%, fuel inflation was at 20.9%, and core inflation was at 8.5%. On a sequential basis, WPI inflation rose 1.9%, with items such as base metals (3.2%), manufactured food (3.2%), and chemicals and products (1.6%) registering strong sequential increases.

India May (flash) merchandise trade deficit narrowed to USD 6.3 bn vs 15.2 bn prev. Exports rose by USD 1.6 bn MoM, mainly on petro volumes. Imports were down by USD 7.2 bn MoM, mainly on collapse in gold imports. A broader fall would have been expected in core imports given the lockdown, but this has been negligible – the limited damage indicates a much smaller impact of second wave restrictions, allowing the current account likely to return to deficit this year.

#### Outlook

We believe the inflation may remain in the RBI target range till H1FY2022, however sharp growth recovery and sharp increase in global commodity prices and manufacturing inflation might result in a positive delta to inflation. Also, if the growth recovery momentum continues, without being affected much by the second Covid wave, we may see a gradual rollback of monetary accommodation measures by the RBI, which can cause some uptick in yields. Some of the growth recovery and accommodation withdrawal is starting to get priced in, but a lot depends on the continuation of growth momentum. While the current yields are somewhat supported by RBI intervention across the yield curve, the space for incremental intervention has considerably reduced given the future outlook on growth and inflation. We are currently marginally underweight in duration versus benchmark.

#### No. Of Funds Managed

Fund Manager	Equity Fund	Debt Fund	Balanced Fund
Jayesh Sundar	10	NA	19
Nitin Garg	NA	6	19

# Life Unit Linked Bond Fund ULIF01306/02/2008LIFEDEBTFU122 May 2021



**Investment Objective**: The investment objective of the debt fund is to provide progressive capital growth with relatively lower investment risks.

The risk profile for this fund is Low

NAV as on May 31,2021:	27.3741
Inception Date:	06-Feb-08
Fund Manager:	Nitin Garg

Fund v/s Benchm						
	1 Month	6 Months	1 Year	2 Years*	3 Years*	Inception
Portfolio return	0.39%	1.48%	6.74%	4.32%	5.39%	7.85%
Benchmark**	0.59%	1.29%	6.24%	9.57%	9.94%	7.65%

\* Compound Annual Growth Rate (CAGR)

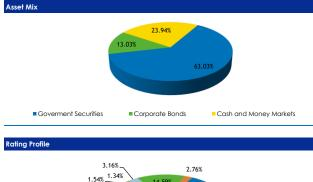
Targeted Asset Allocation (%)				
Min	Max			
0.00%	40.00%			
60.00%	100.00%			
	0.00%			

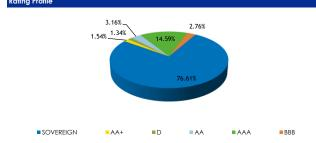
The actual asset allocation will remain within the 'minimum' and 'maximum' range based on market opportunities and future outlook of the markets.

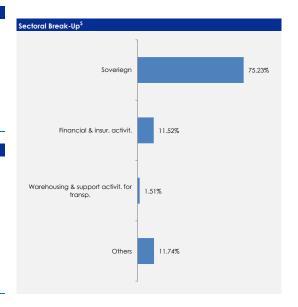
Asset Class Wise AUM		
Asset Class	AUM (in Cr.)	
Equity	Nil	
Debt	7.58	
Total	7.58	

Modified Duration <sup>#</sup>	
Security Type	Duration
Fixed Income Investments	4 97

Security Name	Net Asset (%)
Government Securities	63.03%
6.67% GOI 2050	13.38%
7.26% GOI 2029	12.78%
6.79% GOI 2029	9.62%
6.17% GOI 2021	7.14%
7.11% Gujarat SDL 2031	6.07%
06.64% GOI 2035	5.14%
8.46% Gujarat SDL 2026	2.31%
6.76% GOI 2061	1.54%
6.45% Maharashtra SDL 2027	1.45%
7.61% GOI 2030	1.31%
Others	2.29%
Corporate Bonds	13.03%
Rural Electrification Corporation	2.95%
Indiabulls Housing Finance Ltd.	2.82%
Yes Bank Ltd.	2.71%
Adani Ports and Special Economic Zone Ltd.	1.51%
LIC Housing Finance Ltd.	1.43%
Reliance Capital Ltd.	0.99%
Dewan Housing Finance Corporation Ltd.	0.33%
Indiabulls Housing Finance Ltd.	0.29%
Cash and Money Markets	23.94%
Portfolio Total	100.00%









#### **Fund Details**

**Investment Objective:** The investment objective of the fund is to provide progressive returns on your investment and carry capital guarantee as defined in the policy terms & conditions.

The risk profile for this fund is Low

NAV as on May 31,2021:	35.5125
Inception Date:	27-Jan-04
Fund Manager:	Jayesh Sundar, Nitin Garg

Fund v/s Benchm	ark Return (	%)				
	1 Month	6 Months	1 Year	2 Years*	3 Years*	Inception
Portfolio return	1.19%	4.39%	16.08%	8.64%	8.61%	8.14%
Benchmark**	1.47%	4.04%	13.48%	10.71%	10.75%	7.90%

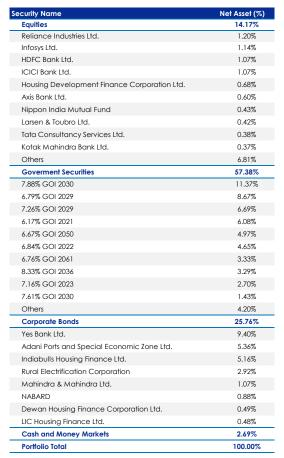
<sup>\*</sup> Compound Annual Growth Rate (CAGR)

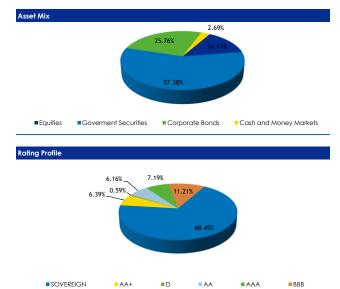
Targeted Asset Allocation (%)		
Security Type	Min	Max
Cash and Money Market Instrument	0.00%	40.00%
Equity	0.00%	20.00%
Government and other Debt Securities	60.00%	100.00%

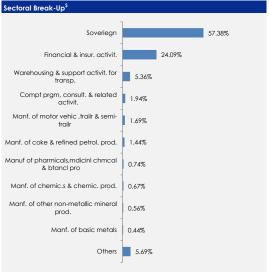
The actual asset allocation will remain within the 'minimum' and 'maximum' range based on market opportunities and future outlook of the markets.

Asset Class Wise AUM		
Asset Class	AUM (in Cr.)	
Equity	19.33	
Debt	117.24	
Total	136.57	

Modified Duration <sup>#</sup>	
Security Type	Duration
Fixed Income Investments	4.94









#### ınd Details

**Investment Objective:** Progressive return on your investment by investing majority portion in debt securities, with a minimum exposure to equities.

The risk profile for this fund is Low

NAV as on May 31,2021:	29.8767
Inception Date:	11-Jul-06
Fund Manager:	Jayesh Sundar, Nitin Garg

Fund v/s Benchmark Return (%)						
	1 Month	6 Months	1 Year	2 Years*	3 Years*	Inception
Portfolio return	1.26%	4.46%	15.61%	6.93%	7.26%	7.62%
Benchmark**	1.47%	4.04%	13.48%	10.71%	10.75%	8.50%

<sup>\*</sup> Compound Annual Growth Rate (CAGR)

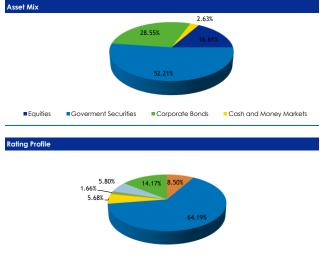
Targeted Asset Allocation (%)					
Security Type	Min	Max			
Cash and Money Market Instruments	0.00%	40.00%			
Equity	0.00%	20.00%			
Government and other Debt Securities	60.00%	100.00%			

The actual asset allocation will remain within the 'minimum' and 'maximum' range based on market opportunities and future outlook of the markets.

Asset Class Wise AUM			
Asset Class	AUM (in Cr.)		
Equity	4.93		
Debt	24.74		
Total	29.67		

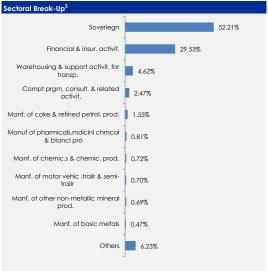
Modified Duration <sup>#</sup>	
Security Type	Duration
Fixed Income Investments	5.09





■D

■ AA



\$Sector Classification is as per National Industrial Classification ( All Economic Activities) -2008 NIC

=AA+

SOVEREIGN

■ AAA

■ BBB



#### **Fund Details**

**Investment Objective**: The fund is designed to provide long-term cumulative capital growth while controlling risk, by availing opportunities in debt and equity markets.

The risk profile for this fund is Medium

NAV as on May 31,2021:	84.6511
Inception Date:	06-Jun-02
Fund Manager:	Jayesh Sundar, Nitin Garg

Fund v/s Benchmark Return (%)						
	1 Month	6 Months	1 Year	2 Years*	3 Years*	Inception
Portfolio return	2.66%	8.57%	24.58%	9.17%	8.80%	12.35%
Benchmark**	2.64%	7.75%	23.77%	12.00%	11.66%	10.75%

<sup>\*</sup> Compound Annual Growth Rate (CAGR)

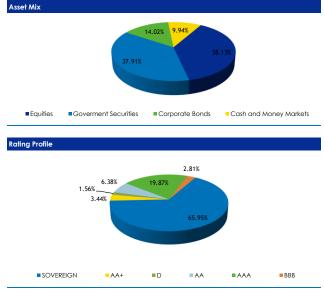
Targeted Asset Allocation (%)					
Security Type	Min	Max			
Cash and Money Market Instruments	0.00%	40.00%			
Equity	0.00%	45.00%			
Government and other Debt Securities	50.00%	90.00%			

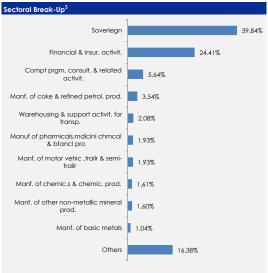
The actual asset allocation will remain within the 'minimum' and 'maximum' range based on market opportunities and future outlook of the markets.

Asset Class Wise AUM			
Asset Class	AUM (in Cr.)		
Equity	115.48		
Debt	187.31		
Total	302.79		

Modified Duration <sup>#</sup>	
Security Type	Duration
Fixed Income Investments	5.24







# Life Unit Linked Growth Fund ULIF00527/01/2004LIFEGROWTH122 May 2021



#### **Fund Details**

**Investment Objective:** The fund is designed to provide long-term cumulative capital growth while managing the risk of a relatively high exposure to equity markets. The policy holder gets the full benefit of a rise in the market.

The risk profile for this fund is High

 NAV as on May 31,2021:
 78.5446

 Inception Date:
 27-Jan-04

 Fund Manager:
 Jayesh Sundar, Nitin Garg

Fund v/s Benchmark Return (%)						
	1 Month	6 Months	1 Year	2 Years*	3 Years*	Inception
Portfolio return	5.36%	17.40%	48.65%	11.17%	10.22%	13.17%
Benchmark**	5.01%	15.32%	46.67%	13.77%	12.87%	12.11%

\* Compound Annual Growth Rate (CAGR)

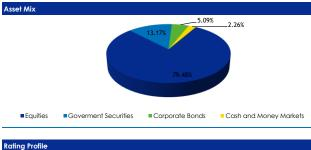
Targeted Asset Allocation (%)		
Security Type	Min	Max
Cash and Money Market Instruments	0.00%	40.00%
Equity	30.00%	85.00%
Government and other Debt Securities	0.00%	50.00%

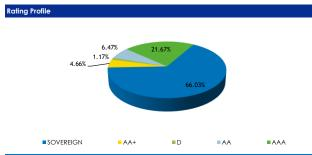
The actual asset allocation will remain within the 'minimum' and 'maximum' range based on market opportunities and future outlook of the markets.

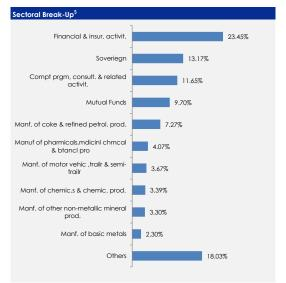
Asset Class Wise AUM		
Asset Class	AUM (in Cr.)	
Equity	724.18	
Debt	186.79	
Total	910.96	

Modified Duration <sup>#</sup>	
Security Type	Duration
Fixed Income Investments	6.09









# Life Unit Linked Enhancer Fund ULIF01230/01/2008LIENHANCER122 May 2021



#### und Details

**Investment Objective**: The fund is designed to provide long-term cumulative capital growth while managing the risk of exposure to equity markets. The policy holder gets the full benefit of a rise in the market.

The risk profile for this fund is High

NAV as on May 31,2021:	34.5687
Inception Date:	30-Jan-08
Fund Manager:	Jayesh Sundar

Fund v/s Benchmark Return (%)						
	1 Month	6 Months	1 Year	2 Years*	3 Years*	Inception*
Portfolio return	6.23%	22.15%	64.53%	11.79%	10.85%	9.78%
Benchmark**	6.50%	20.15%	62.65%	14.30%	13.21%	8.62%

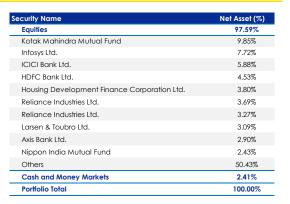
<sup>\*</sup> Compound Annual Growth Rate (CAGR)

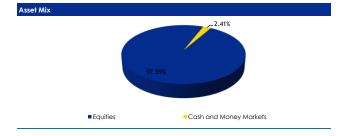
Targeted Asset Allocation (%)		
Security Type	Min	Max
Debt and Money Market Instruments	0.00%	40.00%
Equity	60.00%	100.00%

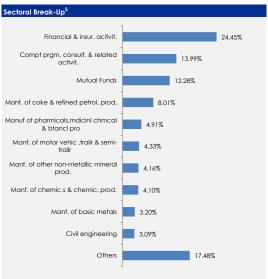
The actual asset allocation will remain within the 'minimum' and 'maximum' range based on market opportunities and future outlook of the markets.

Asset Class Wise AUM	
Asset Class	AUM (in Cr.)
Equity	53.43
Debt	1.33
Total	54.76

Modified Duration <sup>#</sup>	
Security Type	Duration
Fixed Income Investments	N A







## Life Unit Linked Index Fund

ULIF01002/01/2008LIFEINDEXF122 May 2021



#### und Details

**Investment Objective**: The investment objective of this fund is to generate returns in line with the stock market index - NIFTY 50.Subject to exposure norms applicable under the IRDA of India (Investment) regulations.

The risk profile for this fund is High

NAV as on May 31,2021:	25.9886
Inception Date:	02-Jan-08
Fund Manager:	Jayesh Sundar

Fund v/s Benchmark Return (%)						
	1 Month	6 Months	1 Year	2 Years*	3 Years*	Inception
Portfolio return	6.13%	22.28%	64.46%	13.82%	12.79%	7.40%
Benchmark**	6.50%	20.15%	62.65%	14.30%	13.21%	7.14%

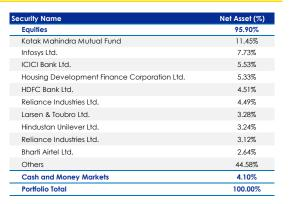
-	Compouna	Annuai	Growth	Kate	(CAGR)

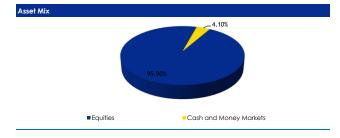
Targeted Asset Allocation (%)		
Security Type	Min	Max
Debt Securities Incl. Money Market Instruments	0.00%	20.00%
Equity	80.00%	100.00%

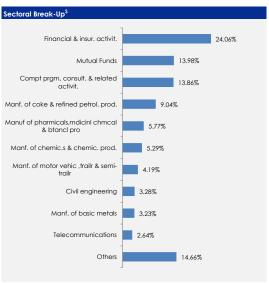
The actual asset allocation will remain within the 'minimum' and 'maximum' range based on market opportunities and future outlook of the markets.

Asset Class Wise AUM	
Asset Class	AUM (in Cr.)
Equity	55.41
Debt	2.37
Total	57.78

Modified Duration <sup>#</sup>	
Security Type	Duration
Fixed Income Investments	N A







#### Life Unit Linked **PSU Fund** ULIF02208/01/2010LIFEPSUFND122

May 2021



Fund Details
nvestment Objective: To generate steady returns through investment in PSU and related

The risk profile for this fund is High

equities.

NAV as on May 31,2021:	15.7551
Inception Date:	08-Jan-10
Fund Manager:	Jayesh Sundar

Fund v/s Benchm	ark Return (	%)				
	1 Month	6 Months	1 Year	2 Years*	3 Years*	Inception
Portfolio return	10.74%	49.16%	77.29%	5.94%	4.03%	4.07%
Benchmark**	12.99%	43.65%	69.09%	-1.41%	-1.23%	-2.13%
* Compound Annual Gro	wth Rate (CAGR)					

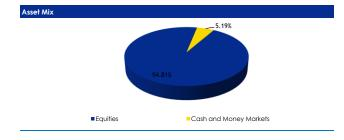
Targeted Asset Allocation (%)		
Security Type	Min	Max
Money Market & Other Cash Instruments	0.00%	40.00%
Equity	60.00%	100.00%
Debt	0.00%	40.00%

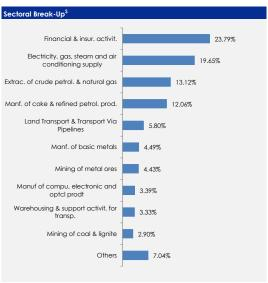
The actual asset allocation will remain within the 'minimum' and 'maximum' range based on market opportunities and future outlook of the markets.

Asset Class Wise AUM		
Asset Class	AUM (in Cr.)	
Equity	63.21	
Debt	3.47	
Total	66.67	

Modified Duration <sup>#</sup>	
Security Type	Duration
Fixed Income Investments	N.A.







## Life Unit Linked Infrastructure Fund ULIF01908/01/2010LIFEINFRAF122

ULIF01908/01/2010LIFEINFRAF122 May 2021



#### Fund Details

**Investment Objective:** To generate steady returns through investment in infrastructure and related equities

The risk profile for this fund is High

NAV as on May 31,2021:	17.3414
Inception Date:	08-Jan-10
Fund Manager:	Jayesh Sundar

Fund v/s Benchme	ark Return (	%)				
	1 Month	6 Months	1 Year	2 Years*	3 Years*	Inception
Portfolio return	6.64%	33.64%	90.43%	19.55%	11.17%	4.95%
Benchmark**	6.78%	26.37%	52.12%	13.84%	9.06%	1.45%

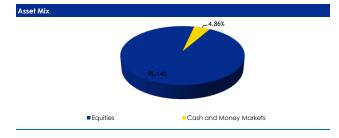
Targeted Asset Allocation (%)		
Security Type	Min	Max
Money Market & Other Cash Instruments	0.00%	40.00%
Equity	60.00%	100.00%
Debt	0.00%	40.00%

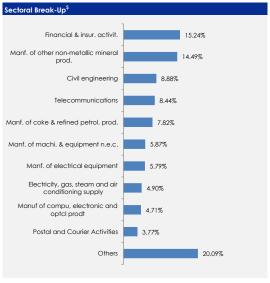
The actual asset allocation will remain within the 'minimum' and 'maximum' range based on market opportunities and future outlook of the markets.

Asset Class Wise AUM		
Asset Class	AUM (in Cr.)	
Equity	27.05	
Debt	1.38	
Total	28.43	

Modified Duration <sup>#</sup>	
Security Type	Duration
Fixed Income Investments	N.A.







# Life Unit Linked Dynamic P/E Fund ULIF03201/08/2011LIFDYNAMIC122 May 2021



#### und Details

Investment Objective: To provide long term capital appreciation through dynamic asset allocation between Debt and Equity. The allocation to Equity and Equity Related Securities is determined with reference to the Forward Price Earning (P/E) multiple of the Nifty 50 index and the remainder is invested in Debt and Money Market instruments.

The risk profile for this fund is High

NAV as on May 31,2021:	28.0738
Inception Date:	01-Aug-11
Fund Manager:	Jayesh Sundar, Nitin Garg

Month	6 Months	1 Year	2 Years*	3 Years*	Inception
.04%	17.90%	54.12%	12.10%	10.95%	11.06%
.93%	15.13%	49.39%	14.82%	13.25%	11.08%
	.04%	.04% 17.90% .93% 15.13%	.04% 17.90% 54.12% .93% 15.13% 49.39%	.04% 17.90% 54.12% 12.10% .93% 15.13% 49.39% 14.82%	.04% 17.90% 54.12% 12.10% 10.95% .93% 15.13% 49.39% 14.82% 13.25%

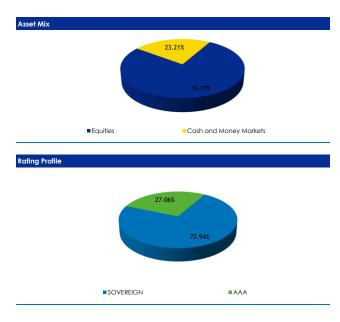
Targeted Asset Allocation (%)					
Security Type	Min	Max			
Debt and Money Market Instruments	0.00%	100.00%			
Equity	0.00%	100.00%			

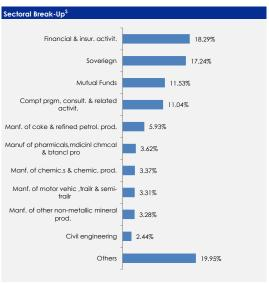
The actual asset allocation will remain within the 'minimum' and 'maximum' range based on market opportunities and future outlook of the markets.

Asset Class Wise AUM		
Asset Class	AUM (in Cr.)	
Equity	64.96	
Debt	19.63	
Total	84.59	

Modified Duration <sup>#</sup>	
Security Type	Duration
Fixed Income Investments	0.58

Security Name	Net Asset (%)
Equities	76.79%
Kotak Mahindra Mutual Fund	9.85%
Infosys Ltd.	6.16%
ICICI Bank Ltd.	4.41%
Housing Development Finance Corporation Ltd.	3.06%
HDFC Bank Ltd.	2.89%
Reliance Industries Ltd.	2.62%
Reliance Industries Ltd.	2.50%
Larsen & Toubro Ltd.	2.44%
Axis Bank Ltd.	2.22%
State Bank of India	1.72%
Others	38.92%
Cash and Money Markets	23.21%
Portfolio Total	100.00%







### Fund Details Investment Objective: To generate a steady income through investment in high quality

fixed income securities

The risk profile for this fund is Low

NAV as on May 31,2021:	22.4487
Inception Date:	08-Jan-10
Fund Manager:	Nitin Garg

Fund v/s Benchm						
	1 Month	6 Months	1 Year	2 Years*	3 Years*	Inception
Portfolio return	0.32%	1.15%	5.14%	4.99%	5.62%	7.35%
Benchmark**	0.59%	1.29%	6.24%	9.57%	9.94%	8.37%

\* Compound Annual Growth Rate (CAGR)

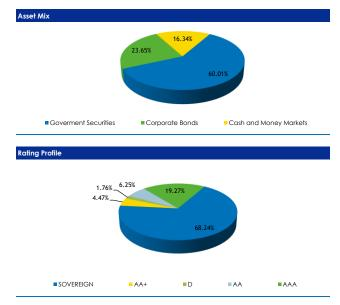
Targeted Asset Allocation (%)				
Min	Max			
60.00%	100.00%			
0.00%	40.00%			
	60.00%			

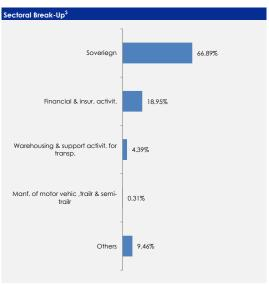
The actual asset allocation will remain within the 'minimum' and 'maximum' range based on market opportunities and future outlook of the markets.

Asset Class Wise AUM		
Asset Class	AUM (in Cr.)	
Equity	Nil	
Debt	130.34	
Total	130.34	

Modified Duration <sup>#</sup>	
Security Type	Duration
Fixed Income Investments	4.99

Security Name	Net Asset (%)
Government Securities	60.01%
6.67% GOI 2050	13.94%
6.17% GOI 2021	12.77%
7.26% GOI 2029	10.91%
6.79% GOI 2029	5.61%
06.64% GOI 2035	5.11%
7.88% GOI 2030	2.95%
08.20% OIL MKT GOI 2024	2.09%
7.61% GOI 2030	2.00%
7.11% Gujarat SDL 2031	1.92%
6.76% GOI 2061	1.48%
Others	1.23%
Corporate Bonds	23.65%
Indiabulls Housing Finance Ltd.	5.74%
Adani Ports and Special Economic Zone Ltd.	4.39%
Rural Electrification Corporation	3.86%
LIC Housing Finance Ltd.	2.62%
LIC Housing Finance Ltd.	2.50%
Power Finance Corporation Ltd.	2.11%
Dewan Housing Finance Corporation Ltd.	0.96%
Reliance Capital Ltd.	0.77%
Indiabulls Housing Finance Ltd.	0.39%
Mahindra & Mahindra Ltd.	0.31%
Cash and Money Markets	16.34%
Portfolio Total	100.00%





## Life Unit Linked Protector Fund-II ULIF02108/01/2010LIPROTE-II122

ULIF02108/01/2010LIPROTE-II122 May 2021



#### **Fund Details**

**Investment Objective**: To generate steady returns with a minimum exposure to equities The risk profile for this fund is Low

NAV as on May 31,2021:	22.9818
Inception Date:	08-Jan-10
Fund Manager:	Jayesh Sundar, Nitin Garg

Fund v/s Benchmark Return (%)						
	1 Month	6 Months	1 Year	2 Years*	3 Years*	Inception
Portfolio return	1.27%	4.23%	12.95%	6.75%	6.94%	7.57%
Benchmark**	1.47%	4.04%	13.48%	10.71%	10.75%	8.81%

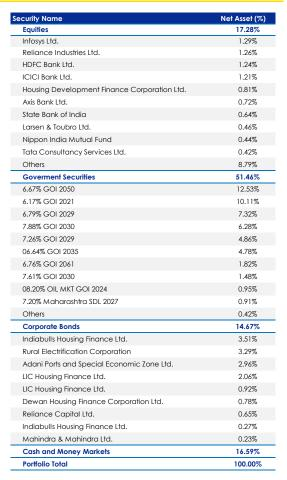
<sup>\*</sup> Compound Annual Growth Rate (CAGR)

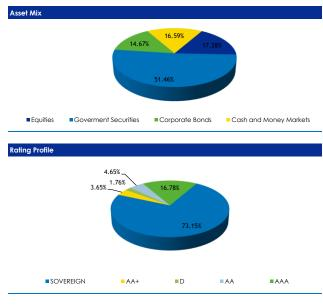
Targeted Asset Allocation (%)					
Security Type	Min	Max			
Money Market & other cash instruments	0.00%	40.00%			
Equity	0.00%	20.00%			
Debt	25.00%	100.00%			

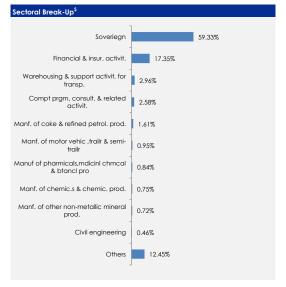
The actual asset allocation will remain within the 'minimum' and 'maximum' range based on market opportunities and future outlook of the markets.

Asset Class Wise AUM		
Asset Class	AUM (in Cr.)	
Equity	10.00	
Debt	47.86	
Total	57.86	

Modified Duration <sup>#</sup>	
Security Type	Duration
Fixed Income Investments	5.08







# Life Unit Linked Balance Fund-II ULIF01508/01/2010LIBALAN-II122 May 2021



#### und Details

Investment Objective: To generate a balance of capital growth and steady returns

The risk profile for this fund is Medium

NAV as on May 31,2021:	25.5970
Inception Date:	08-Jan-10
Fund Manager:	Jayesh Sundar, Nitin Garg

Fund v/s Benchmark Return (%)						
	1 Month	6 Months	1 Year	2 Years*	3 Years*	Inception
Portfolio return	2.96%	9.65%	26.73%	9.77%	9.12%	8.59%
Benchmark**	2.94%	8.68%	26.46%	12.28%	11.86%	9.51%
* Compound Annual Growth Rate (CAGR)						

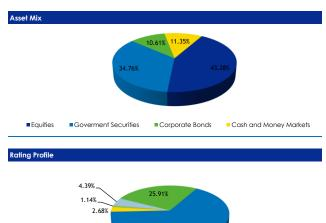
Targeted Asset Allocation (%)					
Security Type	Min	Max			
Money Market & Other Cash Instruments	0.00%	40.00%			
Equity	0.00%	45.00%			
Debt	25.00%	100.00%			

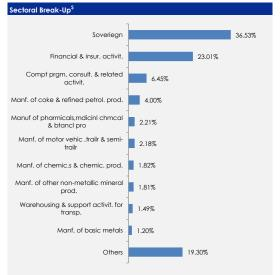
The actual asset allocation will remain within the 'minimum' and 'maximum' range based on market opportunities and future outlook of the markets.

Asset Class Wise AUM		
Asset Class	AUM (in Cr.)	
Equity	63.23	
Debt	82.87	
Total	146.11	

Modified Duration <sup>#</sup>	
Security Type	Duration
Fixed Income Investments	5 16







\$Sector Classification is as per National Industrial Classification ( All Economic Activities) -2008 NIC

AA+

■D

■ AA

SOVEREIGN

■AAA



#### Fund Details

**Investment Objective:** To generate long term capital appreciation with high equity exposure.

The risk profile for this fund is High

NAV as on May 31,2021:	27.9216
Inception Date:	08-Jan-10
Fund Manager:	Jayesh Sundar, Nitin Garg

Fund v/s Benchmark Return (%)								
	1 Month	6 Months	1 Year	2 Years*	3 Years*	Inception		
Portfolio return	5.30%	17.44%	49.02%	11.72%	10.52%	9.43%		
Benchmark**	5.01%	15.32%	46.67%	13.77%	12.87%	9.92%		

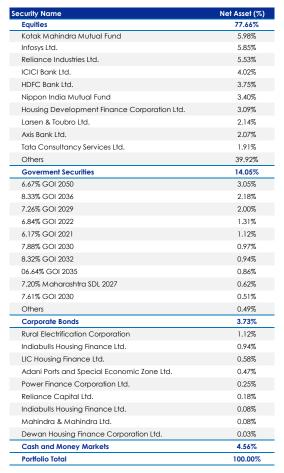
\* Compound Annual Growth Rate (CAGR)

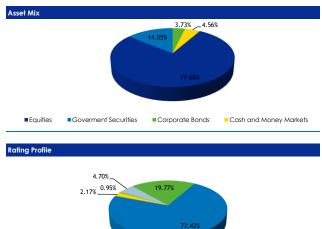
Targeted Asset Allocation (%)						
Security Type	Min	Max				
Money Market & other cash instruments	0.00%	40.00%				
Equity	30.00%	85.00%				
Debt	0.00%	50.00%				

The actual asset allocation will remain within the 'minimum' and 'maximum' range based on market opportunities and future outlook of the markets.

Asset Class Wise AUM				
Asset Class	AUM (in Cr.)			
Equity	131.77			
Debt	37.89			
Total	169.66			

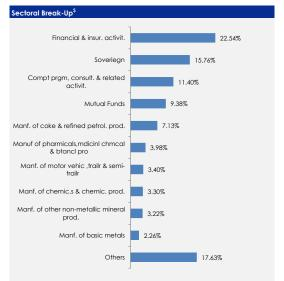
Modified Duration <sup>#</sup>	
Security Type	Duration
Fixed Income Investments	5.54





■D

■ AA



\$Sector Classification is as per National Industrial Classification ( All Economic Activities) -2008 NIC

AA+

SOVEREIGN

■AAA

## Life Unit Linked Enhancer Fund-II

ULIF01708/01/2010LIFENHN-II122 May 2021



Fund Details										
Investment Objective:	То	provide	aggressive,	long	term	capital	growth	with	high	equity
exposure.										

The risk profile for this fund is High

NAV as on May 31,2021:	33.6460
Inception Date:	08-Jan-10
Fund Manager:	Jayesh Sundar

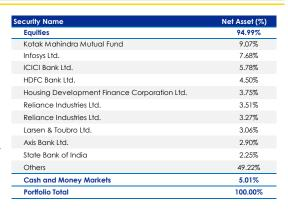
Fund v/s Benchmark Return (%)								
	1 Month	6 Months	1 Year	2 Years*	3 Years*	Inception		
Portfolio return	6.21%	22.28%	64.67%	12.60%	11.53%	11.23%		
Benchmark**	6.50%	20.15%	62.65%	14.30%	13.21%	10.02%		
Compound Annual Growth Rate (CAGR)								

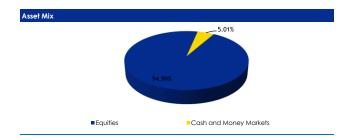
Targeted Asset Allocation (%)						
Security Type	Min	Max				
Money Market & Other Cash Instruments	0.00%	40.00%				
Equity	60.00%	100.00%				
Debt	0.00%	40.00%				

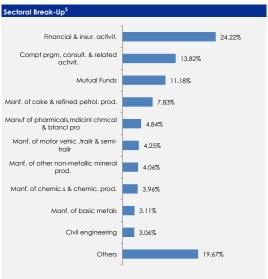
The actual asset allocation will remain within the 'minimum' and 'maximum' range based on market opportunities and future outlook of the markets.

Asset Class Wise AUM	
Asset Class	AUM (in Cr.)
Equity	495.82
Debt	26.21
Total	522.03

Modified Duration <sup>#</sup>	
Security Type	Duration
Fixed Income Investments	N A







# Life Unit Linked Index Fund-II ULIF02008/01/2010LIFINDX-II122 May 2021



#### Fund Details

**Investment Objective**: To generate returns in line with the stock market index - NIFTY 50. The risk profile for this fund is High

NAV as on May 31,2021:	28.1771
Inception Date:	08-Jan-10
Fund Manager:	Jayesh Sundar

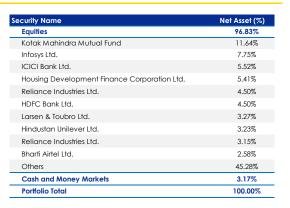
Fund v/s Benchmark Return (%)					
1 Month	6 Months	1 Year	2 Years*	3 Years*	Inception
6.14%	22.26%	64.91%	13.46%	12.33%	9.51%
6.50%	20.15%	62.65%	14.30%	13.21%	10.02%
	1 Month 6.14%	1 Month 6 Months 6.14% 22.26%	1 Month         6 Months         1 Year           6.14%         22.26%         64.91%	1 Month         6 Months         1 Year         2 Years*           6.14%         22.26%         64.91%         13.46%	1 Month         6 Months         1 Year         2 Years         3 Years           6.14%         22.26%         64.91%         13.46%         12.33%

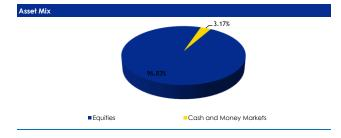
Targeted Asset Allocation (%)				
Security Type	Min	Max		
Debt and Money Market Instruments	0.00%	20.00%		
Equity	80.00%	100.00%		

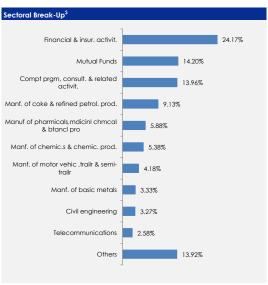
The actual asset allocation will remain within the 'minimum' and 'maximum' range based on market opportunities and future outlook of the markets.

Asset Class Wise AUM		
Asset Class	AUM (in Cr.)	
Equity	69.59	
Debt	2.29	
Total	71.88	

Modified Duration <sup>#</sup>	
Security Type	Duration
Fixed Income Investments	N.A.







#### Life Unit Linked

#### **Discontinued Policy Fund**

ULIF03127/01/2011LIDISCPLCY122 May 2021



#### und Details

**Investment Objective:** The investment objective of the Discontinued Policy Fund is to provide a minimum guaranteed return as prescribed by IRDAI from time to time.

The risk profile for this fund is Low

NAV as on May 31,2021:	19.5067
Inception Date:	27-Jan-11
Fund Manager:	Nitin Garg

Fund v/s Benchmark Return (%)					
1 Month	6 Months	1 Year	2 Years*	3 Years*	Inception
0.24%	1.53%	3.39%	4.44%	5.08%	6.67%
	1 Month	1 Month 6 Months	1 Month 6 Months 1 Year	1 Month 6 Months 1 Year 2 Years	1 Month 6 Months 1 Year 2 Years 3 Years

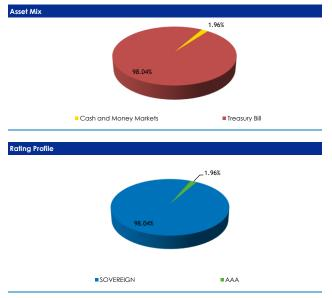
Targeted Asset Allocation (%)			
Security Type	Min	Max	
Money Market	0.00%	40.00%	
Government Securities	60.00%	100.00%	

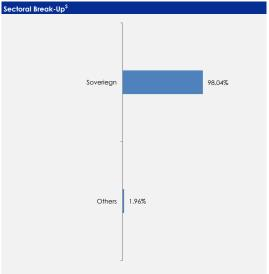
The actual asset allocation will remain within the 'minimum' and 'maximum' range based on market opportunities and future outlook of the markets.

Asset Class Wise AUM	
Asset Class	AUM (in Cr.)
Equity	Nil
Debt	178.74
Total	178.74

Modified Duration <sup>#</sup>	
Security Type	Duration
Fixed Income Investments	U 35







## Pension Unit Linked Pension Secure Fund

ULIF00803/03/2005PN\$N\$ECURE122 May 2021



#### und Details

**Investment Objective:** The investment objective of the fund is to provide progressive return on investment and carry capital guarantee as defined in the policy terms & conditions.

The risk profile for this fund is Low

NAV as on May 31,2021:	32.2290
Inception Date:	03-Mar-05
Fund Manager:	Jayesh Sundar, Nitin Garg

Fund v/s Benchmark Return (%)						
	1 Month	6 Months	1 Year	2 Years*	3 Years*	Inception
Portfolio return	1.46%	4.36%	12.51%	7.11%	7.28%	8.07%
Benchmark**	1.47%	4.04%	13.48%	10.71%	10.75%	8.36%

<sup>\*</sup> Compound Annual Growth Rate (CAGR)

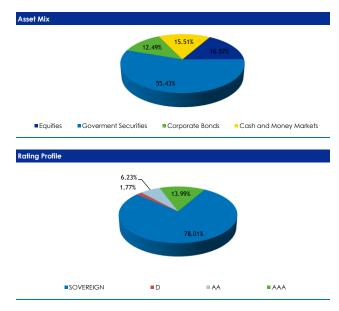
Targeted Asset Allocation (%)					
Security Type	Min	Max			
Cash and Money Market Instruments	0.00%	40.00%			
Equity	0.00%	20.00%			
Government and other Debt Securities	60.00%	100.00%			

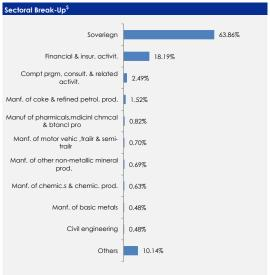
The actual asset allocation will remain within the 'minimum' and 'maximum' range based on market opportunities and future outlook of the markets.

Asset Class Wise AUM	
Asset Class	AUM (in Cr.)
Equity	5.71
Debt	28.75
Total	34.46

Modified Duration <sup>#</sup>	
Security Type	Duration
Fixed Income Investments	4.93

Security Name	Net Asset (%)
Equities	16.57%
Infosys Ltd.	1.23%
HDFC Bank Ltd.	1.18%
Reliance Industries Ltd.	1.18%
ICICI Bank Ltd.	1.17%
Housing Development Finance Corporation Ltd.	0.76%
Axis Bank Ltd.	0.73%
State Bank of India	0.61%
Larsen & Toubro Ltd.	0.48%
Nippon India Mutual Fund	0.43%
Tata Consultancy Services Ltd.	0.43%
Others	8.37%
Government Securities	55.43%
7.26% GOI 2029	15.49%
6.67% GOI 2050	13.09%
6.17% GOI 2021	9.32%
7.88% GOI 2030	4.93%
6.79% GOI 2029	3.70%
06.64% GOI 2035	3.16%
7.20% Maharashtra SDL 2027	2.49%
6.76% GOI 2061	1.39%
7.61% GOI 2030	1.02%
08.20% OIL MKT GOI 2024	0.84%
Corporate Bonds	12.49%
Rural Electrification Corporation	5.94%
Indiabulls Housing Finance Ltd.	4.65%
Reliance Capital Ltd.	1.09%
Indiabulls Housing Finance Ltd.	0.45%
Dewan Housing Finance Corporation Ltd.	0.36%
Cash and Money Markets	15.51%
Portfolio Total	100.00%





## Pension Unit Linked Pension Protector Fund

ULIF01408/02/2008PNSPROTECT122 May 2021



#### und Details

**Investment Objective**: Progressive return on your investment by investing majority portion in debt securities, with a minimum exposure to equities

The risk profile for this fund is Low

NAV as on May 31,2021:	26.3882
Inception Date:	08-Feb-08
Fund Manager:	Jayesh Sundar, Nitin Garg

Fund v/s Benchmark Return (%)						
	1 Month	6 Months	1 Year	2 Years*	3 Years*	Inception
Portfolio return	1.53%	5.02%	14.51%	6.38%	6.91%	7.55%
Benchmark**	1.47%	4.04%	13.48%	10.71%	10.75%	8.06%

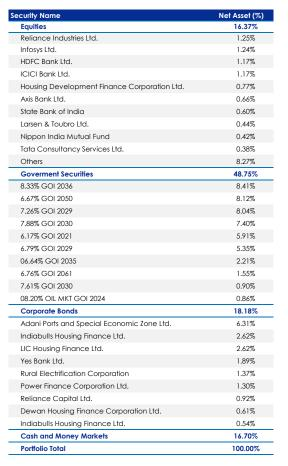
\* Compound Annual Growth Rate (CAGR)

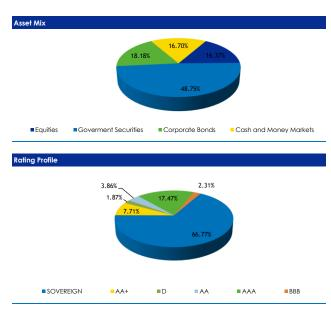
Targeted Asset Allocation (%)					
Security Type	Min	Max			
Cash and Money Market Instruments	0.00%	40.00%			
Equity	0.00%	20.00%			
Government and other Debt Securities	60.00%	100.00%			

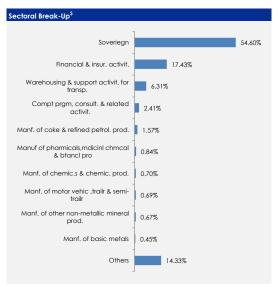
The actual asset allocation will remain within the 'minimum' and 'maximum' range based on market opportunities and future outlook of the markets.

Asset Class Wise AUM			
Asset Class	AUM (in Cr.)		
Equity	2.67		
Debt	13.64		
Total	16.31		

Modified Duration <sup>#</sup>	
Security Type	Duration
Fixed Income Investments	5.03







## Pension Unit Linked Pension Balanced Fund

ULIF00311/02/2003PNSBALANCE122 May 2021



#### **Fund Details**

**Investment Objective**: The fund is designed to provide long-term cumulative capital growth while controlling overall risk, by availing opportunities in debt and equity markets. The risk profile for this fund is Medium

NAV as on May 31,2021:	65.6651
Inception Date:	11-Feb-03
Fund Manager:	Jayesh Sundar, Nitin Garg

Fund v/s Benchmark Return (%)						
	1 Month	6 Months	1 Year	2 Years*	3 Years*	Inception*
Portfolio return	2.88%	8.98%	24.50%	8.68%	8.52%	11.29%
Benchmark**	2.64%	7.75%	23.77%	12.00%	11.66%	10.22%

<sup>\*</sup> Compound Annual Growth Rate (CAGR)

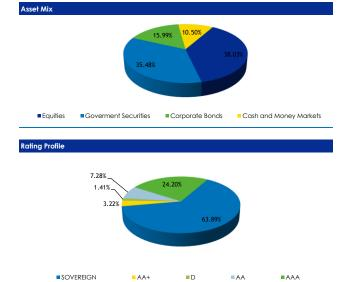
Targeted Asset Allocation (%)				
Security Type	Min	Max		
Cash and Money Market Instruments	0.00%	40.00%		
Equity	0.00%	45.00%		
Government and other Debt Securities	50.00%	90.00%		

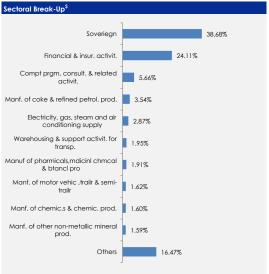
The actual asset allocation will remain within the 'minimum' and 'maximum' range based on market opportunities and future outlook of the markets.

Asset Class Wise AUM		
Asset Class	AUM (in Cr.)	
Equity	17.83	
Debt	29.06	
Total	46.89	

Modified Duration <sup>#</sup>	
Security Type	Duration
Fixed Income Investments	5 16







## Pension Unit Linked Pension Growth Fund

ULIF00703/03/2005PNSNGROWTH122 May 2021



#### und Details

**Investment Objective:** The fund is designed to provide long-term cumulative growth while managing the risk of relatively high exposure to equity markets.

The risk profile for this fund is High

NAV as on May 31,2021:	45.0539
Inception Date:	03-Mar-05
Fund Manager:	Jayesh Sundar, Nitin Garg

Fund v/s Benchm	ark Return (	%)				
	1 Month	6 Months	1 Year	2 Years*	3 Years*	Inception
Portfolio return	4.09%	13.10%	35.87%	10.50%	9.69%	10.34%
Benchmark**	3.82%	11.51%	34.82%	13.02%	12.37%	10.73%

<sup>\*</sup> Compound Annual Growth Rate (CAGR)

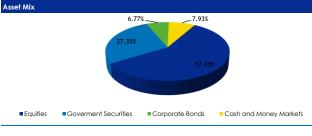
Targeted Asset Allocation (%)				
Security Type	Min	Max		
Cash and Money Market Instruments	0.00%	40.00%		
Equity	20.00%	60.00%		
Government and other Debt Securities	20.00%	60.00%		

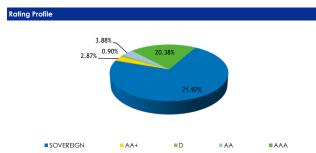
The actual asset allocation will remain within the 'minimum' and 'maximum' range based on market opportunities and future outlook of the markets.

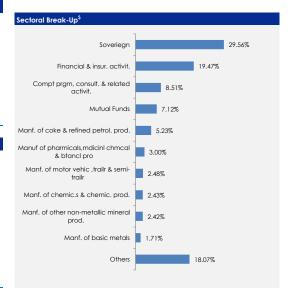
Asset Class Wise AUM	
Asset Class	AUM (in Cr.)
Equity	39.35
Debt	28.58
Total	67.93

Modified Duration <sup>#</sup>	
Security Type	Duration
Fixed Income Investments	5 29









## Pension Unit Linked Pension Index Fund

ULIF01122/01/2008PNSNINDEXF122 May 2021



#### und Details

**Investment Objective:** The investment objective of this fund is to generate returns in line with the stock market index - NIFTY 50

The risk profile for this fund is High

NAV as on May 31,2021:	32.0505
Inception Date:	22-Jan-08
Fund Manager:	Jayesh Sundar

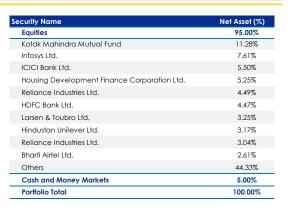
Months	1 Year	2 Years*	3 Years*	Inception
				meephon
2.35%	64.59%	13.83%	12.84%	9.14%
0.15%	62.65%	14.30%	13.21%	9.04%

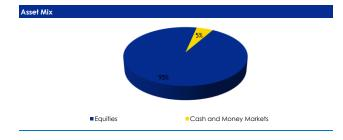
Targeted Asset Allocation (%)				
Security Type	Min	Max		
Debt Securities Incl. Money Market Instruments	0.00%	20.00%		
Equity	80.00%	100.00%		

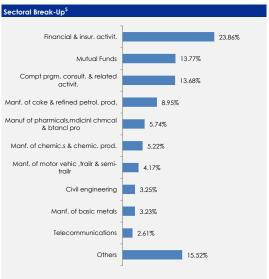
The actual asset allocation will remain within the 'minimum' and 'maximum' range based on market opportunities and future outlook of the markets.

Asset Class Wise AUM	
Asset Class	AUM (in Cr.)
Equity	112.95
Debt	5.97
Total	118.92

Modified Duration <sup>#</sup>	
Security Type	Duration
Fixed Income Investments	N A







#### **Pension Infrastructure Fund**

ULIF02525/01/2010PNSNINFRAF122 May 2021



#### und Details

**Investment Objective:** This fund is designed to generate steady returns through investment in infrastructure and related equities.

The risk profile for this fund is High

NAV as on May 31,2021:	17.6496
Inception Date:	25-Jan-10
Fund Manager:	Jayesh Sundar

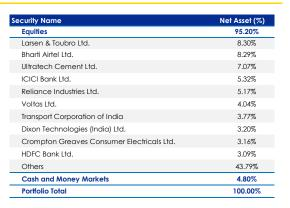
rk Return (	/o <b>)</b>				
1 Month	6 Months	1 Year	2 Years*	3 Years*	Inception
6.65%	33.96%	89.89%	18.35%	10.35%	5.13%
6.78%	26.37%	52.12%	13.84%	9.06%	1.91%
	6.65%	6.65% 33.96%	6.65% 33.96% 89.89%	6.65% 33.96% 89.89% 18.35%	6.65% 33.96% 89.89% 18.35% 10.35%

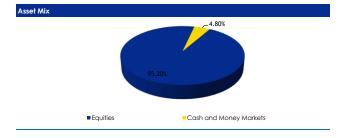
Targeted Asset Allocation (%)		
Security Type	Min	Max
Cash and Money Market Instruments	0.00%	40.00%
Equity	60.00%	100.00%

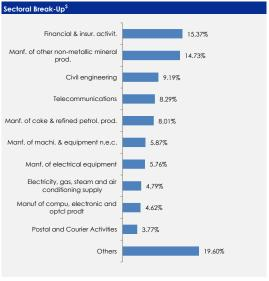
The actual asset allocation will remain within the 'minimum' and 'maximum' range based on market opportunities and future outlook of the markets.

Asset Class Wise AUM	
Asset Class	AUM (in Cr.)
Equity	3.52
Debt	0.18
Total	3.70

Modified Duration <sup>#</sup>	
Security Type	Duration
Fixed Income Investments	N.A.







## Pension Unit Linked Pension PSU Fund

ULIF02725/01/2010PNSNPSUFND122 May 2021



#### Fund Details

Equity

**Investment Objective:** This fund is designed to generate steady returns through investment in PSU and related equities.

The risk profile for this fund is High

NAV as on May 31,2021:	16.1384
Inception Date:	25-Jan-10
Fund Manager:	Jayesh Sundar

Month	6 Months	1 Year	2 Years*	3 Years*	Inception
1.14%	49.31%	77.24%	6.42%	4.29%	4.31%
2.99%	43.65%	69.09%	-1.41%	-1.23%	-2.13%
		2.99% 43.65%	2.99% 43.65% 69.09%	1.14% 49.31% 77.24% 6.42% 2.99% 43.65% 69.09% -1.41%	1.14% 49.31% 77.24% 6.42% 4.29% 2.99% 43.65% 69.09% -1.41% -1.23%

Targeted Asset Allocation (%)		
Security Type	Min	Max
Cash and Money Market Instruments	0.00%	40.00%

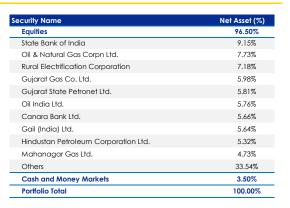
60.00%

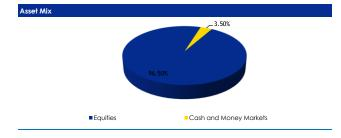
100.00%

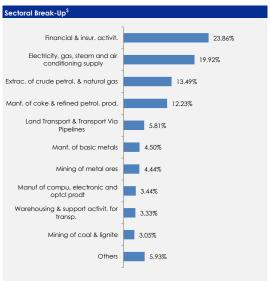
The actual asset allocation will remain within the 'minimum' and 'maximum' range based on market opportunities and future outlook of the markets.

Asset Class Wise AUM	
Asset Class	AUM (in Cr.)
Equity	7.49
Debt	0.27
Total	7.76

Modified Duration <sup>#</sup>	
Security Type	Duration
Fixed Income Investments	N.A.







#### **Pension Protector Fund-II**

ULIF02825/01/2010PNPROTE-II122 May 2021



#### und Details

Investment Objective: Progressive return on your investment by investing majority portion in debt securities, with a minimum exposure to equities

The risk profile for this fund is Low

NAV as on May 31,2021:	21.2656
Inception Date:	08-Jan-10
Fund Manager:	Jayesh Sundar, Nitin Garg

Fund v/s Benchmark Return (%)						
	1 Month	6 Months	1 Year	2 Years*	3 Years*	Inception
Portfolio return	1.44%	4.53%	12.60%	3.01%	4.02%	6.87%
Benchmark**	1.47%	4.04%	13.48%	10.71%	10.75%	8.84%

<sup>\*</sup> Compound Annual Growth Rate (CAGR)

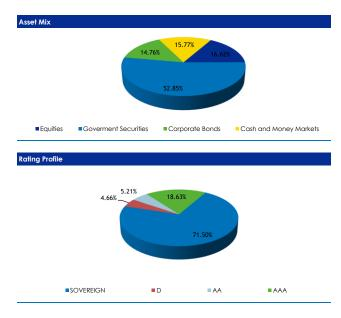
in Ma	
	X
00% 100.0	0%
0% 20.00	)%
)(	00% 20.00

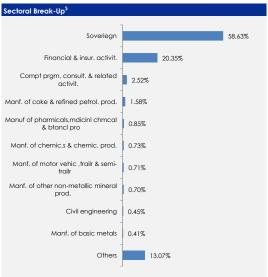
The actual asset allocation will remain within the 'minimum' and 'maximum' range based on market opportunities and future outlook of the markets.

Asset Class Wise AUM		
Asset Class	AUM (in Cr.)	
Equity	0.54	
Debt	2.73	
Total	3.27	

Modified Duration <sup>#</sup>	
Security Type	Duration
Fixed Income Investments	4.96

Security Name	Net Asset (%)
Equities	16.62%
Reliance Industries Ltd.	1.26%
Infosys Ltd.	1.25%
HDFC Bank Ltd.	1.20%
ICICI Bank Ltd.	1.17%
Housing Development Finance Corporation Ltd.	0.78%
Axis Bank Ltd.	0.67%
State Bank of India	0.61%
Larsen & Toubro Ltd.	0.45%
Tata Consultancy Services Ltd.	0.41%
HCL Technologies Ltd.	0.38%
Others	8.44%
Goverment Securities	52.85%
6.67% GOI 2050	12.12%
7.88% GOI 2030	8.73%
8.79% Gujarat SDL 2022	8.11%
7.26% GOI 2029	6.27%
6.17% GOI 2021	5.22%
6.79% GOI 2029	5.03%
06.64% GOI 2035	3.97%
6.76% GOI 2061	1.49%
08.20% OIL MKT GOI 2024	0.98%
7.61% GOI 2030	0.93%
Corporate Bonds	14.76%
Rural Electrification Corporation	3.42%
Indiabulls Housing Finance Ltd.	3.27%
Power Finance Corporation Ltd.	3.24%
Reliance Capital Ltd.	2.29%
Dewan Housing Finance Corporation Ltd.	1.53%
Indiabulls Housing Finance Ltd.	1.01%
Cash and Money Markets	15.77%
Portfolio Total	100.00%





#### **Pension Balanced Fund-II**

ULIF02325/01/2010PNBALAN-II122 May 2021



#### und Details

**Investment Objective:** The fund is designed to provide long-term cumulative capital growth while controlling overall risk, by availing opportunities in debt and equity markets. The risk profile for this fund is Medium

NAV as on May 31,2021:	24.6399
Inception Date:	25-Jan-10
Fund Manager:	Jayesh Sundar, Nitin Garg

Fund v/s Benchmark Return (%)						
	1 Month	6 Months	1 Year	2 Years*	3 Years*	Inception
Portfolio return	3.09%	9.24%	24.92%	9.56%	9.18%	8.27%
Benchmark**	2.64%	7.75%	23.77%	12.00%	11.66%	9.51%

<sup>\*</sup> Compound Annual Growth Rate (CAGR)

Targeted Asset Allocation (%)			
Security Type	Min	Max	
Debt and Money Market Instruments	55.00%	100.00%	
Equity	0.00%	45.00%	

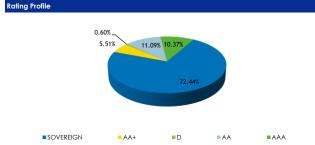
The actual asset allocation will remain within the 'minimum' and 'maximum' range based on market opportunities and future outlook of the markets.

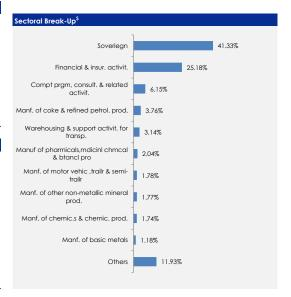
Asset Class Wise AUM	
Asset Class	AUM (in Cr.)
Equity	3.02
Debt	4.26
Total	7.28

Modified Duration <sup>#</sup>	
Security Type	Duration
Fixed Income Investments	5.83

security Name	Not Assot (97)
Equities	Net Asset (%) 41.44%
Infosys Ltd.	3.07%
HDEC Bank I td.	2.97%
Relignce Industries Ltd.	2.89%
ICICI Bank I td.	2.87%
Housing Development Finance Corporation Ltd.	1.90%
Axis Bank I td.	1.62%
State Bank of India	1.52%
Larsen & Toubro Ltd.	1.12%
Nippon India Mutual Fund	1.11%
Tata Consultancy Services Ltd.	0.99%
Others	21.38%
Government Securities	39.96%
7.26% GOI 2029	7.68%
6.79% GOI 2029	6.92%
7.88% GOI 2030	5.88%
8.33% GOI 2036	5.07%
6.67% GOI 2050	4.65%
8.79% Gujarat SDL 2022	3.64%
8.26% GOI 2027	1.68%
7.20% Maharashtra SDL 2027	1.28%
06.64% GOI 2035	0.96%
6.76% GOI 2061	0.80%
Others	1.40%
Corporate Bonds	14.37%
Indiabulls Housing Finance Ltd.	5.87%
Adani Ports and Special Economic Zone Ltd.	3.14%
Rural Electrification Corporation	3.08%
LIC Housing Finance Ltd.	1.49%
Indiabulls Housing Finance Ltd.	0.45%
Dewan Housing Finance Corporation Ltd.	0.34%
Cash and Money Markets	4.23%
Portfolio Total	100.00%







#### **Pension Growth Fund-II**

ULIF02425/01/2010PNGROWT-II122 May 2021



#### and Details

**Investment Objective**: The fund is designed to provide long-term cumulative growth while managing the risk of relatively high exposure to equity markets.

The risk profile for this fund is High

NAV as on May 31,2021:	27.5010
Inception Date:	25-Jan-10
Fund Manager:	Jayesh Sundar, Nitin Garg

Fund v/s Benchm	ark Return (	%)				
	1 Month	6 Months	1 Year	2 Years*	3 Years*	Inception
Portfolio return	4.25%	13.60%	37.19%	9.74%	9.11%	9.32%
Benchmark**	3.82%	11.51%	34.82%	13.02%	12.37%	9.92%

<sup>\*</sup> Compound Annual Growth Rate (CAGR)

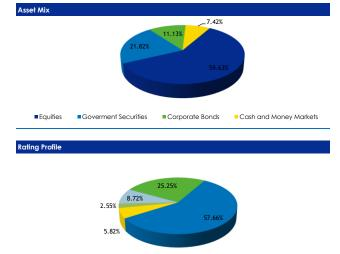
Targeted Asset Allocation (%)			
Security Type	Min	Max	
Debt and Money Market Instruments	40.00%	80.00%	
Equity	20.00%	60.00%	

The actual asset allocation will remain within the 'minimum' and 'maximum' range based on market opportunities and future outlook of the markets.

Asset Class Wise AUM	
Asset Class	AUM (in Cr.)
Equity	5.94
Debt	4.02
Total	9.97

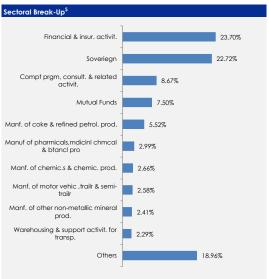
Modified Duration <sup>#</sup>	
Security Type	Duration
Fixed Income Investments	5.56





■D

■ AA



\$Sector Classification is as per National Industrial Classification ( All Economic Activities) -2008 NIC

AA+

SOVEREIGN

■AAA

#### **Pension Index Fund-II**

ULIF02625/01/2010PNINDEX-II122 May 2021



#### und Details

**Investment Objective:** The investment objective of this fund is to generate returns in line with the stock market index - NIFTY 50

The risk profile for this fund is High

NAV as on May 31,2021:	31.0123
Inception Date:	25-Jan-10
Fund Manager:	Jayesh Sundar

Fund v/s Benchmo	ark Return (	%)				
	1 Month	6 Months	1 Year	2 Years*	3 Years*	Inception
Portfolio return	6.11%	22.31%	64.74%	13.33%	12.39%	10.48%
Benchmark**	6.50%	20.15%	62.65%	14.30%	13.21%	10.52%

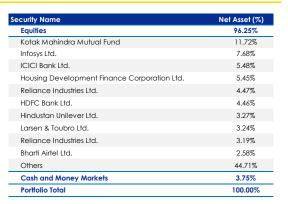
Targeted Asset Allocation (%)			
Security Type	Min	Max	
Debt and Money Market Instruments	0.00%	20.00%	

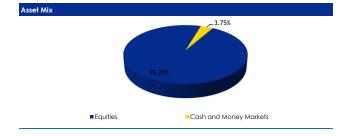
secony type	74111	Mux
Debt and Money Market Instruments	0.00%	20.00%
Equity	80.00%	100.00%

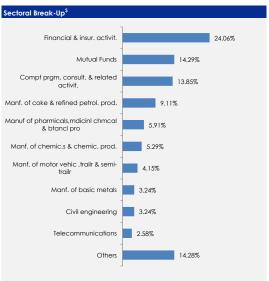
The actual asset allocation will remain within the 'minimum' and 'maximum' range based on market opportunities and future outlook of the markets.

Asset Class Wise AUM	
Asset Class	AUM (in Cr.)
Equity	23.12
Debt	0.90
Total	24.02

Modified Duration <sup>#</sup>	
Security Type	Duration
Fixed Income Investments	N A







Risk control: As a measure of risk control, the investment committee reviews on a quarterly basis, the portfolio composition and the performance vis-a-vis benchmarks of all the funds under management. The investment committee lays down the Investment Mandates and Philosophy which are reviewed periodically. All investments are made within the Parameters laid down by the Investment Mandates and Philosophy.

#### WHERE AND HOW YOU CAN MAKE YOUR PREMIUM PAYMENTS:



Branch Offices

Walk into any of our branch offices and pay your premium through multiple modes (cash payments upto ₹75,000/- only).



Make payments through Net banking or by submitting the NEFT form to the bank.



Pay your premium online using your Visa or MasterCard Credit Card.



Give ECS instructions to your bank account and make premium payments.



Pay your premium online via net-banking (available with selected banks).



Pay your Premium at any of the Axis Bank Branches.



Free Cheque

Avail this facility if your premium amount is above ₹5,000.



Pay your premium with your credit card (VISA or Master Card) by calling us on 1800-180-2266/1800-103-7766.

#### **CAGR- Compounded Annualised Growth Rate**

For more details on risk factors, terms & condition, please read sales brochures carefully before concluding a sale. Tax benefits are as per applicable tax laws which are subject to change. Past performance are not indicative of future returns. Unit-Linked Life Insurance products are different from traditional insurance products and are subject to risk factors. The premium paid in unit-linked life Insurance policies are subject to investment risks associated with capital markets and the NAVs of the units may go up or down based on the performance of the fund and factors influencing the capital market. The insured is responsible for his/her decisions. Aviva Life Insurance Company India Limited is only the name of the Insurance Company and the various funds offered under this contract are the names of the unit linked life insurance contract and do not in any way indicate the quality of the contract, its future prospects or returns. Please know the associated risks and the applicable charges, from your sales representative or the Intermediary or policy document issued by insurance company. The premiums and funds are subject to certain charges related to the fund or to the premium paid and there is a possibility of increase in charges. The various funds offered under this contract are the names of the funds and do not in any way indicate the quality of these plans, their future prospects and returns. Unit-linked funds are subjects to market risks and there is no assurance or guarantee that the objective of the investment fund will be achieved. Past performance of the investment funds do not indicate the future performance of the same. Investors in the Scheme are not being offered any guaranteed / assured results.

#### Benchmark Indices Provided by CRISIL

The composite indices are computed based on national Asset Allocation (weights for sub indices) provided by Aviva from time to time. Such weights for the sub indices would impact the return of the composite index. CRISIL does not take responsibility of variations in the returns due to such changes in weights for sub indices. CRISIL indices are sole property of CRISIL Limited (CRISIL) indices shall not be copied, retransmitted or redistributed in any manner for any commercial use. CRISIL has taken due care and caution in computation of indices, based on data obtained for any errors or for the results obtained from the use of the indices. CRISIL especially states that it has no financial liability whatsoever to the users of CRISIL indices.

Aviva Trade logo displayed above belongs to Aviva Brands Limited and is used by Aviva Life Insurance Company India Limited under License.

#### **BEWARE OF SPURIOUS I FRAUD PHONE CALLS!**

IRDAI is not involved in activities like selling insurance policies, announcing bonus or investment of premiums. Public receiving such phone calls are requested to lodge a police complaint.

Advt. no. AN June 01/21 IRDAI Registration Number: 122



For non-MTNL/BSNL users the number is

0124-2709046

(Monday to Saturday, 8 a.m to 8 p.m)

www.avivaindia.com

#### **Aviva Life Insurance Company India Limited**

Aviva Tower, Sector Road, Opp. Golf Course, Sector 43, Gurgaon, Harvana -122 003

CIN: LI66010DI 2000PI C107880

Tel: +91(0) 124 270 9000-01, Fax: +91(0) 124 257 1214

E-mail: customerservices@avivaindia.com

Registered Office: 2nd Floor, Prakashdeep Building, 7 Tolstoy Marg, New Delhi - 110 001