


IN ULIP PRODUCTS THE INVESTMENT RISK IN THE INVESTMENT PORTFOLIO SHALL BE BORNE BY THE POLICY HOLDER

THE LINKED INSURANCE PRODUCTS DO NOT OFFER ANY LIQUIDITY DURING THE FIRST FIVE YEARS OF THE CONTRACT. THE POLICYHOLDER WILL NOT BE ABLE TO SURRENDER/WITHDRAW THE MONIES INVESTED IN LINKED INSURANCE PRODUCTS COMPLETELY OR PARTIALLY TILL THE END OF THE FIFTH YEAR.



# Disclaimer/Disclosure

Aviva Life Insurance Company India Limited, 401, 4th Floor, Block A, DLF Cyber Park, Sector -20, NH-8, Gurugram, Haryana – 122008 Tel:+91(0)1242709000-01, Fax: +91(0)124 2571 214 Registered office:2nd Floor, Prakashdeep Building, 7, Tolstoy Marg, New Delhi -110 001

# **MARKET REVIEW**

**July 2022** 



## **Economy**

Indian economy is witnessing gradual & consistent growth momentum, while there is a possibility of slowdown in western world. Improvement in domestic demand and expected softening of inflation is adding to the growth momentum as reflected in higher credit demand, strong GST collections & power demand etc. The recent sharp drop in global commodity prices & improvement in supply side factors have also receded possibility of sharp increase in interest rates.

High frequency indicators have continued to show signs of revival in the Indian Economy. GST collections remained robust at Rs1.5tn for June 2022 (May: Rs1.45tn), rising to its second highest level since the introduction of the GST. Collections were 28% higher than its levels in June 2021. GST collections have now stayed above the Rs1.4tn-mark for five straight months. India's manufacturing PMI for the month of July registered at 56.4, showed the fastest expansion in output in last 8 months led by investment growth, with improvement seen across activity along with softer inflation trends. Bank credit has continued to witness robust growth at 14% year-on-year (y-o-y), up from 6.5% in the year-ago period (reported July 16, 2021). Deposit growth has registered a growth of 8.4% y-o-y.

CPI inflation has inched down marginally to 7.01% in June 2022 from 7.04% in the previous month on account of moderation in food inflation. It has, however, continued to remain above the 7.0% mark for the third month in a row and it is expected to trend down in near future as intensity of inflation has come down.

For India as a whole, cumulative rainfall is 8% above LPA (long period average) as of July 30, 2022 leading to expectation of better agricultural output. The storage status of 143 important reservoirs of the country up to July 28, 2022 stood at 101.5 BCM i.e. 57% of total storage capacity at Full Reservoirs Level (FRL). The current year's storage is 119% of the storage last year and 139% of the average storage in the last ten years. As on July 29, 2022, about 76% of the normal sowing area was completed. The total sown area stood at 823.4 lakh hectares, i.e., 2.2% lower than the last year's sown area of 841.7 Lakh hectares. This will impart salubrious impact on the inflationary outlook.

Union Government's fiscal deficit was in check with the government remaining cautious on spending. Centre's June 2022 fiscal deficit came in at Rs1.5tn taking the 1QFY23 fiscal deficit to 21.2% of FY2023BE. Total expenditure moderated to 5.4%YoY in June 2022, from 23.7% in May 2022, led by a decline in revenue expenditure while capital spending rose at a slower pace. Total receipts accelerated, supported by a pickup in growth of non-tax revenues and revenue receipts.

Rupee was one of the worst performing currencies against USD due to demand for USD and aggressive rate actions from the central banks across the globe. It depreciated from Rs. 78.89/\$ (June 2022) to Rs. 79.20/\$ (July 2022), touching a low of Rs80.06/\$ intra-month. Indian forex reserves depleted to \$571.56 billion for the week ended on July 22, 2022 from \$593.32 billion in the month of June. While dollar outflows are the major reason behind this depletion, the change in valuation of reserves held in global currencies other than the US dollar is also partly behind this trend.

## **Fixed Income Outlook and Strategy**

Indian bond market has witnessed some softening of volatility in the month of July 2022 versus recent months. Yields of 10 year government bond has closed at 7.32% versus 7.45% last month aided by overall softening of commodities specially crude and sharp drop in global treasury yields. Yields on US 10 year treasuries have also dropped from 3.01% to 2.65% levels amid recessionary outlook.

Banking systemic surplus liquidity has depleted from around Rs.3lac crores at the start of the month to Rs.0.5lac crores by end. The fall in surplus liquidity was led RBI's forex intervention and centre's borrowing. This resulted in money market rates trading higher than repo rate above 5%, however money market rates will stabilize lower once government spends the borrowed liquidity towards the month-end.

With RBI MPC meet lined up in the month of August and inflation being remained above the RBI's upper threshold of 6% for the past six consecutive months, we expect RBI to continue with its rate hikes at the upcoming August policy. However, as domestic inflationary pressures have moderated from the last policy on account of lower metal & crude oil prices as well as vegetable oil prices, it is expected that there would be tone down in the rate hikes.

We believe Interest rates to be remains supported, as it will take cues from movement in global commodity prices. In near term, bond yields will trade in the narrow range and take further cues from MPC meeting on 5th of August.

We have tactically increased duration in response to drop in commodity prices. Further, we would be maintaining high quality corporate bonds & will endeavor to increase the allocation once spreads reaches to reasonable risk-adjusted levels.

# **Equity: Strategy**

In line with our expectations of a recovery in discretionary demand, pick up in real estate and capex cycle, portfolios have been suitably aligned to reflect the key themes, as identified above. Banking sector credit growth has seen gradually pick up driven by corporate sector, suggesting early signs of capex and higher utilization of working capital limits. Supply chain normalization and fall in commodity prices can benefit sectors such as Autos, which have strong demand tailwind. While rural economy has been languishing for the past one year, there are initial signs of a strong recovery.

Despite some uncertainty, profitability of the Nifty-50 index is still estimated to grow in mid-teens over the next two years. Even as commodity prices have now started easing, businesses continue to demonstrate pricing power with continued price hikes regularly. Excessive market volatility and/or any unexpected adverse impact on the funds is cushioned by having a judiciously balanced portfolio with a mix of defensives (having strong earnings tailwinds), steady growth plays and cyclical.

# **MARKET REVIEW**

**July 2022** 



# **Global Economy:**

The FOMC has raised the funds rate target range by 0.75pp to 2.25%- 2.5% in order to quell the inflation. The statement's characterization of the policy outlook was unchanged from the June statement. Chair Powell has said that the Committee would now make decisions on a meeting-by-meeting basis rather than providing the kind of clear guidance it provided for the last two meetings. ECB has also commenced its rate hiking cycle raising policy rates by 50bp. The deposit rate, which is the rate at which banks park excess liquidity with the central bank, was raised from -0.5% to 0%. The main refinancing rate was raised to 0.5%.

# **Equity Outlook**

NIFTY surged 8.7% in the month of July 2022, after being subdued for most part of the year. The broad based rally led to all sectoral indices closing in green. Globally all markets ended higher /except China and Russia. Better corporate earnings, return of FPIs flows and comments by the US Fed about a moderation in pace of rate boosted investor sentiment.

Global inflation remains elevated but will gradually decline mainly led by globally concerted monetary actions. Prices continue to fall across commodities, which is beneficial for India, having favorable demand tailwinds. Indian economy is in a relatively stronger footing given the following positives:

- De-leveraged corporate balance sheet
- Robust Banking sector
- · Lean household leverage and healthy savings rate
- Better fiscal health with scope for improvement
- Strong foreign exchange reserves
- Better management of inflationary pressures through supply side and other measures (Excise duty cuts etc)

Markets have been volatile in the past few weeks over concerns that the faster than expected tightening is expected to impact growth. Despite this, we expect the following themes to play out over the medium term led by the above mentioned favorable factors for the Indian economy -

- 1. Convergence of public, private capex and real estate up-cycles
  - a. Despite recent inflationary and fiscal pressures, the Government has enough levers to push infra and capex spends, especially in sectors such as defense.
  - b. After almost a decade of muted demand, time correction in prices and rising income levels has improved affordability along with competitive financing rates. Further, robust regulatory regime and sector consolidation in favor of strong organized players, with better execution capabilities and lesser delays

Pickup in the real estate cycle and public capex leads to strong consumption growth as well. This would drive utilization levels up and the private sector capex. Typically, such convergence in the past has led to strong multi-year economic growth.

- 2. Momentum in discretionary consumption The demand tailwinds can be witnessed in many high frequency indicators such strong GST collections, increase in personal credit growth etc
- 3. Normalization of supply chain disruptions

Indian economy is also undergoing some strong structural changes which lay the roadmap for a more sustainable long term growth

- 1. Improving formalization, digitization & financial inclusion
- 2. Focus on efforts to establish India as a credible global supply chain alternative coupled with improving infrastructure efficiency, driving exports as well through the PLI schemes
- 3. Government ceding its monopolies & stepping up privatization to attract private & foreign capital
- 4. Financial and fiscal stability
- 5. Thriving entrepreneurship which is visible in the large investments by venture capitalists driving innovations and employment

The risks to growth are more external than domestic. These risks emanate from high input cost inflation, random supply disruptions and coordinated tightening cycle and the associated capital outflow. In the near term, markets can remain volatile on the back of these risks. That said, commodity prices have started easing, indicating that Inflation could be easing. Moreover, India's multi-year structural growth drivers discussed above and the corporate profitability keeps us constructive on Indian equities over the long term.

# No. Of Funds Managed

Fund Manager	Equity Fund	Debt Fund	Balanced Fund
Jayesh Sundar	6	NA	19
Nitin Garg	NA	6	19
Gurpreet Arora	4	NA	NA

# Life Unit Linked Bond Fund ULIF01306/02/2008LIFEDEBTFU122



## **Fund Details**

**Investment Objective:** The investment objective of the debt fund is to provide progressive capital growth with relatively lower investment risks.

The risk profile for this fund is Low

July 2022

NAV as on July 29,2022:	27.9134
Inception Date:	06-Feb-08
Fund Manager:	Nitin Garg

Fund v/s Benchn	nark Return	(%)				
	1 Month	6 Months	1 Year	2 Years*	3 Years*	Inception*
Portfolio return	1.01%	0.06%	1.89%	3.18%	3.27%	7.34%
Benchmark**	1.02%	-0.02%	1.71%	2.75%	5.84%	7.16%

<sup>\*</sup> Compound Annual Growth Rate (CAGR)

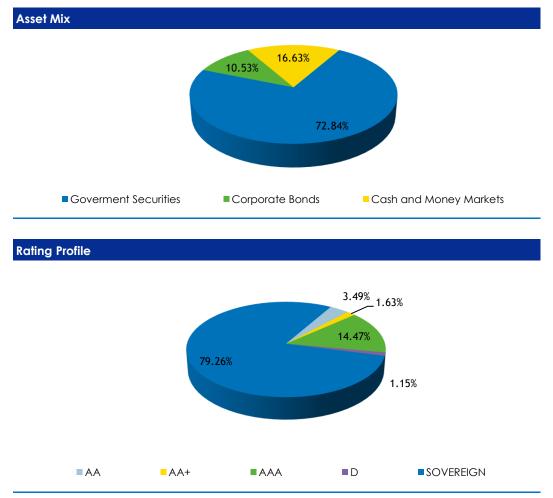
Targeted Asset Allocation (%)				
Security Type	Min	Max		
Cash and Money Market Instruments	0.00%	40.00%		
Government and other Debt Securities	60.00%	100.00%		

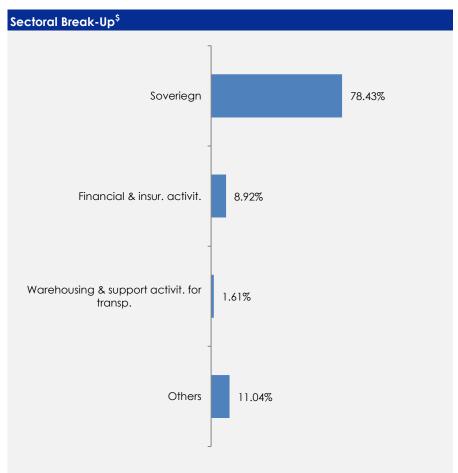
The actual asset allocation will remain within the 'minimum' and 'maximum' range based on market opportunities and future outlook of the markets.

Asset Class Wise AUM		
Asset Class	AUM (in Cr.)	
Equity	Nil	
Debt	6.59	
Total	6.59	

Modified Duration <sup>#</sup>	
Security Type	Duration
Fixed Income Investments	4.73

Security Name	Net Asset (%)
Goverment Securities	72.84%
07.54% GOI 2024	14.09%
07.80% Tamilnadu SDL 2032	9.92%
6.79% GOI 2027	9.01%
06.99% GOI 2051	6.44%
05.63% GOI 2026	5.39%
07.38% Madhya Pradesh SDL 2026	4.28%
7.17% GOI 2028	4.18%
06.54 GOI 2032	3.74%
05.22% GOI 2025	3.65%
07.84% Tamil Nadu SDL 2026	3.41%
Others	8.73%
Corporate Bonds	10.53%
Indiabulls Housing Finance Ltd.	3.08%
NABARD	2.85%
Adani Ports and Special Economic Zone Ltd.	1.61%
Indian Railway Finance Corporation Ltd.	1.48%
Reliance Capital Ltd.	1.14%
Piramal Capital & Housing Finance Ltd.	0.37%
Cash and Money Markets	16.63%
Portfolio Total	100.00%
Fund Annexure Details (Other Than Top 10 Securities)	





# Life Unit Linked Secure Fund ULIF00627/01/2004LIFESECURE12

ULIF00627/01/2004LIFESECURE122 July 2022



## **Fund Details**

**Investment Objective:** The investment objective of the fund is to provide progressive returns on your investment and carry capital guarantee as defined in the policy terms & conditions.

The risk profile for this fund is Low

NAV as on July 29,2022:	36.8443
Inception Date:	27-Jan-04
Fund Manager:	Jayesh Sundar, Nitin Garg

Fund v/s Benchn	nark Return	(%)				
	1 Month	6 Months	1 Year	2 Years*	3 Years*	Inception*
Portfolio return	2.47%	-0.45%	3.20%	7.48%	7.09%	7.83%
Benchmark**	2.15%	-0.05%	2.94%	5.96%	7.60%	7.58%

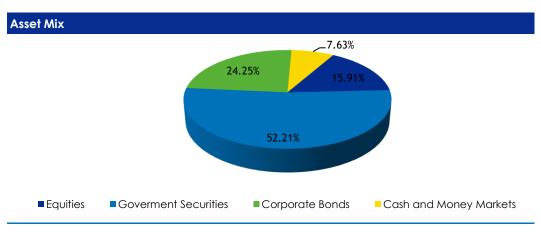
<sup>\*</sup> Compound Annual Growth Rate (CAGR)

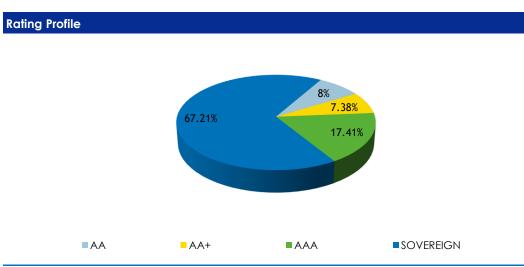
Targeted Asset Allocation (%)		
Security Type	Min	Max
Cash and Money Market Instrument	0.00%	40.00%
Equity	0.00%	20.00%
Government and other Debt Securities	60.00%	100.00%

The actual asset allocation will remain within the 'minimum' and 'maximum' range based on market opportunities and future outlook of the markets.

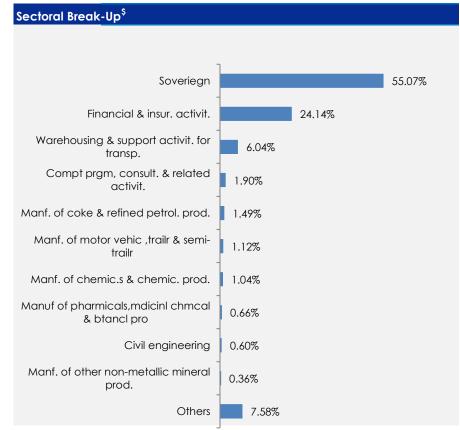
Asset Class Wise AUM		
Asset Class	AUM (in Cr.)	
Equity	17.86	
Debt	94.43	
Total	112.29	

Modified Duration <sup>#</sup>	
Security Type	Duration
Fixed Income Investments	4.90





Security Name	Net Asset (%)
Equities	15.91%
ICICI Bank Ltd.	1.43%
Reliance Industries Ltd.	1.39%
HDFC Bank Ltd.	1.33%
Infosys Ltd.	1.27%
State Bank of India	0.72%
Axis Bank Ltd.	0.67%
Larsen & Toubro Ltd.	0.60%
Housing Development Finance Corporation Ltd.	0.51%
Maruti Suzuki India Ltd.	0.41%
Sun Pharmaceuticals Industries Ltd.	0.38%
Others	7.20%
Government Securities	52.21%
07.54% GOI 2024	11.88%
6.79% GOI 2027	7.80%
06.99% GOI 2051	5.45%
05.63% GOI 2026	4.66%
7.17% GOI 2028	3.88%
05.22% GOI 2025	3.30%
05.15% GOI 2025	3.21%
06.54 GOI 2032	3.21%
07.96% Maharashtra SDL 2026	1.96%
07.62% Madhya Pradesh SDL 2026	1.95%
Others	4.91%
Corporate Bonds	24.25%
Adani Ports and Special Economic Zone Ltd.	6.04%
Indiabulls Housing Finance Ltd.	5.97%
NABARD	3.39%
Indian Railway Finance Corporation Ltd.	2.81%
Indian Railway Finance Corporation Ltd.	1.65%
NABARD	1.16%
NABARD	1.09%
Indian Railway Finance Corporation Ltd.	0.80%
NABARD	0.75%
Piramal Capital & Housing Finance Ltd.	0.59%
Others	0.00%
Cash and Money Markets	7.63%
Portfolio Total	100.00%
Fund Annexure Details (Other Than Top 10 Securities)	



# Protector Fund

ULIF00911/07/2006LIFPROTECT122
July 2022



#### **Fund Details**

**Investment Objective:** Progressive return on your investment by investing majority portion in debt securities, with a minimum exposure to equities.

The risk profile for this fund is Low

NAV as on July 29,2022:	31.1582
Inception Date:	11-Jul-06
Fund Manager:	Jayesh Sundar, Nitin Garg

Fund v/s Benchn	nark Return	(%)				
	1 Month	6 Months	1 Year	2 Years*	3 Years*	Inception*
Portfolio return	2.43%	-0.34%	3.64%	7.63%	6.45%	7.33%
Benchmark**	2.15%	-0.05%	2.94%	5.96%	7.60%	8.08%

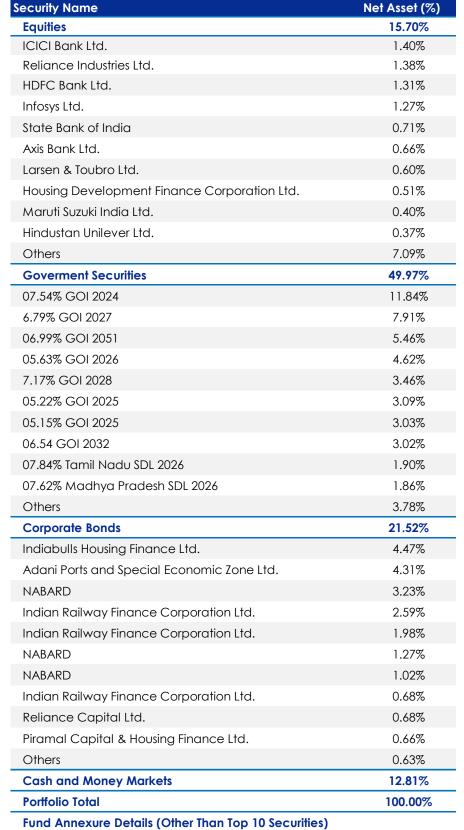
<sup>\*</sup> Compound Annual Growth Rate (CAGR)

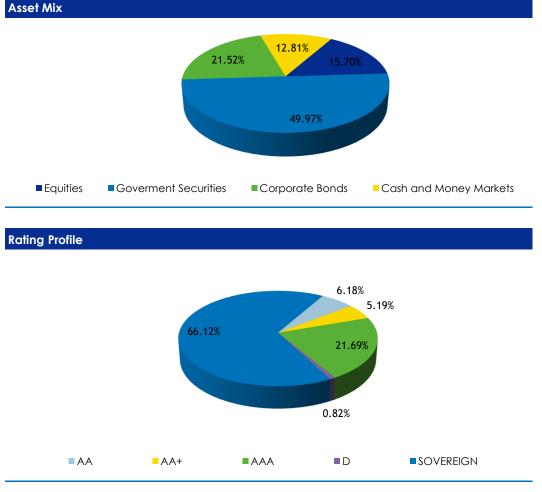
Targeted Asset Allocation (%)		
Security Type	Min	Max
Cash and Money Market Instruments	0.00%	40.00%
Equity	0.00%	20.00%
Government and other Debt Securities	60.00%	100.00%

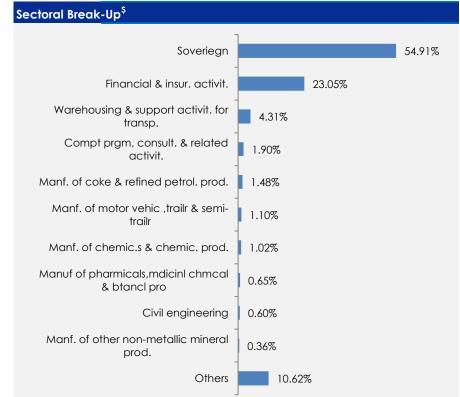
The actual asset allocation will remain within the 'minimum' and 'maximum' range based on market opportunities and future outlook of the markets.

Asset Class Wise AUM	
Asset Class	AUM (in Cr.)
Equity	4.63
Debt	24.87
Total	29.51

Modified Duration <sup>#</sup>	
Security Type	Duration
Fixed Income Investments	4.69









## **Fund Details**

**Investment Objective:** The fund is designed to provide long-term cumulative capital growth while controlling risk, by availing opportunities in debt and equity markets.

The risk profile for this fund is Medium

NAV as on July 29,2022:	89.9969
Inception Date:	06-Jun-02
Fund Manager:	Jayesh Sundar, Nitin Garg

Fund v/s Benchn	nark Return	(%)				
	1 Month	6 Months	1 Year	2 Years*	3 Years*	Inception*
Portfolio return	4.23%	-0.84%	4.54%	11.31%	8.51%	11.94%
Benchmark**	3.67%	-0.15%	4.51%	10.28%	9.79%	10.37%

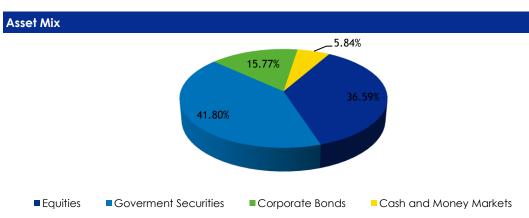
<sup>\*</sup> Compound Annual Growth Rate (CAGR)

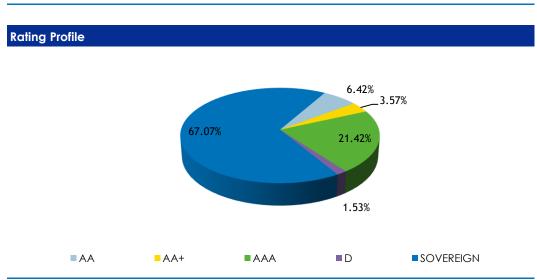
Targeted Asset Allocation (%)		
Security Type	Min	Max
Cash and Money Market Instruments	0.00%	40.00%
Equity	0.00%	45.00%
Government and other Debt Securities	50.00%	90.00%

The actual asset allocation will remain within the 'minimum' and 'maximum' range based on market opportunities and future outlook of the markets.

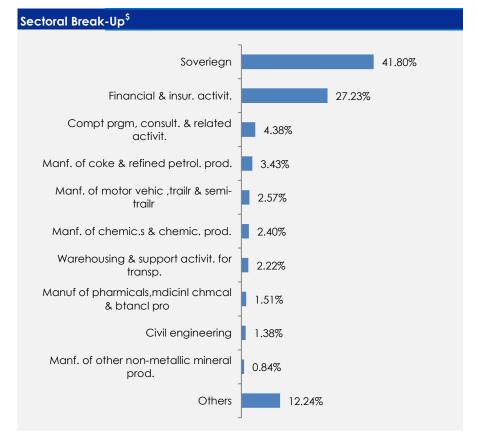
Asset Class Wise AUM	
Asset Class	AUM (in Cr.)
Equity	95.98
Debt	166.35
Total	262.34

Modified Duration <sup>#</sup>	
Security Type	Duration
Fixed Income Investments	4.76





ecurity Name	Net Asset (%)
Equities	36.59%
ICICI Bank Ltd.	3.33%
Reliance Industries Ltd.	3.21%
HDFC Bank Ltd.	3.10%
Infosys Ltd.	2.93%
State Bank of India	1.62%
Axis Bank Ltd.	1.52%
Larsen & Toubro Ltd.	1.38%
Housing Development Finance Corporation Ltd.	1.18%
Maruti Suzuki India Ltd.	0.94%
Hindustan Unilever Ltd.	0.86%
Others	16.52%
Goverment Securities	41.80%
07.54% GOI 2024	8.98%
6.79% GOI 2027	5.77%
06.99% GOI 2051	4.14%
05.63% GOI 2026	3.49%
7.17% GOI 2028	2.83%
04.56% GOI 2023	2.76%
05.22% GOI 2025	2.43%
06.54 GOI 2032	2.42%
05.15% GOI 2025	2.41%
07.96% Maharashtra SDL 2026	1.48%
Others	5.09%
Corporate Bonds	15.77%
Indiabulls Housing Finance Ltd.	3.87%
NABARD	2.50%
Adani Ports and Special Economic Zone Ltd.	2.22%
Indian Railway Finance Corporation Ltd.	2.11%
Indian Railway Finance Corporation Ltd.	1.23%
Reliance Capital Ltd.	0.95%
NABARD	0.84%
NABARD	0.82%
Indian Railway Finance Corporation Ltd.	0.57%
NABARD	0.53%
Others	0.13%
	5.84%
Cash and Money Markets	



# Life Unit Linked Growth Fund ULIF00527/01/2004LIFEGROWTH122



## **Fund Details**

July 2022

**Investment Objective:** The fund is designed to provide long-term cumulative capital growth while managing the risk of a relatively high exposure to equity markets. The policy holder gets the full benefit of a rise in the market.

The risk profile for this fund is High

NAV as on July 29,2022: 87.3318
Inception Date: 27-Jan-04
Fund Manager: Jayesh Sundar, Nitin Garg

Fund v/s Benchmark Return (%)						
	1 Month	6 Months	1 Year	2 Years*	3 Years*	Inception*
Portfolio return	8.05%	-1.02%	7.57%	21.41%	12.88%	12.94%
Benchmark**	6.77%	-0.60%	7.32%	19.03%	13.61%	11.79%

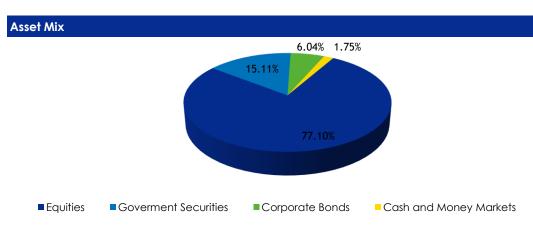
<sup>\*</sup> Compound Annual Growth Rate (CAGR)

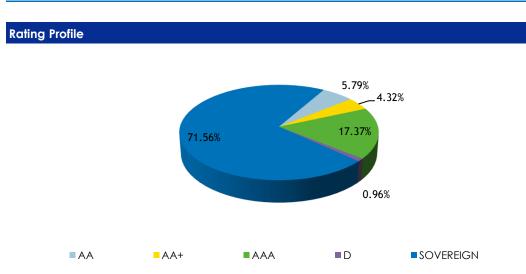
Targeted Asset Allocation (%)		
Security Type	Min	Max
Cash and Money Market Instruments	0.00%	40.00%
Equity	30.00%	85.00%
Government and other Debt Securities	0.00%	50.00%

The actual asset allocation will remain within the 'minimum' and 'maximum' range based on market opportunities and future outlook of the markets.

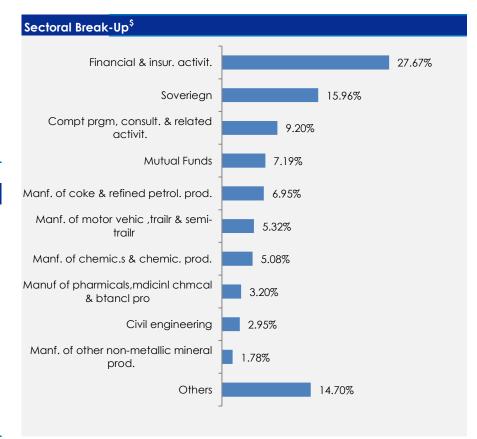
Asset Class Wise AUM	
Asset Class	AUM (in Cr.)
Equity	627.65
Debt	186.64
Total	814.29

Modified Duration <sup>#</sup>	
Security Type	Duration
Fixed Income Investments	5.07





ecurity Name	Net Asset (%)
Equities	77.10%
Reliance Industries Ltd.	6.48%
Infosys Ltd.	6.28%
ICICI Bank Ltd.	5.44%
HDFC Bank Ltd.	4.69%
Kotak Mahindra Mutual Fund	4.38%
Larsen & Toubro Ltd.	2.95%
Nippon India Mutual Fund	2.81%
State Bank of India	2.51%
Housing Development Finance Corporation Ltd.	2.49%
Axis Bank Ltd.	2.41%
Others	36.66%
Goverment Securities	15.11%
07.54% GOI 2024	3.43%
6.79% GOI 2027	2.20%
06.99% GOI 2051	1.58%
05.63% GOI 2026	1.32%
7.17% GOI 2028	1.05%
05.15% GOI 2025	0.91%
05.22% GOI 2025	0.91%
06.54 GOI 2032	0.90%
07.38% Madhya Pradesh SDL 2026	0.82%
07.96% Maharashtra SDL 2026	0.57%
Others	1.42%
Corporate Bonds	6.04%
Indiabulls Housing Finance Ltd.	1.25%
Adani Ports and Special Economic Zone Ltd.	0.96%
NABARD	0.94%
Indian Railway Finance Corporation Ltd.	0.68%
Indian Railway Finance Corporation Ltd.	0.49%
Indian Railway Finance Corporation Ltd.	0.44%
NABARD	0.31%
NABARD	0.29%
Indian Railway Finance Corporation Ltd.	0.22%
,	0.21%
Others	0.25%
Cash and Money Markets	1.75%
•	100.00%



# Life Unit Linked Enhancer Fund ULIF01230/01/2008LIENHANCER122



## **Fund Details**

**Investment Objective:** The fund is designed to provide long-term cumulative capital growth while managing the risk of exposure to equity markets. The policy holder gets the full benefit of a rise in the market.

The risk profile for this fund is High

July 2022

NAV as on July 29,2022:	39.4849
Inception Date:	30-Jan-08
Fund Manager:	Jayesh Sundar

Fund v/s Benchmark Return (%)						
	1 Month	6 Months	1 Year	2 Years*	3 Years*	Inception*
Portfolio return	10.06%	-1.25%	8.96%	27.68%	15.41%	9.97%
Benchmark**	8.73%	-1.05%	8.85%	24.55%	15.58%	8.63%

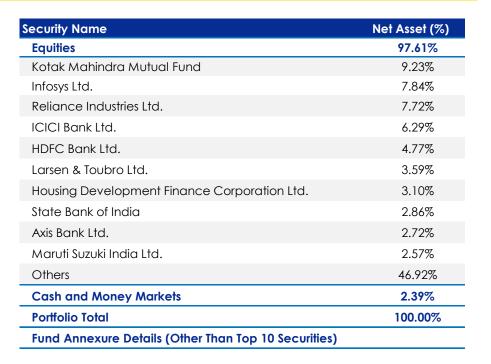
<sup>\*</sup> Compound Annual Growth Rate (CAGR)

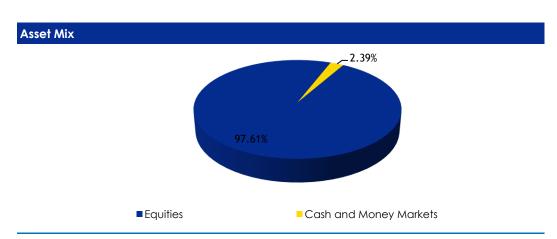
Targeted Asset Allocation (%)				
Security Type	Min	Max		
Debt and Money Market Instruments	0.00%	40.00%		
Equity	60.00%	100.00%		

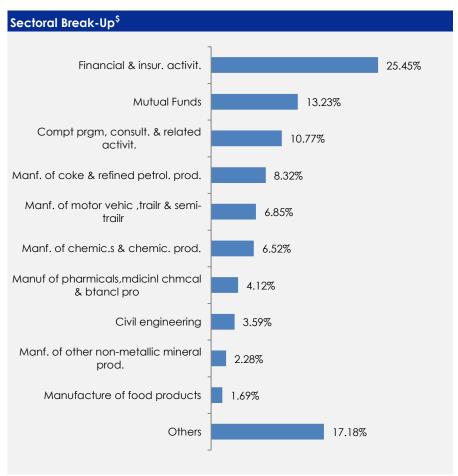
The actual asset allocation will remain within the 'minimum' and 'maximum' range based on market opportunities and future outlook of the markets.

Asset Class Wise AUM	
Asset Class	AUM (in Cr.)
Equity	58.16
Debt	1.42
Total	59.59

Modified Duration <sup>#</sup>	
Security Type	Duration
Fixed Income Investments	N.A.







# Life Unit Linked Index Fund ULIF01002/01/2008LIFEINDEXF122



## **Fund Details**

**Investment Objective:** The investment objective of this fund is to generate returns in line with the stock market index - NIFTY 50. Subject to exposure norms applicable under the IRDA of India (Investment) regulations.

The risk profile for this fund is High

July 2022

NAV as on July 29,2022:	29.5210
Inception Date:	02-Jan-08
Fund Manager:	Jayesh Sundar

Fund v/s Benchmark Return (%)						
	1 Month	6 Months	1 Year	2 Years*	3 Years*	Inception*
Portfolio return	9.79%	-0.11%	10.45%	27.50%	16.25%	7.72%
Benchmark**	8.73%	-1.05%	8.85%	24.55%	15.58%	7.26%

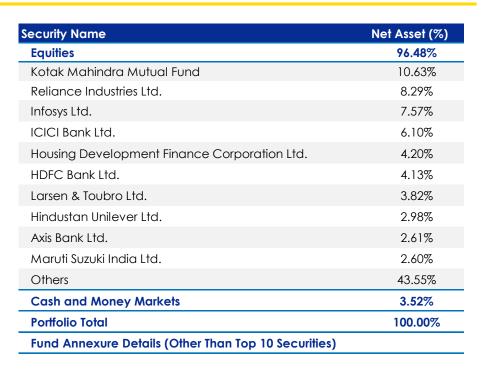
<sup>\*</sup> Compound Annual Growth Rate (CAGR)

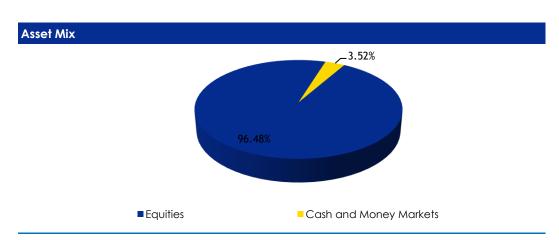
Targeted Asset Allocation (%)		
Security Type	Min	Max
Debt Securities Incl. Money Market Instruments	0.00%	20.00%
Equity	80.00%	100.00%

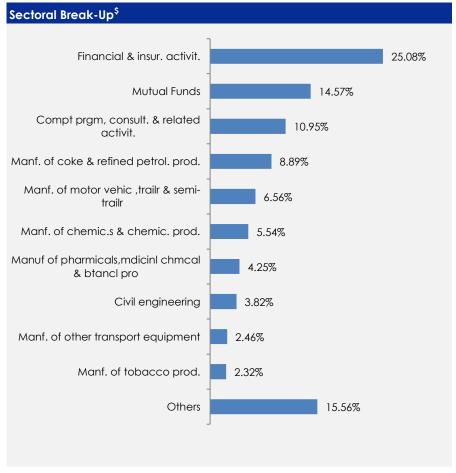
The actual asset allocation will remain within the 'minimum' and 'maximum' range based on market opportunities and future outlook of the markets.

Asset Class Wise AUM	
Asset Class	AUM (in Cr.)
Equity	57.85
Debt	2.12
Total	59.98

Modified Duration <sup>#</sup>	
Security Type	Duration
Fixed Income Investments	N.A.







# PSU Fund ULIF02208/01/2010LIFEPSUFND122



## **Fund Details**

**Investment Objective:** To generate steady returns through investment in PSU and related equities.

The risk profile for this fund is High

July 2022

NAV as on July 29,2022:	17.9676
Inception Date:	08-Jan-10
Fund Manager:	Gurpreet Arora

Fund v/s Benchm	nark Return	(%)				
	1 Month	6 Months	1 Year	2 Years*	3 Years*	Inception*
Portfolio return	8.70%	-3.81%	8.16%	37.14%	13.10%	4.78%
Benchmark**	8.04%	-4.02%	11.82%	32.77%	7.51%	-0.92%

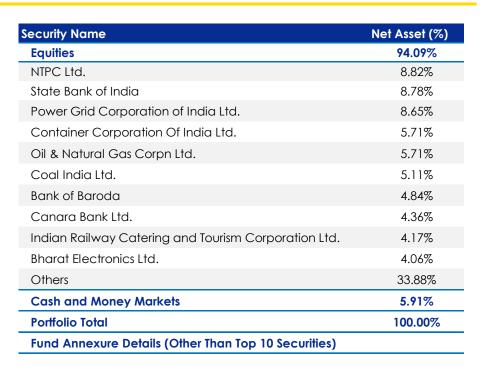
<sup>\*</sup> Compound Annual Growth Rate (CAGR)

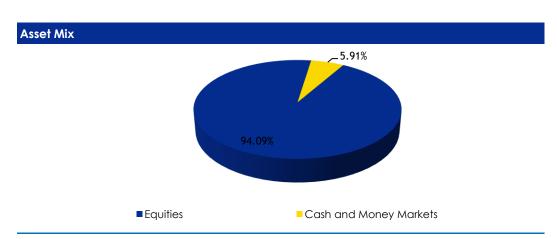
Targeted Asset Allocation (%)		
Security Type	Min	Max
Money Market & Other Cash Instruments	0.00%	40.00%
Equity	60.00%	100.00%
Debt	0.00%	40.00%

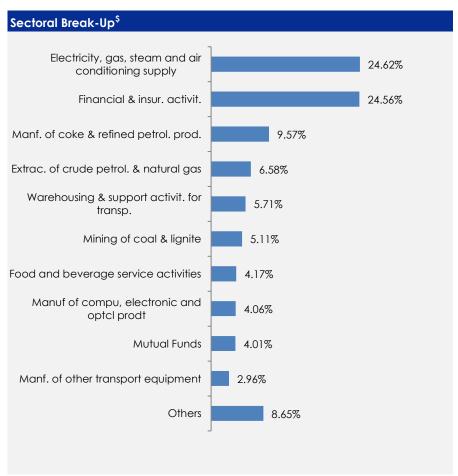
The actual asset allocation will remain within the 'minimum' and 'maximum' range based on market opportunities and future outlook of the markets.

Asset Class Wise AUM	
Asset Class	AUM (in Cr.)
Equity	60.65
Debt	3.82
Total	64.47

Modified Duration <sup>#</sup>	
Security Type	Duration
Fixed Income Investments	N.A.







# Infrastructure Fund

ULIF01908/01/2010LIFEINFRAF122
July 2022



## **Fund Details**

**Investment Objective:** To generate steady returns through investment in infrastructure and related equities

The risk profile for this fund is High

NAV as on July 29,2022:	20.3469
Inception Date:	08-Jan-10
Fund Manager:	Gurpreet Arora

Fund v/s Benchm	nark Return	(%)				
	1 Month	6 Months	1 Year	2 Years*	3 Years*	Inception*
Portfolio return	9.26%	-5.29%	7.26%	38.49%	23.01%	5.82%
Benchmark**	5.86%	-3.29%	10.34%	24.61%	16.60%	2.31%

<sup>\*</sup> Compound Annual Growth Rate (CAGR)

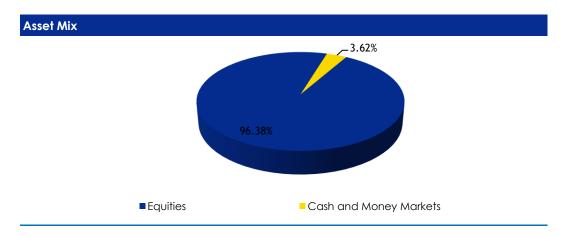
Targeted Asset Allocation (%)		
Security Type	Min	Max
Money Market & Other Cash Instruments	0.00%	40.00%
Equity	60.00%	100.00%
Debt	0.00%	40.00%

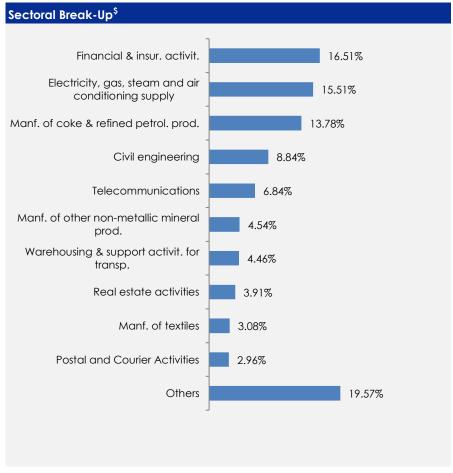
The actual asset allocation will remain within the 'minimum' and 'maximum' range based on market opportunities and future outlook of the markets.

Asset Class Wise AUM	
Asset Class	AUM (in Cr.)
Equity	29.27
Debt	1.11
Total	30.38

Modified Duration <sup>#</sup>	
Security Type	Duration
Fixed Income Investments	N.A.

Security Name	Net Asset (%)
Equities	96.38%
Reliance Industries Ltd.	8.97%
Larsen & Toubro Ltd.	8.84%
Bharti Airtel Ltd.	6.84%
NTPC Ltd.	4.66%
Power Grid Corporation of India Ltd.	4.52%
Ultratech Cement Ltd.	3.76%
Axis Bank Ltd.	3.41%
SBI Life Insurance Company Ltd.	3.16%
Grasim Industries Ltd.	3.08%
ICICI Bank Ltd.	3.03%
Others	46.11%
Cash and Money Markets	3.62%
Portfolio Total	100.00%
Fund Annexure Details (Other Than Top 10 Securities)	





# Dynamic P/E Fund

ULIF03201/08/2011LIFDYNAMIC122 July 2022



#### **Fund Details**

**Investment Objective:** To provide long term capital appreciation through dynamic asset allocation between Debt and Equity. The allocation to Equity and Equity Related Securities is determined with reference to the Forward Price Earning (P/E) multiple of the Nifty 50 index and the remainder is invested in Debt and Money Market instruments. The risk profile for this fund is High

NAV as on July 29,2022:

Inception Date:

O1-Aug-11

Fund Manager:

Jayesh Sundar, Nitin Garg

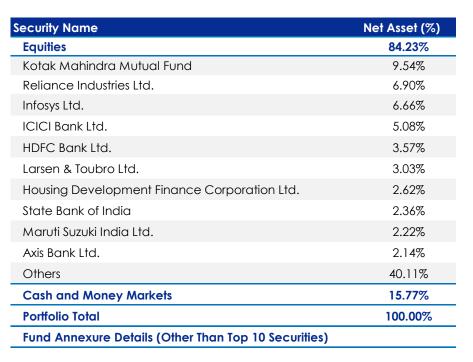
Fund v/s Benchm	nark Return	(%)				
	1 Month	6 Months	1 Year	2 Years*	3 Years*	Inception*
Portfolio return	8.62%	-0.15%	8.34%	23.48%	14.51%	11.02%
Benchmark**	7.45%	-0.11%	8.47%	20.08%	15.27%	10.77%

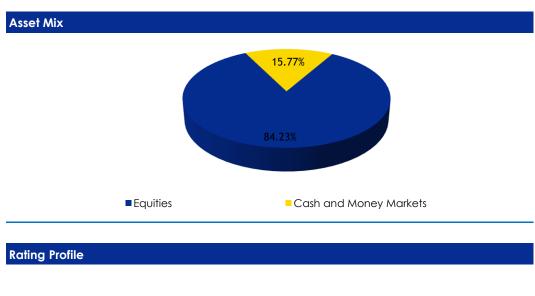
<sup>\*</sup> Compound Annual Growth Rate (CAGR)

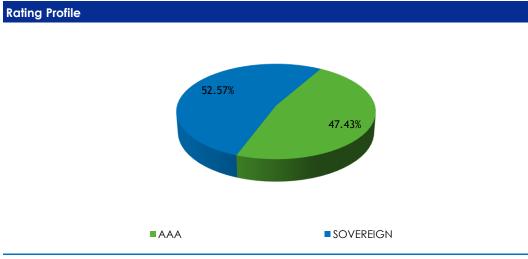
Targeted Asset Allocation (%)		
Security Type	Min	Max
Debt and Money Market Instruments	0.00%	100.00%
Equity	0.00%	100.00%

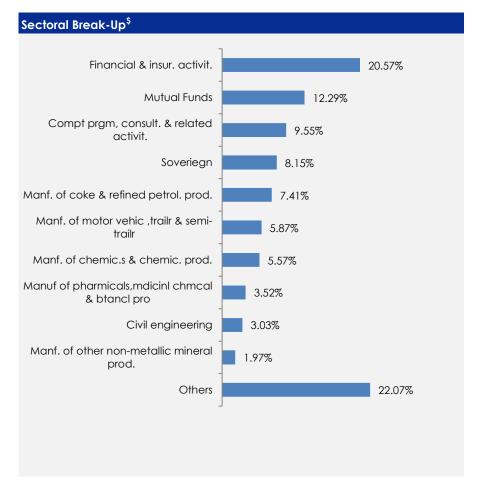
Asset Class Wise AUM	
Asset Class	AUM (in Cr.)
Equity	67.06
Debt	12.56
Total	79.62

Modified Duration#	
Security Type	Duration
Fixed Income Investments	0.02









# Life Unit Linked Bond Fund-II ULIF01608/01/2010LIFDEBT-II122 July 2022



## **Fund Details**

**Investment Objective:** To generate a steady income through investment in high quality fixed income securities

The risk profile for this fund is Low

NAV as on July 29,2022:	22.8650
Inception Date:	08-Jan-10
Fund Manager:	Nitin Garg

Fund v/s Benchn	nark Return	(%)				
	1 Month	6 Months	1 Year	2 Years*	3 Years*	Inception*
Portfolio return	1.03%	-0.39%	1.95%	2.33%	3.92%	6.81%
Benchmark**	1.02%	-0.02%	1.71%	2.75%	5.84%	7.74%

<sup>\*</sup> Compound Annual Growth Rate (CAGR)

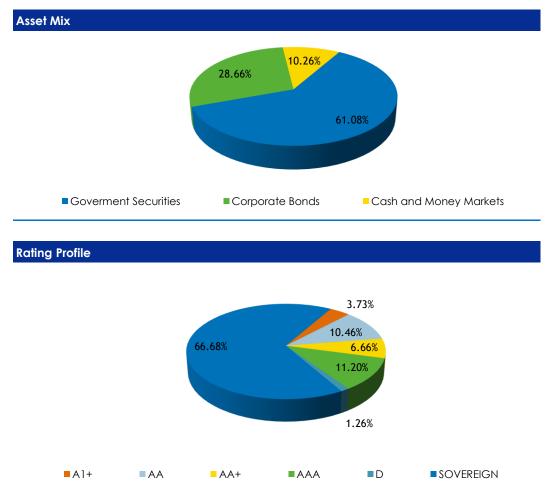
Targeted Asset Allocation (%)		
Security Type	Min	Max
Debt	60.00%	100.00%
Money Market & other cash instruments	0.00%	40.00%

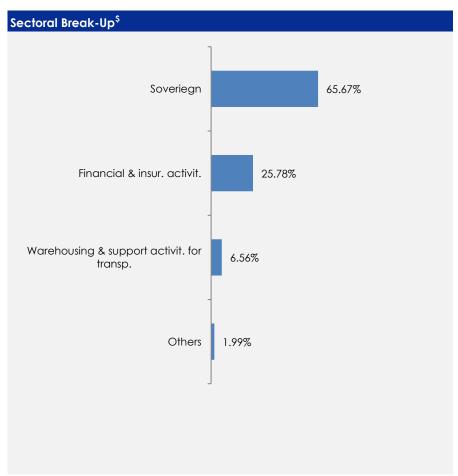
The actual asset allocation will remain within the 'minimum' and 'maximum' range based on market opportunities and future outlook of the markets.

Asset Class Wise AUM	
Asset Class	AUM (in Cr.)
Equity	Nil
Debt	80.79
Total	80.79

Modified Duration <sup>#</sup>	
Security Type	Duration
Fixed Income Investments	4.87

Security Name	Net Asset (%)
Government Securities	61.08%
07.54% GOI 2024	14.47%
6.79% GOI 2027	9.55%
06.99% GOI 2051	6.69%
05.63% GOI 2026	5.65%
7.17% GOI 2028	4.32%
05.15% GOI 2025	3.92%
05.22% GOI 2025	3.89%
06.54 GOI 2032	3.89%
07.96% Maharashtra SDL 2026	2.51%
07.37% Tamil Nadu SDL 2026	2.46%
Others	3.73%
Corporate Bonds	28.66%
Indiabulls Housing Finance Ltd.	8.80%
Adani Ports and Special Economic Zone Ltd.	6.56%
NABARD	4.32%
Piramal Capital & Housing Finance Ltd.	1.51%
NABARD	1.49%
NABARD	1.39%
Reliance Capital Ltd.	1.24%
Indian Railway Finance Corporation Ltd.	0.99%
Indian Railway Finance Corporation Ltd.	0.95%
NABARD	0.93%
Others	0.48%
Cash and Money Markets	10.26%
Portfolio Total	100.00%
Fund Annexure Details (Other Than Top 10 Securities	5)





# Protector Fund-II

ULIF02108/01/2010LIPROTE-II122 July 2022



#### **Fund Details**

**Investment Objective:** To generate steady returns with a minimum exposure to equities

The risk profile for this fund is Low

NAV as on July 29,2022:	23.9262
Inception Date:	08-Jan-10
Fund Manager:	Jayesh Sundar, Nitin Garg

Fund v/s Benchmark Return (%)						
	1 Month	6 Months	1 Year	2 Years*	3 Years*	Inception*
Portfolio return	2.44%	-0.30%	3.44%	6.28%	6.19%	7.19%
Benchmark**	2.15%	-0.05%	2.94%	5.96%	7.60%	8.25%

<sup>\*</sup> Compound Annual Growth Rate (CAGR)

**Asset Mix** 

 $\blacksquare AA$ 

AA+

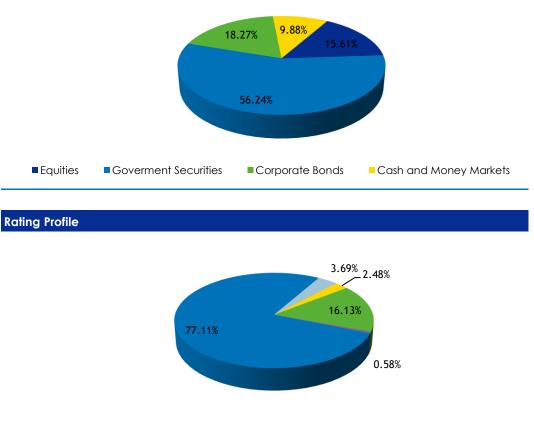
Targeted Asset Allocation (%)		
Security Type	Min	Max
Money Market & other cash instruments	0.00%	40.00%
Equity	0.00%	20.00%
Debt	25.00%	100.00%

The actual asset allocation will remain within the 'minimum' and 'maximum' range based on market opportunities and future outlook of the markets.

Asset Class Wise AUM	
Asset Class	AUM (in Cr.)
Equity	12.53
Debt	67.80
Total	80.34

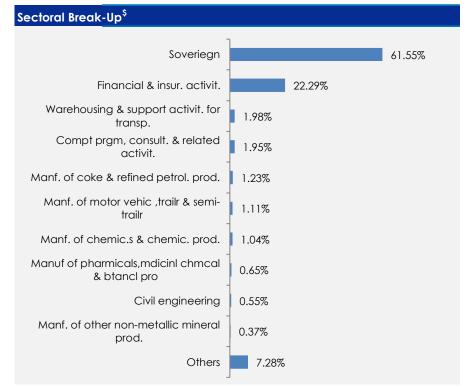
Modified Duration <sup>#</sup>	
Security Type	Duration
Fixed Income Investments	4.90





AAA

D



Sector Classification is as per National Industrial Classification (All Economic Activities) -2008 NIC

■ SOVEREIGN

# Balanced Fund-II

ULIF01508/01/2010LIBALAN-II122 July 2022



#### **Fund Details**

Investment Objective: To generate a balance of capital growth and steady returns

The risk profile for this fund is Medium

NAV as on July 29,2022:	27.4421
Inception Date:	08-Jan-10
Fund Manager:	Jayesh Sundar, Nitin Garg

Fund v/s Benchmark Return (%)						
	1 Month	6 Months	1 Year	2 Years*	3 Years*	Inception*
Portfolio return	4.64%	-0.24%	5.28%	12.39%	9.35%	8.37%
Benchmark**	4.06%	-0.19%	4.88%	11.36%	10.31%	9.06%

<sup>\*</sup> Compound Annual Growth Rate (CAGR)

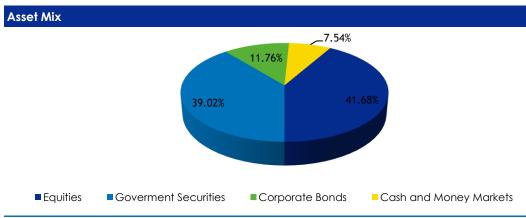
Targeted Asset Allocation (%)		
Security Type	Min	Max
Money Market & Other Cash Instruments	0.00%	40.00%
Equity	0.00%	45.00%
Debt	25.00%	100.00%

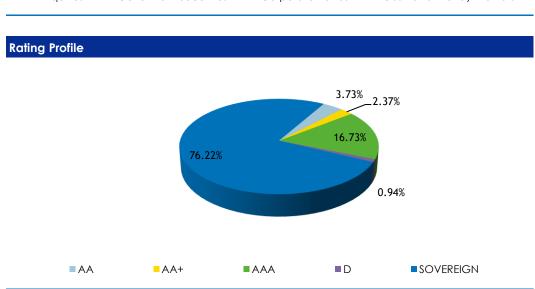
The actual asset allocation will remain within the 'minimum' and 'maximum' range based on market opportunities and future outlook of the markets.

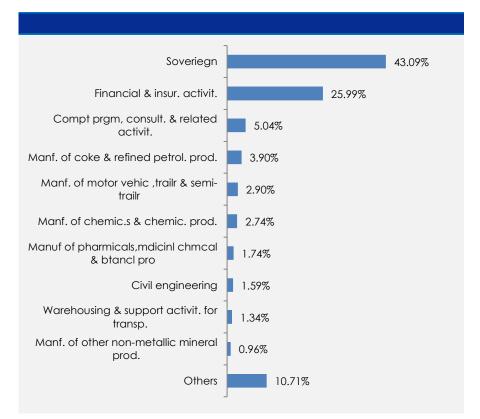
Asset Class Wise AUM	
Asset Class	AUM (in Cr.)
Equity	62.55
Debt	87.54
Total	150.09

Modified Duration <sup>#</sup>	
Security Type	Duration
Fixed Income Investments	4.77











## **Fund Details**

**Investment Objective:** To generate long term capital appreciation with high equity exposure.

The risk profile for this fund is High

NAV as on July 29,2022:	31.1598
Inception Date:	08-Jan-10
Fund Manager:	Jayesh Sundar, Nitin Garg

Fund v/s Benchmark Return (%)						
	1 Month	6 Months	1 Year	2 Years*	3 Years*	Inception*
Portfolio return	7.81%	-0.78%	7.93%	21.75%	13.21%	9.47%
Benchmark**	6.77%	-0.60%	7.32%	19.03%	13.61%	9.66%

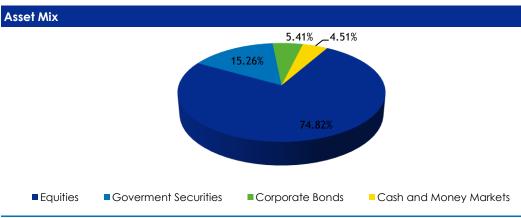
<sup>\*</sup> Compound Annual Growth Rate (CAGR)

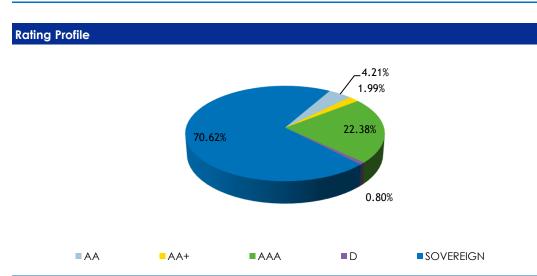
Targeted Asset Allocation (%)		
Security Type	Min	Max
Money Market & other cash instruments	0.00%	40.00%
Equity	30.00%	85.00%
Debt	0.00%	50.00%

The actual asset allocation will remain within the 'minimum' and 'maximum' range based on market opportunities and future outlook of the markets.

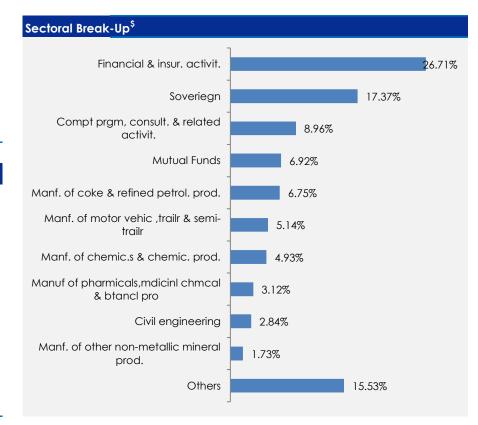
Asset Class Wise AUM	
Asset Class	AUM (in Cr.)
Equity	113.53
Debt	38.27
Total	151.81

Modified Duration <sup>#</sup>	
Security Type	Duration
Fixed Income Investments	4.59





Security Name	Net Asset (%)
Equities	74.82%
Reliance Industries Ltd.	6.30%
Infosys Ltd.	6.08%
ICICI Bank Ltd.	5.23%
HDFC Bank Ltd.	4.54%
Kotak Mahindra Mutual Fund	4.21%
Larsen & Toubro Ltd.	2.84%
Nippon India Mutual Fund	2.71%
State Bank of India	2.45%
Housing Development Finance Corporation Ltd.	2.42%
Axis Bank Ltd.	2.35%
Others	35.69%
Goverment Securities	15.26%
07.54% GOI 2024	3.44%
6.79% GOI 2027	2.19%
06.99% GOI 2051	1.61%
05.63% GOI 2026	1.40%
7.17% GOI 2028	1.05%
07.38% Madhya Pradesh SDL 2026	0.99%
05.22% GOI 2025	0.90%
05.15% GOI 2025	0.89%
06.54 GOI 2032	0.87%
07.96% Maharashtra SDL 2026	0.54%
Others	1.38%
Corporate Bonds	5.41%
Indiabulls Housing Finance Ltd.	1.00%
NABARD	0.91%
Indian Railway Finance Corporation Ltd.	0.75%
Indian Railway Finance Corporation Ltd.	0.51%
Indian Railway Finance Corporation Ltd.	0.50%
Adani Ports and Special Economic Zone Ltd.	0.49%
NABARD	0.33%
NABARD	0.31%
Reliance Capital Ltd.	0.20%
Indian Railway Finance Corporation Ltd.	0.20%
Others	0.21%
Cash and Money Markets	4.51%
Portfolio Total	100.00%
Fund Annexure Details (Other Than Top 10 Securities)	



# Enhancer Fund-II

ULIF01708/01/2010LIFENHN-II122
July 2022



## **Fund Details**

**Investment Objective:** To provide aggressive, long term capital growth with high equity exposure.

The risk profile for this fund is High

NAV as on July 29,2022:	38.6291
Inception Date:	08-Jan-10
Fund Manager:	Jayesh Sundar

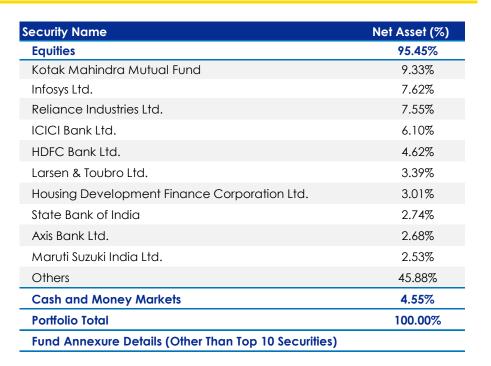
Fund v/s Benchmark Return (%)						
	1 Month	6 Months	1 Year	2 Years*	3 Years*	Inception*
Portfolio return	9.99%	-0.88%	9.51%	27.99%	16.09%	11.36%
Benchmark**	8.73%	-1.05%	8.85%	24.55%	15.58%	9.89%

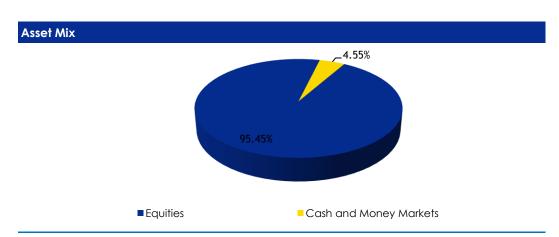
<sup>\*</sup> Compound Annual Growth Rate (CAGR)

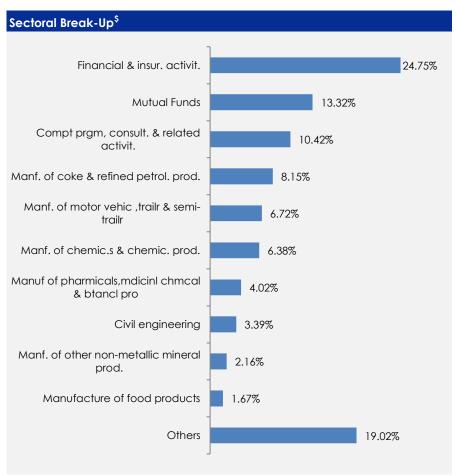
Targeted Asset Allocation (%)		
Security Type	Min	Max
Money Market & Other Cash Instruments	0.00%	40.00%
Equity	60.00%	100.00%
Debt	0.00%	40.00%

Asset Class Wise AUM	
Asset Class	AUM (in Cr.)
Equity	616.42
Debt	29.61
Total	646.02

Modified Duration <sup>#</sup>	
Security Type	Duration
Fixed Income Investments	N.A.







# Life Unit Linked Index Fund-II ULIF02008/01/2010LIFINDX-II122 July 2022



## **Fund Details**

**Investment Objective:** To generate returns in line with the stock market index - NIFTY 50. The risk profile for this fund is High

NAV as on July 29,2022:	31.7320
Inception Date:	08-Jan-10
Fund Manager:	Jayesh Sundar

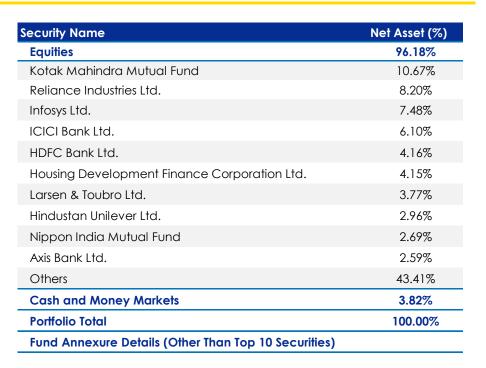
Fund v/s Benchmark Return (%)						
	1 Month	6 Months	1 Year	2 Years*	3 Years*	Inception*
Portfolio return	9.74%	-0.53%	9.63%	27.01%	15.68%	9.63%
Benchmark**	8.73%	-1.05%	8.85%	24.55%	15.58%	9.89%

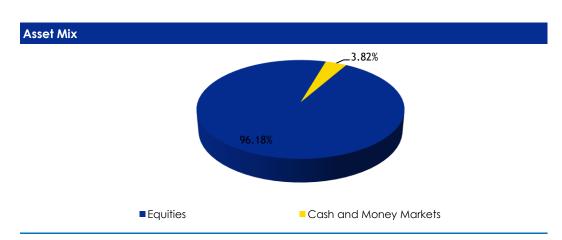
<sup>\*</sup> Compound Annual Growth Rate (CAGR)

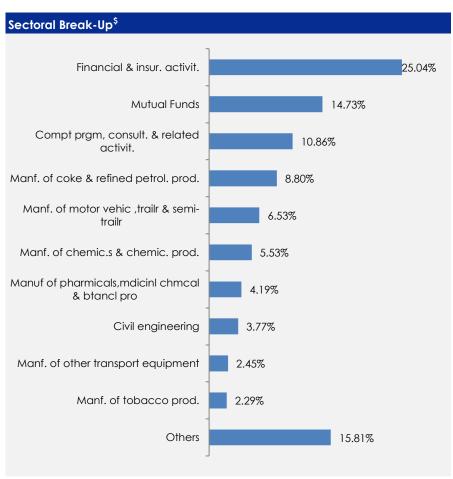
Targeted Asset Allocation (%)		
Security Type	Min	Max
Debt and Money Market Instruments	0.00%	20.00%
Equity	80.00%	100.00%

Asset Class Wise AUM		
Asset Class	AUM (in Cr.)	
Equity	69.88	
Debt	2.77	
Total	72.66	

Modified Duration <sup>#</sup>	
Security Type	Duration
Fixed Income Investments	N.A.







# Life Unit Linked Discontinued Policy Fund

ULIF03127/01/2011LIDISCPLCY122
July 2022



# **Fund Details**

**Investment Objective:** The investment objective of the Discontinued Policy Fund is to provide a minimum guaranteed return as prescribed by IRDAI from time to time.

The risk profile for this fund is Low

NAV as on July 29,2022:	20.2406
Inception Date:	27-Jan-11
Fund Manager:	Nitin Garg

Fund v/s Benchm	nark Return	(%)				
	1 Month	6 Months	1 Year	2 Years*	3 Years*	Inception*
Portfolio return	0.33%	1.69%	3.25%	3.21%	3.87%	6.32%

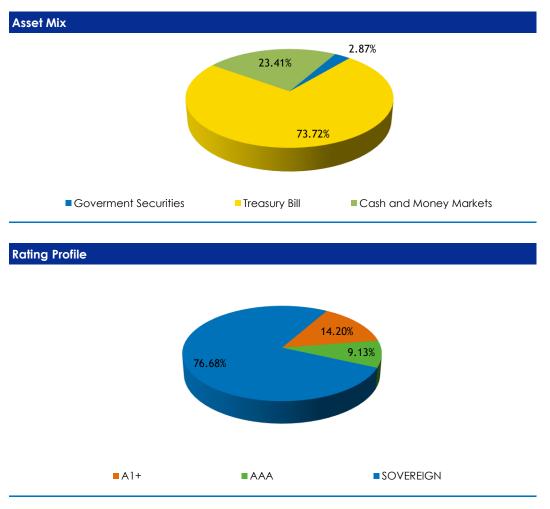
<sup>\*</sup> Compound Annual Growth Rate (CAGR)

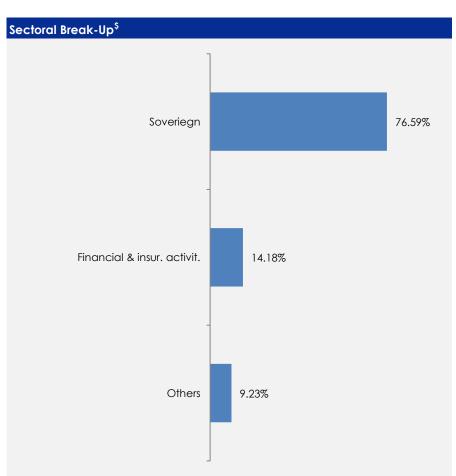
Targeted Asset Allocation (%)		
Security Type	Min	Max
Money Market	0.00%	40.00%
Government Securities	60.00%	100.00%

Asset Class Wise AUM	
Asset Class	AUM (in Cr.)
Equity	Nil
Debt	174.42
Total	174.42

Modified Duration <sup>#</sup>	
Security Type	Duration
Fixed Income Investments	0.19

Security Name	Net Asset (%)
Goverment Securities	2.87%
8.08% GOI 2022	2.87%
Treasury Bill	73.72%
182 Days Treasury Bill 2022	22.83%
182 Days Treasury Bill 2022	14.06%
CS 0% 2022	14.04%
CS 0% 2022	8.41%
364 Days Treasury Bill 2022	2.85%
182 Days Treasury Bill 2022	2.84%
182 Days Treasury Bill 2022	2.81%
364 Days Treasury Bill 2022	2.66%
182 Days Treasury Bill 2022	1.68%
364 Days Treasury Bill 2022	0.97%
182 Days Treasury Bill 2022	0.57%
Cash and Money Markets	23.41%
Portfolio Total	100.00%





# **Pension Secure Fund**

ULIF00803/03/2005PNSNSECURE122 July 2022



## **Fund Details**

**Investment Objective:** The investment objective of the fund is to provide progressive return on investment and carry capital guarantee as defined in the policy terms & conditions.

The risk profile for this fund is Low

NAV as on July 29,2022:	33.3768
Inception Date:	03-Mar-05
Fund Manager:	Jayesh Sundar, Nitin Garg

Fund v/s Benchn	nark Return	(%)				
	1 Month	6 Months	1 Year	2 Years*	3 Years*	Inception*
Portfolio return	2.51%	-0.40%	2.69%	5.77%	5.58%	7.73%
Benchmark**	2.15%	-0.05%	2.94%	5.96%	7.60%	7.99%

<sup>\*</sup> Compound Annual Growth Rate (CAGR)

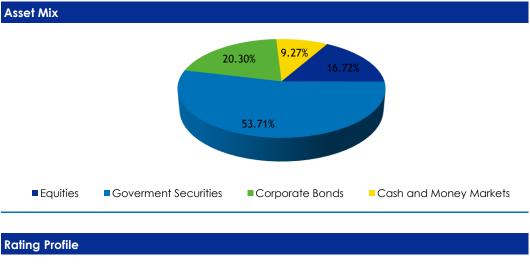
Targeted Asset Allocation (%)		
Security Type	Min	Max
Cash and Money Market Instruments	0.00%	40.00%
Equity	0.00%	20.00%
Government and other Debt Securities	60.00%	100.00%

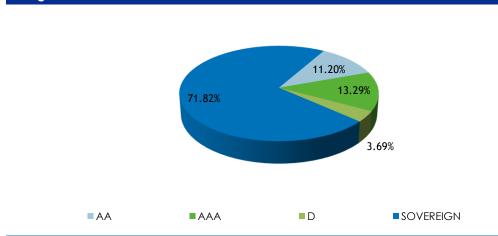
The actual asset allocation will remain within the 'minimum' and 'maximum' range based on market opportunities and future outlook of the markets.

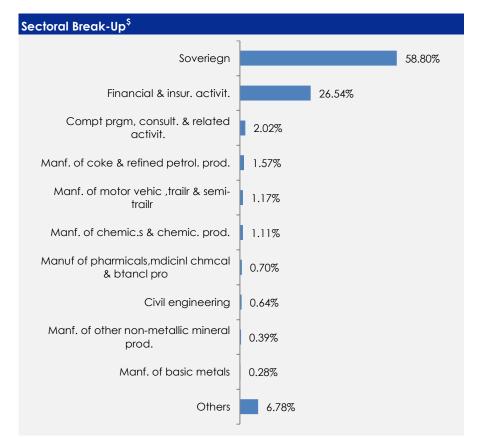
Asset Class Wise AUM		
Asset Class	AUM (in Cr.)	
Equity	2.08	
Debt	10.33	
Total	12.41	

Modified Duration <sup>#</sup>	
Security Type	Duration
Fixed Income Investments	4.72









# **Pension Protector Fund**

ULIF01408/02/2008PNSPROTECT122
July 2022



## **Fund Details**

**Investment Objective:** Progressive return on your investment by investing majority portion in debt securities, with a minimum exposure to equities

The risk profile for this fund is Low

NAV as on July 29,2022:	27.4870
Inception Date:	08-Feb-08
Fund Manager:	Jayesh Sundar, Nitin Garg

Fund v/s Benchmark Return (%)						
	1 Month	6 Months	1 Year	2 Years*	3 Years*	Inception*
Portfolio return	2.41%	-0.50%	3.38%	7.03%	6.25%	7.23%
Benchmark**	2.15%	-0.05%	2.94%	5.96%	7.60%	7.64%

<sup>\*</sup> Compound Annual Growth Rate (CAGR)

**Asset Mix** 

 $\blacksquare AA$ 

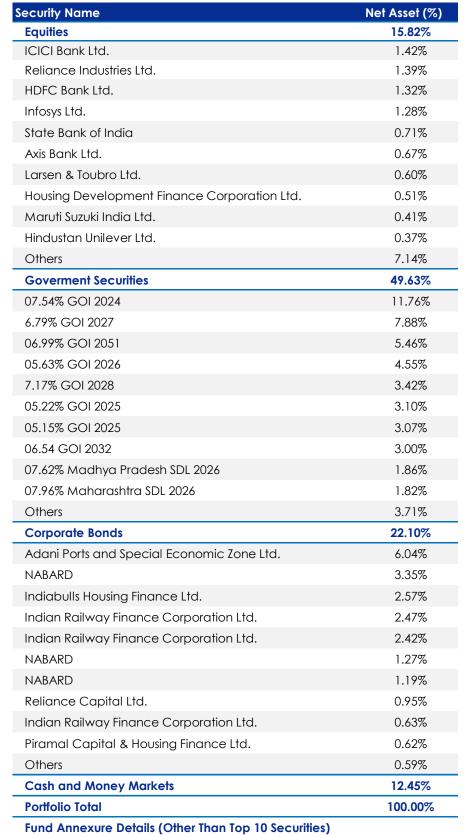
AA+

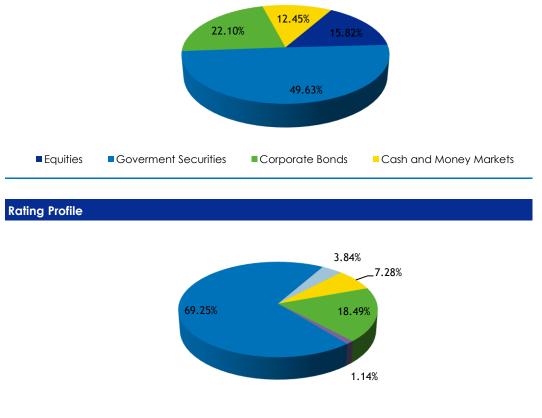
Targeted Asset Allocation (%)		
Security Type	Min	Max
Cash and Money Market Instruments	0.00%	40.00%
Equity	0.00%	20.00%
Government and other Debt Securities	60.00%	100.00%

The actual asset allocation will remain within the 'minimum' and 'maximum' range based on market opportunities and future outlook of the markets.

Asset Class Wise AUM	
Asset Class	AUM (in Cr.)
Equity	2.50
Debt	13.30
Total	15.81

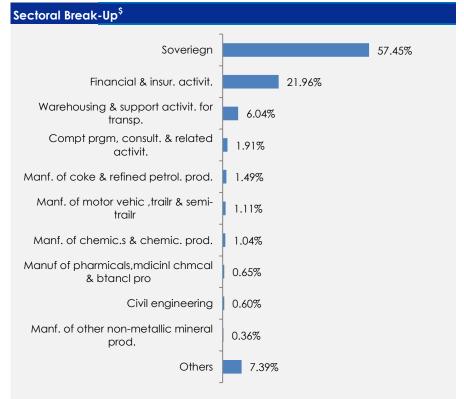
Modified Duration <sup>#</sup>	
Security Type	Duration
Fixed Income Investments	4.71





AAA

 $\blacksquare D$ 



Sector Classification is as per National Industrial Classification (All Economic Activities) -2008 NIC

■ SOVEREIGN

# **Pension Balanced Fund**

ULIF00311/02/2003PNSBALANCE122

July 2022



#### **Fund Details**

**Investment Objective:** The fund is designed to provide long-term cumulative capital growth while controlling overall risk, by availing opportunities in debt and equity markets. The risk profile for this fund is Medium

NAV as on July 29,2022:	69.6943
Inception Date:	11-Feb-03
Fund Manager:	Jayesh Sundar, Nitin Garg

Fund v/s Benchn	nark Return	(%)				
	1 Month	6 Months	1 Year	2 Years*	3 Years*	Inception*
Portfolio return	4.21%	-0.92%	4.36%	11.17%	8.45%	10.92%
Benchmark**	3.67%	-0.15%	4.51%	10.28%	9.79%	9.87%

<sup>\*</sup> Compound Annual Growth Rate (CAGR)

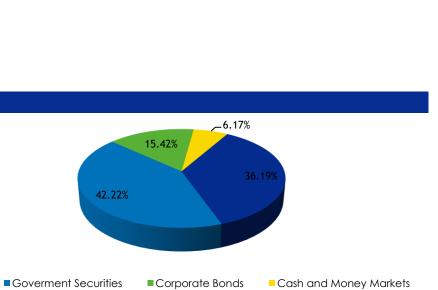
**Asset Mix** 

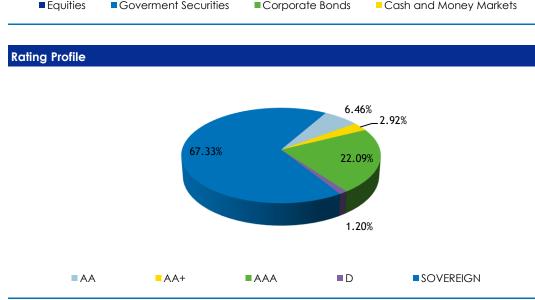
Targeted Asset Allocation (%)		
Security Type	Min	Max
Cash and Money Market Instruments	0.00%	40.00%
Equity	0.00%	45.00%
Government and other Debt Securities	50.00%	90.00%

The actual asset allocation will remain within the 'minimum' and 'maximum' range based on market opportunities and future outlook of the markets.

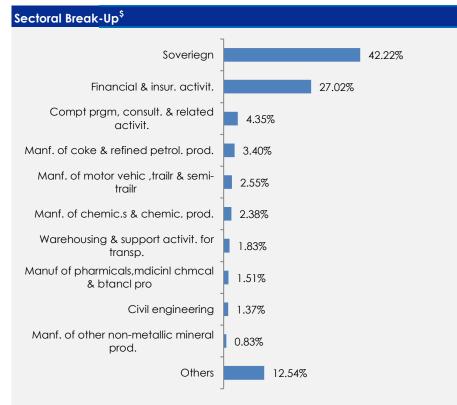
Asset Class Wise AUM	
Asset Class	AUM (in Cr.)
Equity	16.77
Debt	29.56
Total	46.32

Modified Duration <sup>#</sup>	
Security Type	Duration
Fixed Income Investments	4.74









# Pension Unit Linked Pension Growth Fund

ULIF00703/03/2005PNSNGROWTH122 July 2022



## **Fund Details**

**Investment Objective:** The fund is designed to provide long-term cumulative growth while managing the risk of relatively high exposure to equity markets.

The risk profile for this fund is High

NAV as on July 29,2022:	48.8829
Inception Date:	03-Mar-05
Fund Manager:	Jayesh Sundar, Nitin Garg

Fund v/s Benchmark Return (%)						
	1 Month	6 Months	1 Year	2 Years*	3 Years*	Inception*
Portfolio return	6.09%	-0.90%	5.92%	16.08%	10.78%	10.13%
Benchmark**	5.21%	-0.34%	5.97%	14.64%	11.80%	10.40%

<sup>\*</sup> Compound Annual Growth Rate (CAGR)

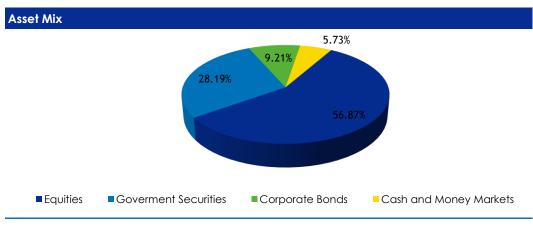
Targeted Asset Allocation (%)		
Security Type	Min	Max
Cash and Money Market Instruments	0.00%	40.00%
Equity	20.00%	60.00%
Government and other Debt Securities	20.00%	60.00%

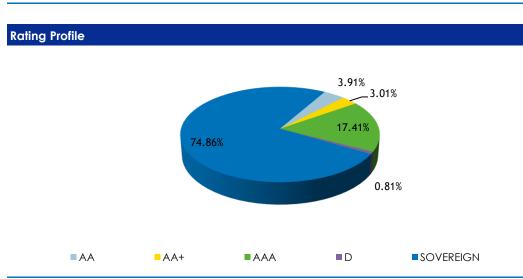
The actual asset allocation will remain within the 'minimum' and 'maximum' range based on market opportunities and future outlook of the markets.

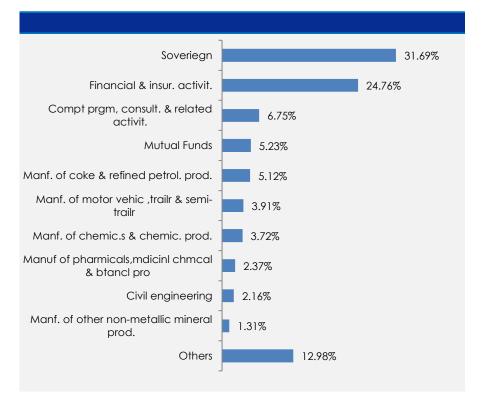
Asset Class Wise AUM	
Asset Class	AUM (in Cr.)
Equity	33.12
Debt	25.09
Total	58.21

Modified Duration <sup>#</sup>	
Security Type	Duration
Fixed Income Investments	4.84









# **Pension Index Fund**

ULIF01122/01/2008PNSNINDEXF122
July 2022



# **Fund Details**

**Investment Objective:** The investment objective of this fund is to generate returns in line with the stock market index - NIFTY 50

The risk profile for this fund is High

NAV as on July 29,2022:	36.3703
Inception Date:	22-Jan-08
Fund Manager:	Jayesh Sundar

Fund v/s Benchmark Return (%)						
	1 Month	6 Months	1 Year	2 Years*	3 Years*	Inception*
Portfolio return	9.81%	-0.18%	10.36%	27.53%	16.20%	9.33%
Benchmark**	8.73%	-1.05%	8.85%	24.55%	15.58%	9.01%

<sup>\*</sup> Compound Annual Growth Rate (CAGR)

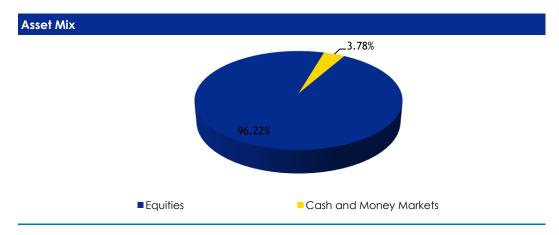
Targeted Asset Allocation (%)					
Security Type	Min	Max			
Debt Securities Incl. Money Market Instruments	0.00%	20.00%			
Equity	80.00%	100.00%			

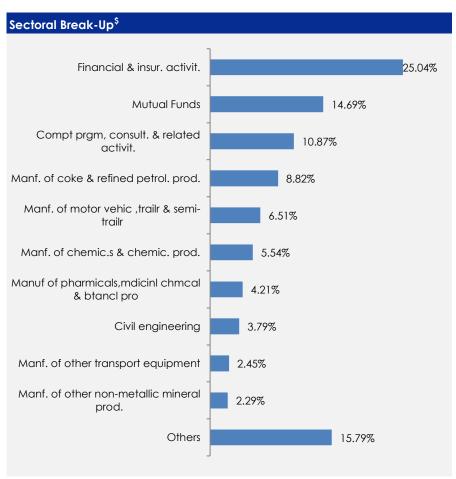
The actual asset allocation will remain within the 'minimum' and 'maximum' range based on market opportunities and future outlook of the markets.

Asset Class Wise AUM	
Asset Class	AUM (in Cr.)
Equity	117.04
Debt	4.59
Total	121.63

Modified Duration <sup>#</sup>	
Security Type	Duration
Fixed Income Investments	N.A.







# **Pension Infrastructure Fund**

ULIF02525/01/2010PNSNINFRAF122

July 2022



## **Fund Details**

**Investment Objective:** This fund is designed to generate steady returns through investment in infrastructure and related equities.

The risk profile for this fund is High

NAV as on July 29,2022:	20.6984
Inception Date:	25-Jan-10
Fund Manager:	Gurpreet Arora

Fund v/s Benchmark Return (%)						
	1 Month	6 Months	1 Year	2 Years*	3 Years*	Inception*
Portfolio return	9.32%	-5.40%	7.05%	38.37%	22.27%	5.99%
Benchmark**	5.86%	-3.29%	10.34%	24.61%	16.60%	2.73%

<sup>\*</sup> Compound Annual Growth Rate (CAGR)

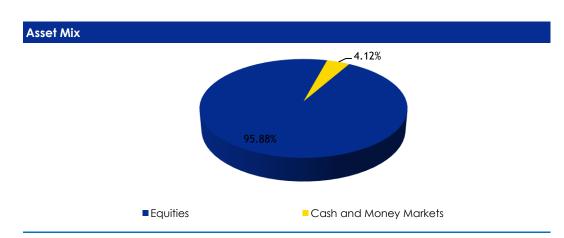
Targeted Asset Allocation (%)				
Security Type	Min	Max		
Cash and Money Market Instruments	0.00%	40.00%		
Equity	60.00%	100.00%		

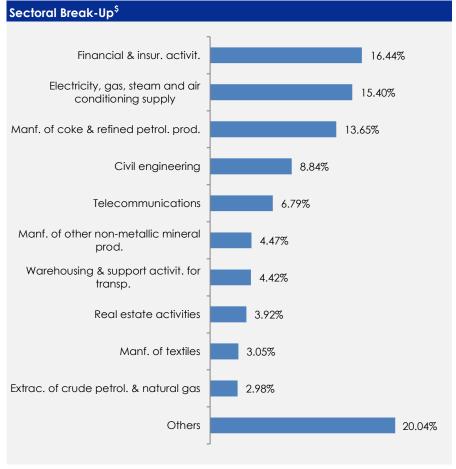
The actual asset allocation will remain within the 'minimum' and 'maximum' range based on market opportunities and future outlook of the markets.

Asset Class Wise AUM	
Asset Class	AUM (in Cr.)
Equity	2.64
Debt	0.11
Total	2.76

Modified Duration <sup>#</sup>	
Security Type	Duration
Fixed Income Investments	N.A.







# Pension Unit Linked Pension PSU Fund

ULIF02725/01/2010PNSNPSUFND122
July 2022



## **Fund Details**

**Investment Objective:** This fund is designed to generate steady returns through investment in PSU and related equities.

The risk profile for this fund is High

NAV as on July 29,2022:	18.4237
Inception Date:	25-Jan-10
Fund Manager:	Gurpreet Arora

Fund v/s Benchn	nark Return	(%)				
	1 Month	6 Months	1 Year	2 Years*	3 Years*	Inception*
Portfolio return	8.83%	-3.84%	8.28%	37.24%	13.42%	5.00%
Benchmark**	8.04%	-4.02%	11.82%	32.77%	7.51%	-0.92%

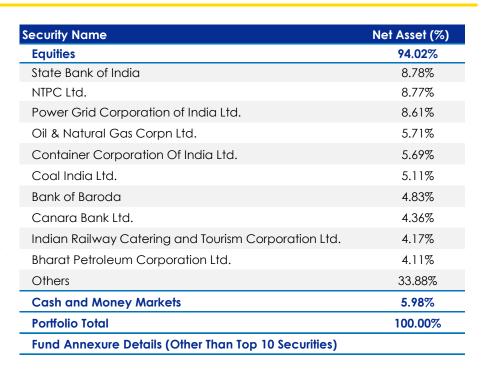
<sup>\*</sup> Compound Annual Growth Rate (CAGR)

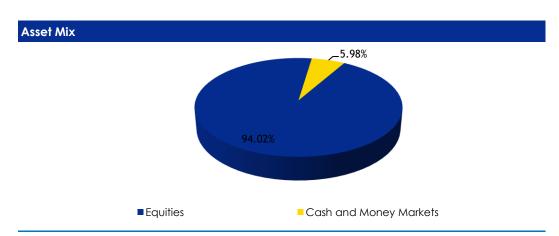
Targeted Asset Allocation (%)			
Security Type	Min	Max	
Cash and Money Market Instruments	0.00%	40.00%	
Equity	60.00%	100.00%	

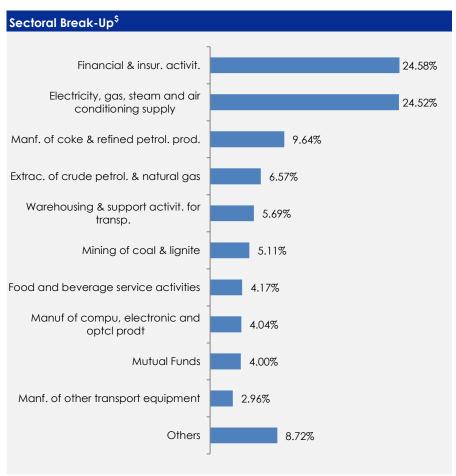
The actual asset allocation will remain within the 'minimum' and 'maximum' range based on market opportunities and future outlook of the markets.

Asset Class Wise AUM		
Asset Class	AUM (in Cr.)	
Equity	6.97	
Debt	0.44	
Total	7.42	

Modified Duration#	
Security Type	Duration
Fixed Income Investments	N.A.







# **Pension Protector Fund-II**

ULIF02825/01/2010PNPROTE-II122 July 2022



## **Fund Details**

**Investment Objective:** Progressive return on your investment by investing majority portion in debt securities, with a minimum exposure to equities

The risk profile for this fund is Low

NAV as on July 29,2022:	22.3223
Inception Date:	08-Jan-10
Fund Manager:	Jayesh Sundar, Nitin Garg

Fund v/s Benchn	nark Return	(%)				
	1 Month	6 Months	1 Year	2 Years*	3 Years*	Inception*
Portfolio return	2.39%	-0.18%	4.20%	6.62%	4.90%	6.63%
Benchmark**	2.15%	-0.05%	2.94%	5.96%	7.60%	8.27%

<sup>\*</sup> Compound Annual Growth Rate (CAGR)

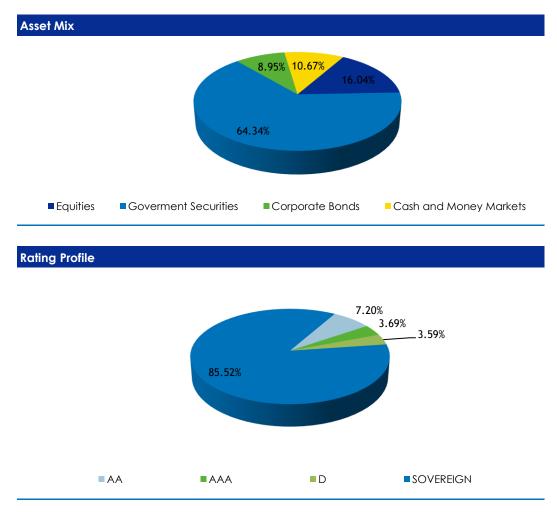
Targeted Asset Allocation (%)			
Security Type	Min	Max	
Debt and Money Market Instruments	80.00%	100.00%	
Equity	0.00%	20.00%	

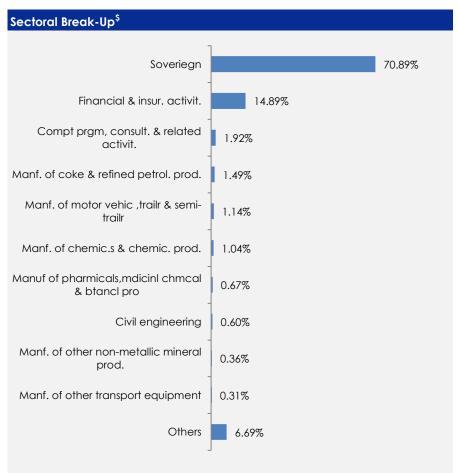
The actual asset allocation will remain within the 'minimum' and 'maximum' range based on market opportunities and future outlook of the markets.

Asset Class Wise AUM	
Asset Class	AUM (in Cr.)
Equity	0.40
Debt	2.11
Total	2.52

Modified Duration <sup>#</sup>	
Security Type	Duration
Fixed Income Investments	4.80

Security Name	Net Asset (%)
Equities	16.04%
ICICI Bank Ltd.	1.40%
Reliance Industries Ltd.	1.39%
HDFC Bank Ltd.	1.32%
Infosys Ltd.	1.28%
State Bank of India	0.71%
Axis Bank Ltd.	0.66%
Larsen & Toubro Ltd.	0.60%
Housing Development Finance Corporation Ltd.	0.52%
Maruti Suzuki India Ltd.	0.42%
Sun Pharmaceuticals Industries Ltd.	0.38%
Others	7.36%
Goverment Securities	64.34%
07.54% GOI 2024	11.64%
07.80% Tamilnadu SDL 2032	8.78%
6.79% GOI 2027	7.85%
07.38% Madhya Pradesh SDL 2026	5.59%
06.99% GOI 2051	5.49%
05.63% GOI 2026	4.57%
7.17% GOI 2028	3.97%
05.22% GOI 2025	3.17%
05.15% GOI 2025	3.02%
06.54 GOI 2032	3.01%
Others	7.25%
Corporate Bonds	8.95%
Indiabulls Housing Finance Ltd.	4.03%
Reliance Capital Ltd.	2.98%
Piramal Capital & Housing Finance Ltd.	1.94%
NTPC Ltd.	0.00%
Cash and Money Markets	10.67%
Portfolio Total	100.00%
Fund Annexure Details (Other Than Top 10 Securities)	





# Pension Balanced Fund-II

ULIF02325/01/2010PNBALAN-II122 July 2022



## **Fund Details**

**Investment Objective:** The fund is designed to provide long-term cumulative capital growth while controlling overall risk, by availing opportunities in debt and equity markets. The risk profile for this fund is Medium

NAV as on July 29,2022:	26.2113
Inception Date:	25-Jan-10
Fund Manager:	Jayesh Sundar, Nitin Garg

Fund v/s Benchm	nark Return (	(%)				
	1 Month	6 Months	1 Year	2 Years*	3 Years*	Inception*
Portfolio return	4.01%	-0.94%	4.45%	11.38%	9.24%	8.00%
Benchmark**	3.67%	-0.15%	4.51%	10.28%	9.79%	9.03%

<sup>\*</sup> Compound Annual Growth Rate (CAGR)

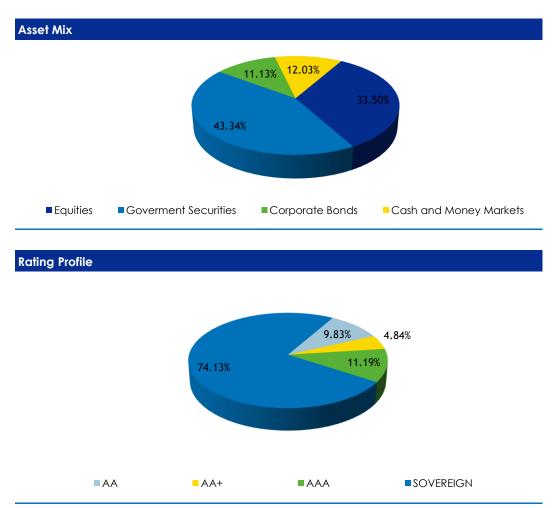
Targeted Asset Allocation (%)		
Security Type	Min	Max
Debt and Money Market Instruments	55.00%	100.00%
Equity	0.00%	45.00%

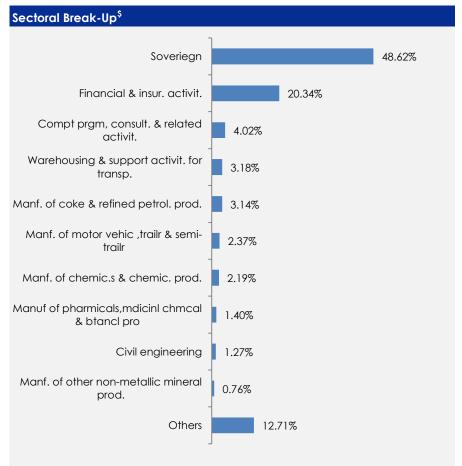
The actual asset allocation will remain within the 'minimum' and 'maximum' range based on market opportunities and future outlook of the markets.

Asset Class Wise AUM	
Asset Class	AUM (in Cr.)
Equity	2.24
Debt	4.44
Total	6.68

Modified Duration <sup>#</sup>	
Security Type	Duration
Fixed Income Investments	4.59

Security Name	Net Asset (%)
Equities	33.50%
ICICI Bank Ltd.	2.97%
Reliance Industries Ltd.	2.94%
HDFC Bank Ltd.	2.77%
Infosys Ltd.	2.69%
State Bank of India	1.50%
Axis Bank Ltd.	1.40%
Larsen & Toubro Ltd.	1.27%
Housing Development Finance Corporation Ltd.	1.08%
Maruti Suzuki India Ltd.	0.87%
Hindustan Unilever Ltd.	0.79%
Others	15.22%
Goverment Securities	43.34%
07.54% GOI 2024	8.98%
6.79% GOI 2027	5.92%
07.80% Tamilnadu SDL 2032	5.12%
06.99% GOI 2051	4.09%
05.63% GOI 2026	3.59%
7.17% GOI 2028	2.70%
06.54 GOI 2032	2.41%
05.22% GOI 2025	2.30%
05.15% GOI 2025	2.13%
07.84% Tamil Nadu SDL 2026	1.99%
Others	4.11%
Corporate Bonds	11.13%
Indiabulls Housing Finance Ltd.	6.08%
Adani Ports and Special Economic Zone Ltd.	3.18%
Indian Railway Finance Corporation Ltd.	1.50%
Piramal Capital & Housing Finance Ltd.	0.37%
Cash and Money Markets	12.03%
Portfolio Total	100.00%
Fund Annexure Details (Other Than Top 10 Securities)	





# **Pension Growth Fund-II**

ULIF02425/01/2010PNGROWT-II122 July 2022



#### **Fund Details**

**Investment Objective:** The fund is designed to provide long-term cumulative growth while managing the risk of relatively high exposure to equity markets.

The risk profile for this fund is High

NAV as on July 2	<b>9,2022</b> : 29.8359
Inception Date:	25-Jan-10
Fund Manager:	Jayesh Sundar, Nitin Garg

Fund v/s Benchm	nark Return	(%)				
	1 Month	6 Months	1 Year	2 Years*	3 Years*	Inception*
Portfolio return	6.14%	-0.93%	5.83%	16.55%	10.64%	9.13%
Benchmark**	5.21%	-0.34%	5.97%	14.64%	11.80%	9.53%

<sup>\*</sup> Compound Annual Growth Rate (CAGR)

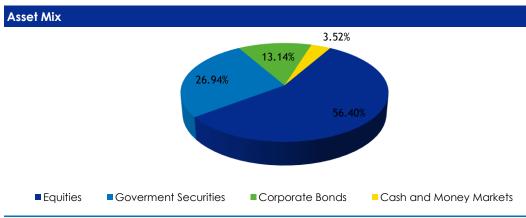
Targeted Asset Allocation (%)		
Security Type	Min	Max
Debt and Money Market Instruments	40.00%	80.00%
Equity	20.00%	60.00%

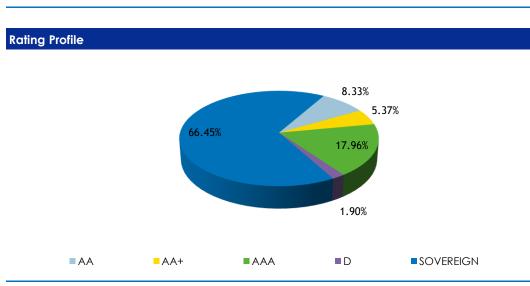
The actual asset allocation will remain within the 'minimum' and 'maximum' range based on market opportunities and future outlook of the markets.

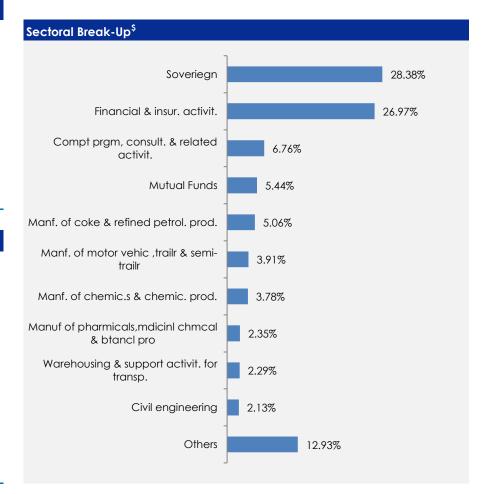
Asset Class Wise AUM	
Asset Class	AUM (in Cr.)
Equity	5.22
Debt	4.03
Total	9.25

Modified Duration <sup>#</sup>	
Security Type	Duration
Fixed Income Investments	4.92









# **Pension Index Fund-II**

ULIF02625/01/2010PNINDEX-II122

July 2022



## **Fund Details**

Investment Objective: The investment objective of this fund is to generate returns in line with the stock market index - NIFTY 50

The risk profile for this fund is High

NAV as on July 29,2022:	35.0851
Inception Date:	25-Jan-10
Fund Manager:	Jayesh Sundar

Fund v/s Benchm	nark Return	(%)				
	1 Month	6 Months	1 Year	2 Years*	3 Years*	Inception*
Portfolio return	9.76%	-0.31%	10.07%	27.41%	15.76%	10.55%
Benchmark**	8.73%	-1.05%	8.85%	24.55%	15.58%	10.34%

<sup>\*</sup> Compound Annual Growth Rate (CAGR)

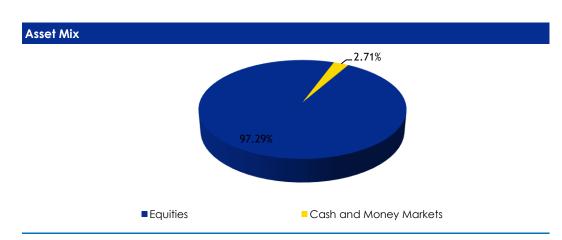
Targeted Asset Allocation (%)		
Security Type	Min	Max
Debt and Money Market Instruments	0.00%	20.00%
Equity	80.00%	100.00%

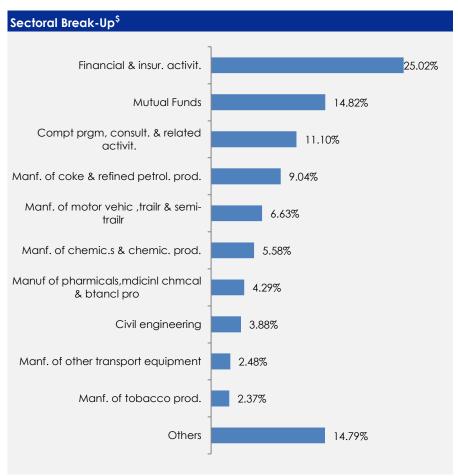
The actual asset allocation will remain within the 'minimum' and 'maximum' range based on market opportunities and future outlook of the markets.

Asset Class Wise AUM	
Asset Class	AUM (in Cr.)
Equity	22.80
Debt	0.63
Total	23.43

Modified Duration <sup>#</sup>	
Security Type	Duration
Fixed Income Investments	N.A.











Security Name	Net Asset (%)
Goverment Securities	8.73%
05.15% GOI 2025	3.03%
07.62% Madhya Pradesh SDL 2026	2.31%
07.96% Maharashtra SDL 2026	1.71%
07 37% Tamil Nadu SDL 2026	1 48%





ecurity Name	Net Asset (%
Equities	7.20%
Hindustan Unilever Ltd.	0.37%
Ultratech Cement Ltd.	0.36%
Mahindra & Mahindra Ltd.	0.34%
SBI Life Insurance Company Ltd.	0.29%
Asian Paints Ltd.	0.28%
Bajaj Finance Ltd.	0.27%
Kotak Mahindra Bank Ltd.	0.26%
Tata Motors Ltd.	0.25%
Tata Consultancy Services Ltd.	0.24%
ITC Ltd.	0.24%
Bajaj Finance Ltd.	0.23%
PI Industries Ltd.	0.22%
NTPC Ltd.	0.20%
Tech Mahindra Ltd.	0.20%
Page Industries Ltd.	0.19%
United Spirits Ltd.	0.19%
HCL Technologies Ltd.	0.19%
Hindalco Industries Ltd.	0.19%
Bharti Airtel Ltd.	0.18%
IndusInd Bank Ltd.	0.18%
Navin Fluorine International Ltd.	0.17%
Bata India Ltd.	0.17%
Bharat Electronics Ltd.	0.16%
Britannia Industries Ltd.	0.16%
Titan Company Ltd.	0.15%
Brigade Enterprises Ltd.	0.15%
Eicher Motors Ltd.	0.15%
Tata Steel Ltd.	0.14%
Dr Reddys Laboratories Ltd.	0.14%
Divis Laboratories Ltd.	0.12%
Jubilant Foodworks Ltd	0.11%
Bharat Petroleum Corporation Ltd.	0.10%
Grasim Industries Ltd.	0.10%
Ashok Leyland Ltd	0.09%
Endurance Technologies Ltd.	0.08%
Avenue Supermarts Ltd.	0.07%
PVR Ltd.	0.05%
Voltas Ltd.	0.05%
Bajaj Auto Ltd.	0.04%
HDFC Life Insurance Co. Ltd.	0.04%
Larsen & Toubro Infotech Ltd.	
	0.04%
Cipla Ltd.	0.02%
Samvardhana Motherson International Ltd.	0.02%
Mothersun Sumi Wiring India Ltd.  Goverment Securities	0.01% <b>4.91%</b>
07.37% Tamil Nadu SDL 2026	1.92%
04.56% GOI 2023	1.84%
07.84% Tamil Nadu SDL 2026	1.15%
Corporate Bonds	0.00%
NTPC Ltd.	0.00%





ecurity Name	Net Asset (%
Equities	7.09%
Sun Pharmaceuticals Industries Ltd.	0.37%
Ultratech Cement Ltd.	0.36%
Mahindra & Mahindra Ltd.	0.34%
SBI Life Insurance Company Ltd.	0.29%
Asian Paints Ltd.	0.27%
Bajaj Finance Ltd.	0.27%
ITC Ltd.	0.26%
Kotak Mahindra Bank Ltd.	0.25%
Tata Motors Ltd.	0.25%
Tata Consultancy Services Ltd.	0.24%
Bajaj Finance Ltd.	0.22%
PI Industries Ltd.	0.22%
NTPC Ltd.	0.20%
Tech Mahindra Ltd.	0.20%
HCL Technologies Ltd.	0.19%
Titan Company Ltd.	0.19%
United Spirits Ltd.	0.19%
Bharti Airtel Ltd.	0.18%
IndusInd Bank Ltd.	0.18%
Bata India Ltd.	0.17%
Page Industries Ltd.	0.17%
Bharat Electronics Ltd.	0.17%
Britannia Industries Ltd.	
Navin Fluorine International Ltd.	0.16%
	0.16%
Brigade Enterprises Ltd.	0.14%
Dr Reddys Laboratories Ltd.	0.14%
Eicher Motors Ltd.	0.14%
Hindalco Industries Ltd.	0.13%
Tata Steel Ltd.	0.13%
Divis Laboratories Ltd.	0.12%
Jubilant Foodworks Ltd	0.11%
Bharat Petroleum Corporation Ltd.	0.10%
Grasim Industries Ltd.	0.10%
Ashok Leyland Ltd	0.09%
Endurance Technologies Ltd.	0.08%
Avenue Supermarts Ltd.	0.06%
PVR Ltd.	0.05%
Voltas Ltd.	0.05%
Bajaj Auto Ltd.	0.04%
HDFC Life Insurance Co. Ltd.	0.04%
Larsen & Toubro Infotech Ltd.	0.04%
Cipla Ltd.	0.02%
Samvardhana Motherson International Ltd.	0.01%
Mothersun Sumi Wiring India Ltd.  Government Securities	0.01%
07.96% Maharashtra SDL 2026	3.78% 1.81%
07.37% Tamil Nadu SDL 2026	1.77%
07.38% Madhya Pradesh SDL 2026	0.20%
Corporate Bonds	0.63%
Corporate police	0.03%
NABARD	0.63%





ecurity Name	Net Asset (%
Equities	16.52%
Sun Pharmaceuticals Industries Ltd.	0.86%
Ultratech Cement Ltd.	0.84%
Mahindra & Mahindra Ltd.	0.79%
SBI Life Insurance Company Ltd.	0.66%
Asian Paints Ltd.	0.64%
Bajaj Finance Ltd.	0.64%
ITC Ltd.	0.61%
Kotak Mahindra Bank Ltd.	0.59%
Tata Motors Ltd.	0.58%
Tata Consultancy Services Ltd.	0.56%
Bajaj Finance Ltd.	0.52%
PI Industries Ltd.	0.52%
NTPC Ltd.	0.47%
Tech Mahindra Ltd.	0.46%
United Spirits Ltd.	0.44%
HCL Technologies Ltd.	0.43%
Bharti Airtel Ltd.	0.42%
IndusInd Bank Ltd.	0.42%
Titan Company Ltd.	0.42%
Page Industries Ltd.	0.40%
Bata India Ltd.	0.39%
Britannia Industries Ltd.	0.38%
Navin Fluorine International Ltd.	0.38%
Bharat Electronics Ltd.	0.37%
Brigade Enterprises Ltd.	0.34%
Ficher Motors Ltd.	0.34%
Dr Reddys Laboratories Ltd.	0.33%
Tata Steel Ltd.	0.31%
Hindalco Industries Ltd.	0.30%
Divis Laboratories Ltd.	0.27%
Jubilant Foodworks Ltd	0.25%
Bharat Petroleum Corporation Ltd.	0.22%
Grasim Industries Ltd.	0.22%
Ashok Leyland Ltd	0.21%
Endurance Technologies Ltd.	0.19%
Avenue Supermarts Ltd.	0.15%
PVR Ltd.	0.11%
Voltas Ltd.	0.11%
HDFC Life Insurance Co. Ltd.	0.10%
Bajaj Auto Ltd.	0.09%
Larsen & Toubro Infotech Ltd.	0.09%
Cipla Ltd.	0.05%
Samvardhana Motherson International Ltd.	0.03%
Mothersun Sumi Wiring India Ltd.  Goverment Securities	0.02%
	5.09%
07.62% Madhya Pradesh SDL 2026	1.46%
07.37% Tamil Nadu SDL 2026	1.45%
07.38% Madhya Pradesh SDL 2026	1.32%
07.84% Tamil Nadu SDL 2026	0.86%
Corporate Bonds  Piramal Capital & Housing Finance Ltd.	<b>0.13%</b> 0.13%





Security Name	Net Asset (%)
Equities	36.66%
Maruti Suzuki India Ltd.	1.98%
Hindustan Unilever Ltd.	1.82%
Sun Pharmaceuticals Industries Ltd.	1.82%
Ultratech Cement Ltd.	1.78%
Mahindra & Mahindra Ltd.	1.67%
Bajaj Finance Ltd.	1.35%
Asian Paints Ltd.	1.34%
SBI Life Insurance Company Ltd.	1.31%
Tata Motors Ltd.	1.23%
Tata Consultancy Services Ltd.	1.17%
Bajaj Finance Ltd.	1.11%
PI Industries Ltd.	1.11%
ITC Ltd.	1.09%
NTPC Ltd.	0.99%
Tech Mahindra Ltd.	0.98%
United Spirits Ltd.	0.92%
Bharti Airtel Ltd.	0.89%
Bata India Ltd.	0.82%
Titan Company Ltd.	0.82%
Navin Fluorine International Ltd.	0.81%
Page Industries Ltd.	0.81%
Britannia Industries Ltd.	0.80%
Bharat Electronics Ltd.	0.78%
HCL Technologies Ltd.	0.77%
Brigade Enterprises Ltd.	0.71%
Eicher Motors Ltd.	0.71%
Dr Reddys Laboratories Ltd.	0.70%
Tata Steel Ltd.	0.66%
Hindalco Industries Ltd.	0.64%
Divis Laboratories Ltd.	0.57%
IndusInd Bank Ltd.	0.56%
Jubilant Foodworks Ltd	0.52%
Kotak Mahindra Bank Ltd.	0.51%
Bharat Petroleum Corporation Ltd.	0.47%
Grasim Industries Ltd.	0.47%
Ashok Leyland Ltd	0.44%
Endurance Technologies Ltd.	0.38%
PVR Ltd.	0.23%
Voltas Ltd.	0.23%
HDFC Life Insurance Co. Ltd.	0.21%
Bajaj Auto Ltd.	0.19%
Larsen & Toubro Infotech Ltd.	0.18%
Cipla Ltd.	0.11%
Government Securities	1.42%
07.37% Tamil Nadu SDL 2026	0.56%
07.62% Madhya Pradesh SDL 2026	0.54%
07.84% Tamil Nadu SDL 2026	0.32%
Corporate Bonds	0.25%
Reliance Capital Ltd.	0.21%
Piramal Capital & Housing Finance Ltd.	0.04%
NTPC Ltd.	0.00%





Equities         46.92%           Nippon India Mutual Fund         2.48%           Sun Pharmaceuticals Industries Ltd.         2.35%           Ultratech Cement Ltd.         2.28%           Mahindra & Mahindra Ltd.         2.16%           Asian Paints Ltd.         1.74%           SBI Life Insurance Company Ltd.         1.70%           Bajaj Finance Ltd.         1.55%           Nippon India Mutual Fund         1.52%           Bajaj Finance Ltd.         1.42%           ITC Ltd.         1.41%           Pl Industries Ltd.         1.43%           ITC Ltd.         1.43%           Vilted Spirifs Ltd.         1.19%           Pl Industries Ltd.         1.19%           Vilted Spirifs Ltd.         1.19%           Brid and Ltd.         1.19%           Brid and Spirifs Ltd.         1.19%           Broad Alfred Ltd.         1.19%           Broad India Ltd.         1.07%           Broad India Ltd.         1.07%           Broad India Itd.         1.07%           Broad India Itd.         1.07%           Broad India Itd.         1.07%           Broad India Itd.         0.07%           Broad Industries Ltd.         0.92%      <	Security Name	Net Asset (%)
Sun Pharmaceuticals Industries Ltd.         2.38%           Hindustan Unilever Ltd.         2.38%           Ultratech Cement Ltd.         2.28%           Mahindra & Mahindra Ltd.         1.18%           Asian Paints Ltd.         1.74%           SBI Life Insurance Company Ltd.         1.70%           Bojaj Finance Ltd.         1.55%           Nippon India Mutual Fund         1.55%           Bajaj Finance Ltd.         1.42%           ITC Ltd.         1.41%           PI Industries Ltd.         1.39%           NIPC Ltd.         1.26%           United Spiris Ltd.         1.17%           Board Aincraft Ltd.         1.17%           Bharif Airiel Ltd.         1.17%           Bharif Airiel Ltd.         1.17%           Brain Indic Ltd.         1.07%           Brain Indic Ltd.         1.07%           Brain Indic International Ltd.         1.07%           Brain Indic International Ltd.         1.07%           Bray International International Ltd.         1.03%           Bridannia Industries Ltd.         0.98%           Bridgabe Enterprises Ltd.         0.92%           HCL Technologies Ltd.         0.91%           Eicher Motors Ltd.         0.91% <tr< th=""><th>Equities</th><th>46.92%</th></tr<>	Equities	46.92%
Hindustan Unilever Ltd.         2.38%           Ultratech Cement Ltd.         2.28%           Mchindra & Mahindra Ltd.         2.16%           Asian Paints Ltd.         1.74%           Baja Finance Ltd.         1.70%           Baja Finance Ltd.         1.55%           Nippon India Mutual Fund         1.52%           Baja Finance Ltd.         1.42%           ITC Ltd.         1.42%           Plindustries Ltd.         1.39%           NIPC Ltd.         1.26%           United Spirits Ltd.         1.17%           Ech Mchindra Ltd.         1.17%           Bharl Airtel Ltd.         1.17%           Btar India Ltd.         1.07%           Bata India Ltd.         1.07%           Bata India Ltd.         1.07%           Bata India Ltd.         1.03%           Britannia Industries Ltd.         1.03%           Britannia Industries Ltd.         1.03%           Britantia Electronics Ltd.         0.98%           Brigade Enterprises Ltd.         0.92%           Eicher Motors Ltd.         0.91%           Dr Reddys Laboratories Ltd.         0.90%           Tata Consultancy Services Ltd.         0.90%           Tata Steel Ltd.         0.60% <td>Nippon India Mutual Fund</td> <td>2.48%</td>	Nippon India Mutual Fund	2.48%
Ultratech Cement Ltd.         2.28%           Mahindra & Mahindra Ltd.         2.16%           Asian Paints Ltd.         1.74%           SBI Life Insurance Company Ltd.         1.70%           Bajoj Finance Ltd.         1.55%           Nippon India Mutual Fund         1.52%           Bajoj Finance Ltd.         1.42%           ITC Ltd.         1.41%           Pl Industries Ltd.         1.39%           NIPC Ltd.         1.26%           United Spirits Ltd.         1.17%           Bharti Airtel Ltd.         1.17%           Bharti Airtel Ltd.         1.17%           Bharti Airtel Ltd.         1.07%           Bata India Ltd.         1.07%           Navin Fluorine International Ltd.         1.07%           Page Industries Ltd.         1.03%           Britannia Industries Ltd.         1.03%           Britannia Industries Ltd.         0.98%           Brigade Enterprises Ltd.         0.92%           Eicher Motors Ltd.         0.92%           Eicher Motors Ltd.         0.92%           Eicher Motors Ltd.         0.85%           Tota Consultancy Services Ltd.         0.85%           Hindaclo Industries Ltd.         0.85%           Bharat Petro	Sun Pharmaceuticals Industries Ltd.	2.36%
Mahindra & Mahindra Ltd.         1.74%           Asian Paints Ltd.         1.70%           Bal Life Insurance Company Ltd.         1.70%           Baj Finance Ltd.         1.55%           Nippon India Mutual Fund         1.52%           Bajaj Finance Ltd.         1.42%           ITC Ltd.         1.41%           Plindustries Ltd.         1.39%           NIPC Ltd.         1.26%           United Spirits Ltd.         1.19%           Tech Mahindra Ltd.         1.17%           Bharti Airtel Ltd.         1.17%           Bharti Airtel Ltd.         1.07%           Brata India Ltd.         1.07%           Navin Fluorine International Ltd.         1.07%           Navin Fluorine International Ltd.         1.03%           Page Industries Ltd.         1.03%           Britannia Industries Ltd.         1.03%           Britannia Industries Ltd.         0.98%           Brigade Enterprises Ltd.         0.92%           Bicher Motors Ltd.         0.91%           Dr Reddys Laboratories Ltd.         0.81%           Tata Scie Ltd.         0.85%           Hindalco Industries Ltd.         0.81%           Divis Laboratories Ltd.         0.81%           Divi	Hindustan Unilever Ltd.	2.35%
Asian Paints Ltd.         1,74%           SBI Life Insurance Company Ltd.         1,70%           Bajaj Finance Ltd.         1,70%           Tata Motors Ltd.         1,55%           Nippon India Mutual Fund         1,52%           Bajaj Finance Ltd.         1,42%           ITC Ltd.         1,41%           Pl Industries Ltd.         1,39%           NTPC Ltd.         1,26%           United Spirits Ltd.         1,17%           Tech Mahindra Ltd.         1,17%           Bharti Airtel Ltd.         1,17%           Bharti Airtel Ltd.         1,07%           Bata India Ltd.         1,07%           Brigate Enterprises Ltd.         0,98%           Brigate Enterprises Ltd.         0,98%           Brigade Enterprise	Ultratech Cement Ltd.	2.28%
SBI Life Insurance Company Ltd.         1,70%           Bajaj Finance Ltd.         1,70%           Tata Motors Ltd.         1,55%           Nippon India Mutual Fund         1,52%           Bajaj Finance Ltd.         1,42%           ITC Ltd.         1,41%           Plindustries Ltd.         1,39%           NIPC Ltd.         1,26%           United Spirits Ltd.         1,17%           Itch Mohindra Ltd.         1,17%           Bharti Airtel Ltd.         1,17%           Bharti Airtel Ltd.         1,07%           Bata India Ltd.         1,07%           Navin Fluorine International Ltd.         1,04%           Page Industries Ltd.         1,03%           Britannia Industries Ltd.         1,03%           Britannia Industries Ltd.         0,98%           Brigade Enterprises Ltd.         0,92%           HCL Technologies Ltd.         0,92%           HCL Technologies Ltd.         0,92%           Tata Steel Ltd.         0,93%           Tata Steel Ltd.         0,84%           Hindalco Industries Ltd.         0,84%           Jubilant Foodworks Ltd         0,60%           Bharat Petroleum Corporation Ltd.         0,60%           Ashok Leyland Lt	Mahindra & Mahindra Ltd.	2.16%
Bajaj Finance Ltd.         1.70%           Tata Motors Ltd.         1.55%           Nippon India Mutual Fund         1.52%           Bajaj Finance Ltd.         1.42%           ITC Ltd.         1.41%           Pl Industries Ltd.         1.26%           NTPC Ltd.         1.26%           United Spirits Ltd.         1.17%           Bharti Airtel Ltd.         1.17%           Bharti Airtel Ltd.         1.07%           Brata India Ltd.         1.07%           Navin Fluorine International Ltd.         1.04%           Page Industries Ltd.         1.03%           Britannia Industries Ltd.         1.03%           Brigade Enterprises Ltd.         0.98%           Brigade Enterprises Ltd.         0.92%           HCL Technologies Ltd.         0.92%           Eicher Motors Ltd.         0.91%           Dr Readys Laboratories Ltd.         0.90%           Tata Steel Ltd.         0.85%           Tata Consultancy Services Ltd.         0.84%           Hindalco Industries Ltd.         0.84%           Divis Laboratories Ltd.         0.60%           Bharat Petroleum Corporation Ltd.         0.60%           Grasim Industries Ltd.         0.60%           En	Asian Paints Ltd.	1.74%
Tata Motors Ltd.         1.55%           Nippon India Mutual Fund         1.52%           Bajaj Finance Ltd.         1.42%           ITC Ltd.         1.41%           PI Industries Ltd.         1.39%           NIPC Ltd.         1.26%           United Spirits Ltd.         1.19%           Tech Mahindra Ltd.         1.17%           Bharti Airtel Ltd.         1.17%           Bharti Airtel Ltd.         1.07%           Bata India Ltd.         1.07%           Navin Fluorine International Ltd.         1.07%           Page Industries Ltd.         1.03%           Britannia Industries Ltd.         1.03%           Brigade Enterprises Ltd.         0.98%           Brigade Enterprises Ltd.         0.92%           HCL Technologies Ltd.         0.92%           Eicher Motors Ltd.         0.91%           Dr Reddys Laboratories Ltd.         0.95%           Tata Steel Ltd.         0.85%           Tata Consultancy Services Ltd.         0.84%           Hindalco Industries Ltd.         0.81%           Divis Laboratories Ltd.         0.66%           Bharat Petroleum Corporation Ltd.         0.66%           Bharat Petroleum Corporation Ltd.         0.60%	SBI Life Insurance Company Ltd.	1.70%
Nippon India Mutual Fund         1.52%           Bajaj Finance Ltd.         1.44%           ITC Ltd.         1.41%           Pl Industries Ltd.         1.39%           NTPC Ltd.         1.26%           United Spirits Ltd.         1.19%           Tech Mahindra Ltd.         1.17%           Bharti Airtel Ltd.         1.17%           Bharti Airtel Ltd.         1.07%           Bata India Ltd.         1.07%           Bata India Ltd.         1.07%           Bata India Ltd.         1.09%           Navin Fluorine International Ltd.         1.09%           Page Industries Ltd.         1.03%           Britannia Industries Ltd.         1.03%           Brigade Enterprises Ltd.         0.98%           Brigade Enterprises Ltd.         0.92%           Eicher Motors Ltd.         0.92%           Eicher Motors Ltd.         0.91%           Dr Reddys Laboratories Ltd.         0.84%           Tata Steel Ltd.         0.85%           Tata Steel Ltd.         0.88%           Hindalco Industries Ltd.         0.81%           Divis Laboratories Ltd.         0.66%           Bharat Petroleum Corporation Ltd.         0.66%           Bharat Petroleum Corporation	Bajaj Finance Ltd.	1.70%
Bajaj Finance Ltd.         1.42%           ITC Ltd.         1.41%           Pl Industries Ltd.         1.39%           NIPC Ltd.         1.26%           United Spirits Ltd.         1.19%           Tech Mahindra Ltd.         1.17%           Bharti Airtel Ltd.         1.14%           Titan Company Ltd.         1.07%           Bata India Ltd.         1.07%           Navin Fluorine International Ltd.         1.03%           Page Industries Ltd.         1.03%           Britannia Industries Ltd.         1.03%           Brigade Enterprises Ltd.         0.98%           Brigade Enterprises Ltd.         0.92%           HCL Technologies Ltd.         0.92%           Eicher Motors Ltd.         0.91%           Dr Reddys Laboratories Ltd.         0.91%           Tata Steel Ltd.         0.85%           Tata Consultancy Services Ltd.         0.84%           Hindalco Industries Ltd.         0.84%           Divis Laboratories Ltd.         0.84%           Divis Laboratories Ltd.         0.66%           Bharat Petroleum Corporation Ltd.         0.66%           Bharat Petroleum Corporation Ltd.         0.60%           Grasim Industries Ltd.         0.41%	Tata Motors Ltd.	1.55%
ITC Ltd.         1.41%           PI Industries Ltd.         1.39%           NTPC Ltd.         1.26%           United Spirits Ltd.         1.19%           Tech Mahindra Ltd.         1.17%           Bharti Airtel Ltd.         1.14%           Tifan Company Ltd.         1.07%           Bata India Ltd.         1.07%           Navin Fluorine International Ltd.         1.04%           Page Industries Ltd.         1.03%           Britannia Industries Ltd.         1.03%           Britannia Industries Ltd.         0.98%           Brigade Enterprises Ltd.         0.92%           HCL Technologies Ltd.         0.92%           Eicher Motors Ltd.         0.91%           Dr Reddys Laboratories Ltd.         0.91%           Tata Steel Ltd.         0.90%           Tata Steel Ltd.         0.85%           Tata Consultancy Services Ltd.         0.84%           Hindalco Industries Ltd.         0.81%           Divis Laboratories Ltd.         0.66%           Bharat Petroleum Corporation Ltd.         0.66%           Bharat Petroleum Corporation Ltd.         0.60%           Grasim Industries Ltd.         0.49%           IndusInd Bank Ltd.         0.41%	Nippon India Mutual Fund	1.52%
PI Industries Ltd.         1.39%           NTPC Ltd.         1.26%           United Spirits Ltd.         1.19%           Tech Mahindra Ltd.         1.17%           Bharti Airtel Ltd.         1.07%           Bata India Ltd.         1.07%           Bata India Ltd.         1.07%           Navin Fluorine International Ltd.         1.04%           Page Industries Ltd.         1.03%           Britannia Industries Ltd.         1.03%           Brigade Enterprises Ltd.         0.98%           Brigade Enterprises Ltd.         0.92%           HCL Technologies Ltd.         0.92%           Eicher Motors Ltd.         0.91%           Dr Reddys Laboratories Ltd.         0.90%           Tata Steel Ltd.         0.85%           Tata Steel Ltd.         0.85%           Tata Consultancy Services Ltd.         0.81%           Divis Laboratories Ltd.         0.72%           Jubilant Foodworks Ltd         0.66%           Bharat Petroleum Corporation Ltd.         0.60%           Grasim Industries Ltd.         0.60%           Ashok Leyland Ltd         0.57%           Endurance Technologies Ltd.         0.49%           IndusInd Bank Ltd.         0.29%           <	Bajaj Finance Ltd.	1.42%
NTPC Ltd.         1.26%           United Spirits Ltd.         1.19%           Tech Mahindra Ltd.         1.17%           Bharti Airtel Ltd.         1.07%           Bata India Ltd.         1.07%           Bata India Ltd.         1.07%           Navin Fluorine International Ltd.         1.04%           Page Industries Ltd.         1.03%           Britannia Industries Ltd.         1.03%           Brigade Enterprises Ltd.         0.98%           Brigade Enterprises Ltd.         0.92%           HCL Technologies Ltd.         0.92%           Eicher Motors Ltd.         0.91%           Dr Reddys Laboratories Ltd.         0.90%           Tata Steel Ltd.         0.85%           Tata Consultancy Services Ltd.         0.81%           Hindalco Industries Ltd.         0.81%           Divis Laboratories Ltd.         0.81%           Divis Laboratories Ltd.         0.66%           Bharat Petroleum Corporation Ltd.         0.60%           Grasim Industries Ltd.         0.60%           Grasim Industries Ltd.         0.60%           Bridance Technologies Ltd.         0.49%           Industries Ltd.         0.29%           Voltas Ltd.         0.29%	ITC Ltd.	1.41%
United Spirits Ltd.         1.17%           Tech Mahindra Ltd.         1.17%           Bharti Airtel Ltd.         1.14%           Titan Company Ltd.         1.07%           Bata India Ltd.         1.07%           Navin Fluorine International Ltd.         1.04%           Page Industries Ltd.         1.03%           Britannia Industries Ltd.         0.98%           Brigade Enterprises Ltd.         0.92%           HCL Technologies Ltd.         0.92%           Eicher Motors Ltd.         0.91%           Dr Reddys Laboratories Ltd.         0.90%           Tata Steel Ltd.         0.85%           Tata Consultancy Services Ltd.         0.84%           Hindalco Industries Ltd.         0.81%           Divis Laboratories Ltd.         0.81%           Divis Laboratories Ltd.         0.66%           Bharat Petroleum Corporation Ltd.         0.66%           Bharat Petroleum Corporation Ltd.         0.60%           Grasim Industries Ltd.         0.60%           Ashok Leyland Ltd         0.57%           Endurance Technologies Ltd.         0.49%           IndusInd Bank Ltd.         0.29%           Voltas Ltd.         0.29%           HDFC Life Insurance Co. Ltd.         0.27%	PI Industries Ltd.	1.39%
Tech Mahindra Ltd.         1.17%           Bharti Airtel Ltd.         1.14%           Titan Company Ltd.         1.07%           Bata India Ltd.         1.07%           Navin Fluorine International Ltd.         1.04%           Page Industries Ltd.         1.03%           Britannia Industries Ltd.         0.98%           Brigade Enterprises Ltd.         0.92%           HCL Technologies Ltd.         0.92%           HCL Technologies Ltd.         0.91%           Dr Reddys Laboratories Ltd.         0.90%           Tata Steel Ltd.         0.85%           Tata Consultancy Services Ltd.         0.84%           Hindalco Industries Ltd.         0.81%           Divis Laboratories Ltd.         0.81%           Divis Laboratories Ltd.         0.66%           Bharat Petroleum Corporation Ltd.         0.60%           Grasim Industries Ltd.         0.60%           Ashok Leyland Ltd         0.57%           Endurance Technologies Ltd.         0.49%           IndusInd Bank Ltd.         0.49%           HDFC Life Insurance Co. Ltd.         0.29%           Voltas Ltd.         0.25%           Larsen & Toubro Infotech Ltd.         0.23%           Kotak Mahindra Bank Ltd.         0	NTPC Ltd.	1.26%
Bharti Airtel Ltd.         1.14%           Titan Company Ltd.         1.07%           Bata India Ltd.         1.07%           Navin Fluorine International Ltd.         1.04%           Page Industries Ltd.         1.03%           Britannia Industries Ltd.         1.03%           Bharat Electronics Ltd.         0.98%           Brigade Enterprises Ltd.         0.92%           HCL Technologies Ltd.         0.92%           Eicher Motors Ltd.         0.91%           Dr Reddys Laboratories Ltd.         0.90%           Tata Steel Ltd.         0.85%           Tata Consultancy Services Ltd.         0.84%           Hindalco Industries Ltd.         0.81%           Divis Laboratories Ltd.         0.72%           Jubilant Foodworks Ltd         0.66%           Bharat Petroleum Corporation Ltd.         0.60%           Grasim Industries Ltd.         0.60%           Ashok Leyland Ltd         0.57%           Endurance Technologies Ltd.         0.49%           Industnd Bank Ltd.         0.29%           Voltas Ltd.         0.29%           HDFC Life Insurance Co. Ltd.         0.27%           Bajaj Auto Ltd.         0.23%           Kotak Mahindra Bank Ltd.         0.21%	United Spirits Ltd.	1.19%
Titan Company Ltd.         1.07%           Bata India Ltd.         1.07%           Navin Fluorine International Ltd.         1.04%           Page Industries Ltd.         1.03%           Britannia Industries Ltd.         1.03%           Bharat Electronics Ltd.         0.98%           Brigade Enterprises Ltd.         0.92%           HCL Technologies Ltd.         0.92%           Eicher Motors Ltd.         0.91%           Dr Reddys Laboratories Ltd.         0.90%           Tata Steel Ltd.         0.85%           Tata Consultancy Services Ltd.         0.84%           Hindalco Industries Ltd.         0.81%           Divis Laboratories Ltd.         0.72%           Jubilant Foodworks Ltd         0.66%           Bharat Petroleum Corporation Ltd.         0.60%           Grasim Industries Ltd.         0.60%           Ashok Leyland Ltd         0.57%           Endurance Technologies Ltd.         0.49%           Industnd Bank Ltd.         0.49%           Voltas Ltd.         0.29%           Voltas Ltd.         0.29%           HDFC Life Insurance Co. Ltd.         0.25%           Larsen & Toubro Infotech Ltd.         0.23%           Kotak Mahindra Bank Ltd.         0.21% </td <td>Tech Mahindra Ltd.</td> <td>1.17%</td>	Tech Mahindra Ltd.	1.17%
Bata India Ltd.       1.07%         Navin Fluorine International Ltd.       1.04%         Page Industries Ltd.       1.03%         Britannia Industries Ltd.       0.98%         Bharat Electronics Ltd.       0.98%         Brigade Enterprises Ltd.       0.92%         HCL Technologies Ltd.       0.92%         Eicher Motors Ltd.       0.91%         Dr Reddys Laboratories Ltd.       0.90%         Tata Steel Ltd.       0.85%         Tata Consultancy Services Ltd.       0.84%         Hindalco Industries Ltd.       0.81%         Divis Laboratories Ltd.       0.72%         Jubilant Foodworks Ltd       0.66%         Bharat Petroleum Corporation Ltd.       0.60%         Grasim Industries Ltd.       0.60%         Ashok Leyland Ltd       0.57%         Endurance Technologies Ltd.       0.49%         Industnd Bank Ltd.       0.41%         PVR Ltd.       0.29%         Voltas Ltd.       0.29%         HDFC Life Insurance Co. Ltd.       0.25%         Larsen & Toubro Infotech Ltd.       0.23%         Kotak Mahindra Bank Ltd.       0.21%	Bharti Airtel Ltd.	1.14%
Bata India Ltd.       1.07%         Navin Fluorine International Ltd.       1.04%         Page Industries Ltd.       1.03%         Britannia Industries Ltd.       0.98%         Bharat Electronics Ltd.       0.98%         Brigade Enterprises Ltd.       0.92%         HCL Technologies Ltd.       0.92%         Eicher Motors Ltd.       0.91%         Dr Reddys Laboratories Ltd.       0.90%         Tata Steel Ltd.       0.85%         Tata Consultancy Services Ltd.       0.84%         Hindalco Industries Ltd.       0.81%         Divis Laboratories Ltd.       0.72%         Jubilant Foodworks Ltd       0.66%         Bharat Petroleum Corporation Ltd.       0.60%         Grasim Industries Ltd.       0.60%         Ashok Leyland Ltd       0.57%         Endurance Technologies Ltd.       0.49%         Industnd Bank Ltd.       0.41%         PVR Ltd.       0.29%         Voltas Ltd.       0.29%         HDFC Life Insurance Co. Ltd.       0.25%         Larsen & Toubro Infotech Ltd.       0.23%         Kotak Mahindra Bank Ltd.       0.21%	Titan Company Ltd.	1.07%
Page Industries Ltd.         1.03%           Britannia Industries Ltd.         1.03%           Bharat Electronics Ltd.         0.98%           Brigade Enterprises Ltd.         0.92%           HCL Technologies Ltd.         0.92%           Eicher Motors Ltd.         0.91%           Dr Reddys Laboratories Ltd.         0.90%           Tata Steel Ltd.         0.85%           Tata Consultancy Services Ltd.         0.84%           Hindalco Industries Ltd.         0.81%           Divis Laboratories Ltd.         0.72%           Jubilant Foodworks Ltd         0.66%           Bharat Petroleum Corporation Ltd.         0.60%           Grasim Industries Ltd.         0.60%           Ashok Leyland Ltd         0.57%           Endurance Technologies Ltd.         0.49%           IndusInd Bank Ltd.         0.41%           PVR Ltd.         0.29%           Voltas Ltd.         0.29%           HDFC Life Insurance Co. Ltd.         0.27%           Bajaj Auto Ltd.         0.25%           Larsen & Toubro Infotech Ltd.         0.23%           Kotak Mahindra Bank Ltd.         0.21%	Bata India Ltd.	1.07%
Britannia Industries Ltd.       1.03%         Bharat Electronics Ltd.       0.98%         Brigade Enterprises Ltd.       0.92%         HCL Technologies Ltd.       0.92%         Eicher Motors Ltd.       0.91%         Dr Reddys Laboratories Ltd.       0.90%         Tata Steel Ltd.       0.85%         Tata Consultancy Services Ltd.       0.84%         Hindalco Industries Ltd.       0.81%         Divis Laboratories Ltd.       0.66%         Bharat Petroleum Corporation Ltd.       0.60%         Grasim Industries Ltd.       0.60%         Ashok Leyland Ltd       0.57%         Endurance Technologies Ltd.       0.49%         IndusInd Bank Ltd.       0.41%         PVR Ltd.       0.29%         Voltas Ltd.       0.29%         HDFC Life Insurance Co. Ltd.       0.27%         Bajaj Auto Ltd.       0.25%         Larsen & Toubro Infotech Ltd.       0.23%         Kotak Mahindra Bank Ltd.       0.21%	Navin Fluorine International Ltd.	1.04%
Britannia Industries Ltd.       1.03%         Bharat Electronics Ltd.       0.98%         Brigade Enterprises Ltd.       0.92%         HCL Technologies Ltd.       0.92%         Eicher Motors Ltd.       0.91%         Dr Reddys Laboratories Ltd.       0.90%         Tata Steel Ltd.       0.85%         Tata Consultancy Services Ltd.       0.84%         Hindalco Industries Ltd.       0.81%         Divis Laboratories Ltd.       0.66%         Bharat Petroleum Corporation Ltd.       0.60%         Grasim Industries Ltd.       0.60%         Ashok Leyland Ltd       0.57%         Endurance Technologies Ltd.       0.49%         IndusInd Bank Ltd.       0.41%         PVR Ltd.       0.29%         Voltas Ltd.       0.29%         HDFC Life Insurance Co. Ltd.       0.27%         Bajaj Auto Ltd.       0.25%         Larsen & Toubro Infotech Ltd.       0.23%         Kotak Mahindra Bank Ltd.       0.21%	Page Industries Ltd.	1.03%
Brigade Enterprises Ltd. 0.92% HCL Technologies Ltd. 0.92% Eicher Motors Ltd. 0.91% Dr Reddys Laboratories Ltd. 0.90% Tata Steel Ltd. 0.85% Tata Consultancy Services Ltd. 0.84% Hindalco Industries Ltd. 0.81% Divis Laboratories Ltd. 0.72% Jubilant Foodworks Ltd 0.66% Bharat Petroleum Corporation Ltd. 0.60% Grasim Industries Ltd. 0.60% Ashok Leyland Ltd 0.57% Endurance Technologies Ltd. 0.41% PVR Ltd. 0.29% Voltas Ltd. 0.29% HDFC Life Insurance Co. Ltd. 0.25% Larsen & Toubro Infotech Ltd. 0.23% Kotak Mahindra Bank Ltd. 0.21%	Britannia Industries Ltd.	1.03%
HCL Technologies Ltd.       0.92%         Eicher Motors Ltd.       0.91%         Dr Reddys Laboratories Ltd.       0.90%         Tata Steel Ltd.       0.85%         Tata Consultancy Services Ltd.       0.84%         Hindalco Industries Ltd.       0.81%         Divis Laboratories Ltd.       0.72%         Jubilant Foodworks Ltd       0.66%         Bharat Petroleum Corporation Ltd.       0.60%         Grasim Industries Ltd.       0.60%         Ashok Leyland Ltd       0.57%         Endurance Technologies Ltd.       0.49%         IndusInd Bank Ltd.       0.29%         Voltas Ltd.       0.29%         HDFC Life Insurance Co. Ltd.       0.27%         Bajaj Auto Ltd.       0.25%         Larsen & Toubro Infotech Ltd.       0.23%         Kotak Mahindra Bank Ltd.       0.21%	Bharat Electronics Ltd.	0.98%
Eicher Motors Ltd. 0.91% Dr Reddys Laboratories Ltd. 0.90% Tata Steel Ltd. 0.85% Tata Consultancy Services Ltd. 0.84% Hindalco Industries Ltd. 0.81% Divis Laboratories Ltd. 0.72% Jubilant Foodworks Ltd 0.66% Bharat Petroleum Corporation Ltd. 0.60% Grasim Industries Ltd. 0.60% Ashok Leyland Ltd 0.57% Endurance Technologies Ltd. 0.49% IndusInd Bank Ltd. 0.29% Voltas Ltd. 0.29% HDFC Life Insurance Co. Ltd. 0.27% Bajaj Auto Ltd. 0.25% Larsen & Toubro Infotech Ltd. 0.23% Kotak Mahindra Bank Ltd. 0.21%	Brigade Enterprises Ltd.	0.92%
Dr Reddys Laboratories Ltd. 0.90% Tata Steel Ltd. 0.85% Tata Consultancy Services Ltd. 0.84% Hindalco Industries Ltd. 0.81% Divis Laboratories Ltd. 0.72% Jubilant Foodworks Ltd 0.66% Bharat Petroleum Corporation Ltd. 0.60% Grasim Industries Ltd. 0.60% Ashok Leyland Ltd 0.57% Endurance Technologies Ltd. 0.49% Induslnd Bank Ltd. 0.49% Voltas Ltd. 0.29% Voltas Ltd. 0.29% HDFC Life Insurance Co. Ltd. 0.27% Bajaj Auto Ltd. 0.25% Larsen & Toubro Infotech Ltd. 0.23% Kotak Mahindra Bank Ltd. 0.21%	HCL Technologies Ltd.	0.92%
Tata Steel Ltd. 0.85% Tata Consultancy Services Ltd. 0.84% Hindalco Industries Ltd. 0.81% Divis Laboratories Ltd. 0.72% Jubilant Foodworks Ltd 0.66% Bharat Petroleum Corporation Ltd. 0.60% Grasim Industries Ltd. 0.60% Ashok Leyland Ltd 0.57% Endurance Technologies Ltd. 0.49% IndusInd Bank Ltd. 0.49% Voltas Ltd. 0.29% Voltas Ltd. 0.29% HDFC Life Insurance Co. Ltd. 0.27% Bajaj Auto Ltd. 0.25% Larsen & Toubro Infotech Ltd. 0.23% Kotak Mahindra Bank Ltd. 0.21%	Eicher Motors Ltd.	0.91%
Tata Consultancy Services Ltd. 0.84% Hindalco Industries Ltd. 0.81% Divis Laboratories Ltd. 0.72% Jubilant Foodworks Ltd 0.66% Bharat Petroleum Corporation Ltd. 0.60% Grasim Industries Ltd. 0.60% Ashok Leyland Ltd 0.57% Endurance Technologies Ltd. 0.49% IndusInd Bank Ltd. 0.49% Voltas Ltd. 0.29% Voltas Ltd. 0.29% HDFC Life Insurance Co. Ltd. 0.27% Bajaj Auto Ltd. 0.25% Larsen & Toubro Infotech Ltd. 0.23% Kotak Mahindra Bank Ltd. 0.21%	Dr Reddys Laboratories Ltd.	0.90%
Hindalco Industries Ltd. 0.81%  Divis Laboratories Ltd. 0.72%  Jubilant Foodworks Ltd 0.66%  Bharat Petroleum Corporation Ltd. 0.60%  Grasim Industries Ltd. 0.60%  Ashok Leyland Ltd 0.57%  Endurance Technologies Ltd. 0.49%  IndusInd Bank Ltd. 0.49%  Voltas Ltd. 0.29%  Voltas Ltd. 0.29%  HDFC Life Insurance Co. Ltd. 0.27%  Bajaj Auto Ltd. 0.25%  Larsen & Toubro Infotech Ltd. 0.23%  Kotak Mahindra Bank Ltd. 0.21%	Tata Steel Ltd.	0.85%
Divis Laboratories Ltd.0.72%Jubilant Foodworks Ltd0.66%Bharat Petroleum Corporation Ltd.0.60%Grasim Industries Ltd.0.60%Ashok Leyland Ltd0.57%Endurance Technologies Ltd.0.49%IndusInd Bank Ltd.0.41%PVR Ltd.0.29%Voltas Ltd.0.29%HDFC Life Insurance Co. Ltd.0.27%Bajaj Auto Ltd.0.25%Larsen & Toubro Infotech Ltd.0.23%Kotak Mahindra Bank Ltd.0.21%	Tata Consultancy Services Ltd.	0.84%
Jubilant Foodworks Ltd0.66%Bharat Petroleum Corporation Ltd.0.60%Grasim Industries Ltd.0.60%Ashok Leyland Ltd0.57%Endurance Technologies Ltd.0.49%IndusInd Bank Ltd.0.41%PVR Ltd.0.29%Voltas Ltd.0.29%HDFC Life Insurance Co. Ltd.0.27%Bajaj Auto Ltd.0.25%Larsen & Toubro Infotech Ltd.0.23%Kotak Mahindra Bank Ltd.0.21%	Hindalco Industries Ltd.	0.81%
Bharat Petroleum Corporation Ltd. 0.60% Grasim Industries Ltd. 0.60% Ashok Leyland Ltd 0.57% Endurance Technologies Ltd. 0.49% IndusInd Bank Ltd. 0.41% PVR Ltd. 0.29% Voltas Ltd. 0.29% HDFC Life Insurance Co. Ltd. 0.27% Bajaj Auto Ltd. 0.25% Larsen & Toubro Infotech Ltd. 0.23% Kotak Mahindra Bank Ltd. 0.21%	Divis Laboratories Ltd.	0.72%
Grasim Industries Ltd. 0.60%  Ashok Leyland Ltd 0.57%  Endurance Technologies Ltd. 0.49%  IndusInd Bank Ltd. 0.41%  PVR Ltd. 0.29%  Voltas Ltd. 0.29%  HDFC Life Insurance Co. Ltd. 0.27%  Bajaj Auto Ltd. 0.25%  Larsen & Toubro Infotech Ltd. 0.23%  Kotak Mahindra Bank Ltd. 0.21%	Jubilant Foodworks Ltd	0.66%
Ashok Leyland Ltd 0.57%  Endurance Technologies Ltd. 0.49%  IndusInd Bank Ltd. 0.41%  PVR Ltd. 0.29%  Voltas Ltd. 0.29%  HDFC Life Insurance Co. Ltd. 0.27%  Bajaj Auto Ltd. 0.25%  Larsen & Toubro Infotech Ltd. 0.23%  Kotak Mahindra Bank Ltd. 0.21%	Bharat Petroleum Corporation Ltd.	0.60%
Endurance Technologies Ltd. 0.49% IndusInd Bank Ltd. 0.41% PVR Ltd. 0.29% Voltas Ltd. 0.29% HDFC Life Insurance Co. Ltd. 0.27% Bajaj Auto Ltd. 0.25% Larsen & Toubro Infotech Ltd. 0.23% Kotak Mahindra Bank Ltd. 0.21%	Grasim Industries Ltd.	0.60%
IndusInd Bank Ltd. 0.41%  PVR Ltd. 0.29%  Voltas Ltd. 0.29%  HDFC Life Insurance Co. Ltd. 0.27%  Bajaj Auto Ltd. 0.25%  Larsen & Toubro Infotech Ltd. 0.23%  Kotak Mahindra Bank Ltd. 0.21%	Ashok Leyland Ltd	0.57%
IndusInd Bank Ltd. 0.41%  PVR Ltd. 0.29%  Voltas Ltd. 0.29%  HDFC Life Insurance Co. Ltd. 0.27%  Bajaj Auto Ltd. 0.25%  Larsen & Toubro Infotech Ltd. 0.23%  Kotak Mahindra Bank Ltd. 0.21%	Endurance Technologies Ltd.	0.49%
Voltas Ltd.0.29%HDFC Life Insurance Co. Ltd.0.27%Bajaj Auto Ltd.0.25%Larsen & Toubro Infotech Ltd.0.23%Kotak Mahindra Bank Ltd.0.21%		0.41%
HDFC Life Insurance Co. Ltd. 0.27% Bajaj Auto Ltd. 0.25% Larsen & Toubro Infotech Ltd. 0.23% Kotak Mahindra Bank Ltd. 0.21%	PVR Ltd.	0.29%
HDFC Life Insurance Co. Ltd. 0.27% Bajaj Auto Ltd. 0.25% Larsen & Toubro Infotech Ltd. 0.23% Kotak Mahindra Bank Ltd. 0.21%	Voltas Ltd.	
Bajaj Auto Ltd.0.25%Larsen & Toubro Infotech Ltd.0.23%Kotak Mahindra Bank Ltd.0.21%	HDFC Life Insurance Co. Ltd.	0.27%
Larsen & Toubro Infotech Ltd. 0.23%  Kotak Mahindra Bank Ltd. 0.21%	Bajaj Auto Ltd.	
Kotak Mahindra Bank Ltd. 0.21%		
Cipla Ltd. 0.14%	Kotak Mahindra Bank Ltd.	
	Cipla Ltd.	





ecurity Name	Net Asset (%)
Equities	43.55%
Nippon India Mutual Fund	2.58%
Sun Pharmaceuticals Industries Ltd.	2.38%
ITC Ltd.	2.32%
Ultratech Cement Ltd.	2.31%
State Bank of India	2.26%
Mahindra & Mahindra Ltd.	2.16%
Asian Paints Ltd.	2.00%
Tata Motors Ltd.	1.80%
SBI Life Insurance Company Ltd.	1.72%
Bajaj Finance Ltd.	1.59%
Bharti Airtel Ltd.	1.45%
Bajaj Finance Ltd.	1.42%
Titan Company Ltd.	1.38%
Nippon India Mutual Fund	1.36%
NTPC Ltd.	1.28%
Tata Consultancy Services Ltd.	1.14%
HCL Technologies Ltd.	1.13%
Tech Mahindra Ltd.	1.11%
Bajaj Auto Ltd.	1.04%
Britannia Industries Ltd.	1.03%
Dr Reddys Laboratories Ltd.	0.99%
Eicher Motors Ltd.	0.93%
Grasim Industries Ltd.	0.90%
Hindalco Industries Ltd.	0.86%
Tata Steel Ltd.	0.85%
Divis Laboratories Ltd.	0.74%
Tata Consumer Products Ltd.	0.64%
Bharat Petroleum Corporation Ltd.	0.60%
UPL Ltd.	0.56%
Adani Ports and Special Economic Zone Ltd.	0.53%
Hero MotoCorp Ltd.	0.49%
IndusInd Bank Ltd.	0.48%
HDFC Life Insurance Co. Ltd.	0.38%
JSW Steel Ltd.	0.33%
Nestle India Ltd.	0.23%
Kotak Mahindra Bank Ltd.	0.19%
Apollo Hospitals Enterprise Ltd.	0.15%
Cipla Ltd.	0.14%
Oil & Natural Gas Corpn Ltd.	0.10%





Security Name	Net Asset (%)
Equities	33.88%
Bharat Petroleum Corporation Ltd.	4.06%
Kotak Mahindra Mutual Fund	4.01%
Indian Oil Corporation Ltd.	3.49%
Gail (India) Ltd.	3.48%
Power Finance Corporation Ltd.	3.30%
Rural Electrification Corporation	3.28%
Indraprastha Gas Ltd.	2.97%
Hindustan Aeronautics Ltd.	2.96%
Hindustan Petroleum Corporation Ltd.	2.02%
Steel Authority of India Ltd.	1.26%
National Mineral Development Corporation Ltd.	0.99%
Oil India Ltd.	0.87%
Gujarat Gas Co. Ltd.	0.70%
Gujarat State Petronet Ltd.	0,49%

# Infrastructure Fund

ULIF01908/01/2010LIFEINFRAF122

July 2022



Security Name	Net Asset (%)
Equities	46.11%
Transport Corporation of India	2.96%
Oil & Natural Gas Corpn Ltd.	2.95%
Bajaj Finance Ltd.	2.90%
Indian Railway Catering and Tourism Corporation Ltd.	2.60%
Ahluwalia Contracts Ltd.	2.54%
Container Corporation Of India Ltd.	2.48%
Cholamandalam Investment and Finance Company Ltd.	2.45%
Indraprastha Gas Ltd.	2.34%
Tata Power Co. Ltd.	2.30%
Bharat Petroleum Corporation Ltd.	2.02%
Oberoi Realty Ltd.	1.99%
Adani Ports and Special Economic Zone Ltd.	1.98%
Bharat Electronics Ltd.	1.97%
Apollo Hospitals Enterprise Ltd.	1.96%
Brigade Enterprises Ltd.	1.92%
Indian Oil Corporation Ltd.	1.77%
Gail (India) Ltd.	1.69%
Ashok Leyland Ltd	1.08%
Hindustan Petroleum Corporation Ltd.	1.02%
Hindustan Aeronautics Ltd.	0.98%
State Bank of India	0.83%
Shree Cement Ltd.	0.78%
Bharat Forge Ltd.	0.77%
Kotak Mahindra Bank Ltd.	0.73%
Tata Steel Ltd.	0.57%
Hindalco Industries Ltd.	0.53%





Equities         40.11%           Hindustan Unilever Ltd.         1.99%           Ultratech Cement Ltd.         1.99%           Nippon India Mutual Fund         1.89%           Mahindra & Mahindra Ltd.         1.833           Asian Paints Ltd.         1.44%           Bajaj Finance Ltd.         1.44%           Sil Life Insurance Company Ltd.         1.44%           Tata Motors Ltd.         1.20%           Pl Industries Ltd.         1.20%           Bajaj Finance Ltd.         1.20%           Titan Company Ltd.         1.20%           Titat Company Ltd.         1.20%           Titat Company Ltd.         1.16%           United Spirits Ltd.         1.04%           Tech Mahindra Ltd.         1.04%           Tech Mahindra Ltd.         0.98%           Bharli Airtel Ltd.         0.98%           Bharli Airtel Ltd.         0.90%           Bata India Ltd.         0.90%           HCL Technologies Ltd.         0.90%           Mitjopen India Mutual Fund         0.86%           Bhard Bhart Electronics Ltd.         0.77%           Bridgade Enterprises Ltd.         0.77%           Drivis Laboratories Ltd.         0.77%           Eicher Motors Ltd. </th <th>Security Name</th> <th>Net Asset (%)</th>	Security Name	Net Asset (%)
Sun Pharmaceuticals Industries Ltd.         1.97%           Ultratech Cement Ltd.         1.97%           Nippon India Mutual Fund         1.89%           Mahindra & Mahindra Ltd.         1.83%           Asian Painst Ltd.         1.47%           Baigi Finance Ltd.         1.44%           SBI Life Insurance Company Ltd.         1.44%           Tata Motors Ltd.         1.23%           Plindustries Ltd.         1.20%           Titan Company Ltd.         1.20%           Titan Company Ltd.         1.20%           Tital Company Ltd.         1.16%           United Spirits Ltd.         1.04%           Tech Mahindra Ltd.         1.01%           Tata Consultancy Services Ltd.         0.98%           Bharti Airtel Ltd.         0.98%           Bharti Airtel Ltd.         0.90%           Page Industries Ltd.         0.90%           HCL Technologies Ltd.         0.90%           Navin Fluorine International Ltd.         0.90%           Navin Fluorine International Ltd.         0.87%           Nippon India Mutual Fund         0.86%           Bharat Electronics Ltd.         0.77%           Eicher Motors Ltd.         0.77%           Eicher Motors Ltd.         0.77%	Equities	<b>40</b> .11%
Ultratech Cement Ltd.         1.97%           Nippon India Mutual Fund         1.89%           Mahindra & Mahindra Ltd.         1.83%           Asian Paints Ltd.         1.47%           Bajaj Finance Ltd.         1.44%           SBI Life Insurance Company Ltd.         1.44%           Ist Industries Ltd.         1.21%           Bajaj Finance Ltd.         1.20%           Itan Company Ltd.         1.20%           Itan Company Ltd.         1.20%           Itan Company Ltd.         1.19%           NTPC Ltd.         1.16%           United Spirits Ltd.         1.04%           Tech Mahindra Ltd.         1.01%           Ital Consultancy Services Ltd.         0.98%           Bharti Airtel Ltd.         0.96%           Page Industries Ltd.         0.92%           Bata India Ltd.         0.90%           HCL Technologies Ltd.         0.90%           Navin Fluorine International Ltd.         0.90%           Britannia Industries Ltd.         0.83%           Nippon India Mutual Fund         0.86%           Bharat Electronics Ltd.         0.77%           Dr Reddys Laboratories Ltd.         0.77%           Eicher Mofors Ltd.         0.77%	Hindustan Unilever Ltd.	1.99%
Nippon India Mutual Fund         1.89%           Mahindra & Mahindra Ltd.         1.83%           Asian Paints Ltd.         1.47%           Bajaj Finance Ltd.         1.44%           SBI Life Insurance Company Ltd.         1.44%           Tata Motors Ltd.         1.21%           Brigaj Finance Ltd.         1.21%           Brigaj Finance Ltd.         1.20%           Titan Company Ltd.         1.20%           ITC Ltd.         1.19%           NTPC Ltd.         1.16%           United Spirits Ltd.         1.04%           Tech Mahindra Ltd.         1.01%           Tata Consultancy Services Ltd.         0.98%           Bharti Airtel Ltd.         0.98%           Bharti Airtel Ltd.         0.99%           Page Industries Ltd.         0.99%           Bata India Ltd.         0.90%           HCL Technologies Ltd.         0.90%           Navin Fluorine International Ltd.         0.90%           Bridantia Industries Ltd.         0.83%           Bharat Electronics Ltd.         0.83%           Bharat Electronics Ltd.         0.77%           Dr Reddys Laboratories Ltd.         0.77%           Tata Steel Ltd.         0.77%           Bharat Petroleu	Sun Pharmaceuticals Industries Ltd.	1.99%
Mahindra & Mahindra Ltd.         1.83%           Asian Paints Ltd.         1.47%           Bajaj Finance Ltd.         1.44%           SBI Life Insurance Company Ltd.         1.44%           Tata Motors Ltd.         1.21%           Bajaj Finance Ltd.         1.20%           Iffon Company Ltd.         1.20%           Iffon Company Ltd.         1.19%           NTPC Ltd.         1.16%           United Spirits Ltd.         1.04%           Tech Mahindra Ltd.         1.01%           Tata Consultancy Services Ltd.         0.98%           Bharti Airle Ltd.         0.96%           Page Industries Ltd.         0.92%           Bata India Ltd.         0.90%           HCL Technologies Ltd.         0.90%           Navin Fluorine International Ltd.         0.90%           Britannia Industries Ltd.         0.83%           Bharat Electronics Ltd.         0.83%           Brigade Enterprises Ltd.         0.77%           Dr Reddys Laboratories Ltd.         0.77%           Tata Steel Ltd.         0.77%           Bharat Petroleum Corporation Ltd.         0.51%           Brigate Endowerks Ltd         0.51%           Bharat Petroleum Corporation Ltd.         0.51%	Ultratech Cement Ltd.	1.97%
Asian Paints Ltd.         1.47%           Bajaj Finance Ltd.         1.44%           SBI Life Insurance Company Ltd.         1.44%           Tata Motors Ltd.         1.34%           PI Industries Ltd.         1.21%           Bajaj Finance Ltd.         1.20%           Titan Company Ltd.         1.20%           ITC Ltd.         1.19%           NTPC Ltd.         1.16%           United Spirits Ltd.         1.04%           Tech Mahindra Ltd.         1.01%           Tata Consultancy Services Ltd.         0.98%           Bharti Airtel Ltd.         0.98%           Page Industries Ltd.         0.90%           Bata India Ltd.         0.90%           HCL Technologies Ltd.         0.90%           Navin Fluorine International Ltd.         0.90%           Britannia Industries Ltd.         0.87%           Nippon India Mutual Fund         0.86%           Bharat Electronics Ltd.         0.87%           Drip Reddys Laboratories Ltd.         0.77%           Dr Reddys Laboratories Ltd.         0.77%           Eicher Motors Ltd.         0.77%           Eicher Motors Ltd.         0.77%           Bharat Petroleum Corporation Ltd.         0.51% <td< td=""><td>Nippon India Mutual Fund</td><td>1.89%</td></td<>	Nippon India Mutual Fund	1.89%
Bajaj Finance Ltd.         1.44%           SBI Life Insurance Company Ltd.         1.44%           Tata Motors Ltd.         1.21%           Brajaj Finance Ltd.         1.20%           Titan Company Ltd.         1.20%           ITC Ltd.         1.19%           NTPC Ltd.         1.16%           United Spirits Ltd.         1.04%           Tech Mahindra Ltd.         1.01%           Tata Consultancy Services Ltd.         0.98%           Bharti Airtel Ltd.         0.98%           Page Industries Ltd.         0.90%           Page Industries Ltd.         0.90%           HCL Technologies Ltd.         0.90%           Novin Fluorine International Ltd.         0.90%           Nippon India Mutual Fund         0.86%           Bharat Electronics Ltd.         0.87%           Nippon India Mutual Fund         0.86%           Bharat Electronics Ltd.         0.77%           Dr Reddys Laboratories Ltd.         0.77%           Eicher Motors Ltd.         0.77%           Eicher Motors Ltd.         0.77%           Bharat Petroleum Corporation Ltd.         0.51%           Divis Laboratories Ltd.         0.51%           Bharat Petroleum Corporation Ltd.         0.51%	Mahindra & Mahindra Ltd.	1.83%
SBI Life Insurance Company Ltd.         1,44%           Tata Motors Ltd.         1,34%           PI Industries Ltd.         1,21%           Bajaj Finance Ltd.         1,20%           Titan Company Ltd.         1,20%           ITC Ltd.         1,19%           NTPC Ltd.         1,16%           United Spirits Ltd.         1,04%           Tech Mahindra Ltd.         1,01%           Tata Consultancy Services Ltd.         0,98%           Bharti Airtel Ltd.         0,96%           Page Industries Ltd.         0,96%           Bata India Ltd.         0,90%           HCL Technologies Ltd.         0,90%           Navin Fluorine International Ltd.         0,90%           Britannia Industries Ltd.         0,87%           Nippon India Mutual Fund         0,86%           Bharat Electronics Ltd.         0,77%           Dr. Reddys Laboratories Ltd.         0,77%           Eicher Motors Ltd.         0,77%           Eicher Motors Ltd.         0,77%           Divis Laboratories Ltd.         0,51%           Jubilant Foodworks Ltd         0,51%           Bharat Petroleum Corporation Ltd.         0,51%           Grasim Industries Ltd.         0,51%	Asian Paints Ltd.	1.47%
Tata Motors Ltd.         1.34%           Pl Industries Ltd.         1.21%           Bajaj Finance Ltd.         1.20%           Titan Company Ltd.         1.20%           ITC Ltd.         1.19%           NTPC Ltd.         1.16%           United Spirits Ltd.         1.04%           Tech Mahindra Ltd.         1.01%           Tata Consultancy Services Ltd.         0.98%           Bharti Airtel Ltd.         0.96%           Page Industries Ltd.         0.90%           Bata India Ltd.         0.90%           HCL Technologies Ltd.         0.90%           Navin Fluorine International Ltd.         0.90%           Britannia Industries Ltd.         0.87%           Nippon India Mutual Fund         0.86%           Bharat Electronics Ltd.         0.87%           Brigade Enterprises Ltd.         0.77%           Dr Reddys Laboratories Ltd.         0.77%           Eicher Motors Ltd.         0.77%           Tata Steel Ltd.         0.72%           Hindalco Industries Ltd.         0.70%           Divis Laboratories Ltd.         0.51%           Bharat Petroleum Corporation Ltd.         0.51%           Grasim Industries Ltd.         0.51%           Asho	Bajaj Finance Ltd.	1.44%
PI Industries Ltd.         1.21%           Bojaj Finance Ltd.         1.20%           Titan Company Ltd.         1.20%           ITC Ltd.         1.19%           NTPC Ltd.         1.16%           United Spirits Ltd.         1.04%           Tech Mahindra Ltd.         1.01%           Tata Consultancy Services Ltd.         0.98%           Bharti Airtel Ltd.         0.96%           Page Industries Ltd.         0.92%           Bata India Ltd.         0.90%           HCL Technologies Ltd.         0.90%           Navin Fluorine International Ltd.         0.90%           Britannia Industries Ltd.         0.87%           Nippon India Mutual Fund         0.86%           Bharat Electronics Ltd.         0.83%           Brigade Enterprises Ltd.         0.77%           Dr Reddys Laboratories Ltd.         0.77%           Eicher Motors Ltd.         0.77%           Eicher Motors Ltd.         0.70%           Divis Laboratories Ltd.         0.57%           Bharat Petroleum Corporation Ltd.         0.57%           Bharat Petroleum Corporation Ltd.         0.51%           Grasim Industries Ltd.         0.51%           Ashok Leyland Ltd         0.42%	SBI Life Insurance Company Ltd.	1.44%
Bajaj Finance Ltd.         1,20%           Titan Company Ltd.         1,20%           ITC Ltd.         1,19%           NTPC Ltd.         1,16%           United Spirits Ltd.         1,04%           Tech Mahindra Ltd.         1,01%           Tata Consultancy Services Ltd.         0,98%           Bharti Airtel Ltd.         0,96%           Page Industries Ltd.         0,92%           Bata India Ltd.         0,90%           HCL Technologies Ltd.         0,90%           Navin Fluorine International Ltd.         0,90%           Britannia Industries Ltd.         0,87%           Nippon India Mutual Fund         0,86%           Bharat Electronics Ltd.         0,77%           Dr Reddys Laboratories Ltd.         0,77%           Eicher Motors Ltd.         0,77%           Eicher Motors Ltd.         0,72%           Hindalco Industries Ltd.         0,72%           Bharat Petroleum Corporation Ltd.         0,57%           Bharat Petroleum Corporation Ltd.         0,51%           Grasim Industries Ltd.         0,51%           Ashok Leyland Ltd         0,44%           Endurance Technologies Ltd.         0,42%           Industnd Bank Ltd.         0,25%	Tata Motors Ltd.	1.34%
Ital Campany Ltd.         1.20%           ITC Ltd.         1.19%           NTPC Ltd.         1.16%           United Spirits Ltd.         1.04%           Tech Mahindra Ltd.         1.01%           Tata Consultancy Services Ltd.         0.98%           Bharti Airtel Ltd.         0.96%           Page Industries Ltd.         0.90%           Bata India Ltd.         0.90%           HCL Technologies Ltd.         0.90%           Navin Fluorine International Ltd.         0.90%           Britannia Industries Ltd.         0.87%           Nippon India Mutual Fund         0.86%           Bharat Electronics Ltd.         0.83%           Brigade Enterprises Ltd.         0.77%           Dr Reddys Laboratories Ltd.         0.77%           Eicher Motors Ltd.         0.77%           Eicher Motors Ltd.         0.77%           Tata Steel Ltd.         0.72%           Hindalco Industries Ltd.         0.70%           Divis Laboratories Ltd.         0.51%           Bharat Petroleum Corporation Ltd.         0.51%           Grasim Industries Ltd.         0.51%           Ashok Leyland Ltd         0.48%           Endurance Technologies Ltd.         0.42%	PI Industries Ltd.	1.21%
ITC Ltd.         1.19%           NTPC Ltd.         1.16%           United Spirits Ltd.         1.04%           Tech Mahindra Ltd.         1.01%           Tata Consultancy Services Ltd.         0.98%           Bharti Airtel Ltd.         0.96%           Page Industries Ltd.         0.90%           Bata India Ltd.         0.90%           HCL Technologies Ltd.         0.90%           Navin Fluorine International Ltd.         0.90%           Britannia Industries Ltd.         0.87%           Nippon India Mutual Fund         0.86%           Bharat Electronics Ltd.         0.77%           Dr Reddys Laboratories Ltd.         0.77%           Eicher Motors Ltd.         0.77%           Bharat Seel Ltd.         0.77%           Divis Laboratories Ltd.         0.57%           Bharat Petroleum Corporation Ltd.         0.51%           Grasim Industries Ltd.         0.51%           Ashok Leyland Ltd         0.48%           Endurance Technologies Ltd.         0.42%           Indus	Bajaj Finance Ltd.	1.20%
NTPC Ltd.         1.16%           United Spirits Ltd.         1.04%           Tech Mahindra Ltd.         1.01%           Tata Consultancy Services Ltd.         0.98%           Bharti Airtel Ltd.         0.96%           Page Industries Ltd.         0.92%           Bata India Ltd.         0.90%           HCL Technologies Ltd.         0.90%           Navin Fluorine International Ltd.         0.90%           Britannia Industries Ltd.         0.87%           Nippon India Mutual Fund         0.86%           Bharat Electronics Ltd.         0.83%           Brigade Enterprises Ltd.         0.77%           Dr Reddys Laboratories Ltd.         0.77%           Eicher Motors Ltd.         0.77%           Eicher Motors Ltd.         0.72%           Hindalco Industries Ltd.         0.70%           Divis Laboratories Ltd.         0.64%           Jubilant Foodworks Ltd         0.57%           Bharat Petroleum Corporation Ltd.         0.51%           Grasim Industries Ltd.         0.51%           Ashok Leyland Ltd         0.48%           Endurance Technologies Ltd.         0.42%           Industria Bank Ltd.         0.25%           Voltas Ltd.         0.25%	Titan Company Ltd.	1.20%
United Spirits Ltd.         1.04%           Tech Mahindra Ltd.         1.01%           Tata Consultancy Services Ltd.         0.98%           Bharti Airtel Ltd.         0.96%           Page Industries Ltd.         0.92%           Bata India Ltd.         0.90%           HCL Technologies Ltd.         0.90%           Navin Fluorine International Ltd.         0.90%           Britannia Industries Ltd.         0.87%           Nippon India Mutual Fund         0.86%           Bharat Electronics Ltd.         0.83%           Brigade Enterprises Ltd.         0.77%           Dr Reddys Laboratories Ltd.         0.77%           Eicher Motors Ltd.         0.77%           Tata Steel Ltd.         0.72%           Hindalco Industries Ltd.         0.70%           Divis Laboratories Ltd.         0.64%           Jubilant Foodworks Ltd         0.57%           Bharat Petroleum Corporation Ltd.         0.51%           Grasim Industries Ltd.         0.51%           Ashok Leyland Ltd         0.48%           Endurance Technologies Ltd.         0.42%           Industnd Bank Ltd.         0.25%           Voltas Ltd.         0.25%           HDFC Life Insurance Co. Ltd.         0.23%	ITC Ltd.	1.19%
Tech Mahindra Ltd.       1.01%         Tata Consultancy Services Ltd.       0.98%         Bharti Airtel Ltd.       0.96%         Page Industries Ltd.       0.92%         Bata India Ltd.       0.90%         HCL Technologies Ltd.       0.90%         Navin Fluorine International Ltd.       0.90%         Britannia Industries Ltd.       0.87%         Nippon India Mutual Fund       0.86%         Bharat Electronics Ltd.       0.83%         Brigade Enterprises Ltd.       0.77%         Dr Reddys Laboratories Ltd.       0.77%         Eicher Motors Ltd.       0.77%         Hindalco Industries Ltd.       0.70%         Divis Laboratories Ltd.       0.64%         Jubilant Foodworks Ltd       0.57%         Bharat Petroleum Corporation Ltd.       0.51%         Grasim Industries Ltd.       0.51%         Ashok Leyland Ltd       0.48%         Endurance Technologies Ltd.       0.42%         IndusInd Bank Ltd.       0.25%         Voltas Ltd.       0.25%         HDFC Life Insurance Co. Ltd.       0.23%	NTPC Ltd.	1.16%
Tata Consultancy Services Ltd.       0.98%         Bharti Airtel Ltd.       0.96%         Page Industries Ltd.       0.92%         Bata India Ltd.       0.90%         HCL Technologies Ltd.       0.90%         Navin Fluorine International Ltd.       0.90%         Britannia Industries Ltd.       0.87%         Nippon India Mutual Fund       0.86%         Bharat Electronics Ltd.       0.83%         Brigade Enterprises Ltd.       0.77%         Dr Reddys Laboratories Ltd.       0.77%         Eicher Motors Ltd.       0.77%         Tata Steel Ltd.       0.72%         Hindalco Industries Ltd.       0.70%         Divis Laboratories Ltd.       0.64%         Jubilant Foodworks Ltd       0.57%         Bharat Petroleum Corporation Ltd.       0.51%         Grasim Industries Ltd.       0.51%         Ashok Leyland Ltd       0.48%         Endurance Technologies Ltd.       0.42%         IndusInd Bank Ltd.       0.25%         Voltas Ltd.       0.25%         HDFC Life Insurance Co. Ltd.       0.23%	United Spirits Ltd.	1.04%
Bharti Airtel Ltd.         0.96%           Page Industries Ltd.         0.92%           Bata India Ltd.         0.90%           HCL Technologies Ltd.         0.90%           Navin Fluorine International Ltd.         0.90%           Britannia Industries Ltd.         0.87%           Nippon India Mutual Fund         0.86%           Bharat Electronics Ltd.         0.83%           Brigade Enterprises Ltd.         0.77%           Dr Reddys Laboratories Ltd.         0.77%           Eicher Motors Ltd.         0.77%           Ficher Motors Ltd.         0.72%           Hindalco Industries Ltd.         0.70%           Divis Laboratories Ltd.         0.64%           Jubilant Foodworks Ltd         0.57%           Bharat Petroleum Corporation Ltd.         0.51%           Grasim Industries Ltd.         0.51%           Ashok Leyland Ltd         0.48%           Endurance Technologies Ltd.         0.42%           Industnd Bank Ltd.         0.25%           Voltas Ltd.         0.25%           HDFC Life Insurance Co. Ltd.         0.23%	Tech Mahindra Ltd.	1.01%
Bharti Airtel Ltd.         0.96%           Page Industries Ltd.         0.92%           Bata India Ltd.         0.90%           HCL Technologies Ltd.         0.90%           Navin Fluorine International Ltd.         0.90%           Britannia Industries Ltd.         0.87%           Nippon India Mutual Fund         0.86%           Bharat Electronics Ltd.         0.83%           Brigade Enterprises Ltd.         0.77%           Dr Reddys Laboratories Ltd.         0.77%           Eicher Motors Ltd.         0.77%           Ficher Motors Ltd.         0.72%           Hindalco Industries Ltd.         0.70%           Divis Laboratories Ltd.         0.64%           Jubilant Foodworks Ltd         0.57%           Bharat Petroleum Corporation Ltd.         0.51%           Grasim Industries Ltd.         0.51%           Ashok Leyland Ltd         0.48%           Endurance Technologies Ltd.         0.42%           Industnd Bank Ltd.         0.25%           Voltas Ltd.         0.25%           HDFC Life Insurance Co. Ltd.         0.23%	Tata Consultancy Services Ltd.	0.98%
Bata India Ltd.       0.90%         HCL Technologies Ltd.       0.90%         Navin Fluorine International Ltd.       0.90%         Britannia Industries Ltd.       0.87%         Nippon India Mutual Fund       0.86%         Bharat Electronics Ltd.       0.83%         Brigade Enterprises Ltd.       0.77%         Dr Reddys Laboratories Ltd.       0.77%         Eicher Motors Ltd.       0.77%         Tata Steel Ltd.       0.70%         Divis Laboratories Ltd.       0.64%         Jubilant Foodworks Ltd       0.57%         Bharat Petroleum Corporation Ltd.       0.51%         Grasim Industries Ltd.       0.51%         Ashok Leyland Ltd       0.48%         Endurance Technologies Ltd.       0.42%         IndusInd Bank Ltd.       0.31%         PVR Ltd.       0.25%         Voltas Ltd.       0.25%         HDFC Life Insurance Co. Ltd.       0.23%	Bharti Airtel Ltd.	0.96%
Bata India Ltd.       0.90%         HCL Technologies Ltd.       0.90%         Navin Fluorine International Ltd.       0.90%         Britannia Industries Ltd.       0.87%         Nippon India Mutual Fund       0.86%         Bharat Electronics Ltd.       0.83%         Brigade Enterprises Ltd.       0.77%         Dr Reddys Laboratories Ltd.       0.77%         Eicher Motors Ltd.       0.77%         Tata Steel Ltd.       0.70%         Divis Laboratories Ltd.       0.64%         Jubilant Foodworks Ltd       0.57%         Bharat Petroleum Corporation Ltd.       0.51%         Grasim Industries Ltd.       0.51%         Ashok Leyland Ltd       0.48%         Endurance Technologies Ltd.       0.42%         IndusInd Bank Ltd.       0.31%         PVR Ltd.       0.25%         Voltas Ltd.       0.25%         HDFC Life Insurance Co. Ltd.       0.23%	Page Industries Ltd.	0.92%
Navin Fluorine International Ltd.       0.90%         Britannia Industries Ltd.       0.87%         Nippon India Mutual Fund       0.86%         Bharat Electronics Ltd.       0.83%         Brigade Enterprises Ltd.       0.77%         Dr Reddys Laboratories Ltd.       0.77%         Eicher Motors Ltd.       0.77%         Tata Steel Ltd.       0.72%         Hindalco Industries Ltd.       0.70%         Divis Laboratories Ltd.       0.64%         Jubilant Foodworks Ltd       0.57%         Bharat Petroleum Corporation Ltd.       0.51%         Grasim Industries Ltd.       0.51%         Ashok Leyland Ltd       0.48%         Endurance Technologies Ltd.       0.42%         IndusInd Bank Ltd.       0.25%         Voltas Ltd.       0.25%         Voltas Ltd.       0.25%         HDFC Life Insurance Co. Ltd.       0.23%	Bata India Ltd.	0.90%
Navin Fluorine International Ltd.       0.90%         Britannia Industries Ltd.       0.87%         Nippon India Mutual Fund       0.86%         Bharat Electronics Ltd.       0.83%         Brigade Enterprises Ltd.       0.77%         Dr Reddys Laboratories Ltd.       0.77%         Eicher Motors Ltd.       0.77%         Tata Steel Ltd.       0.72%         Hindalco Industries Ltd.       0.70%         Divis Laboratories Ltd.       0.64%         Jubilant Foodworks Ltd       0.57%         Bharat Petroleum Corporation Ltd.       0.51%         Grasim Industries Ltd.       0.51%         Ashok Leyland Ltd       0.48%         Endurance Technologies Ltd.       0.42%         IndusInd Bank Ltd.       0.25%         Voltas Ltd.       0.25%         Voltas Ltd.       0.25%         HDFC Life Insurance Co. Ltd.       0.23%	HCL Technologies Ltd.	0.90%
Nippon India Mutual Fund       0.86%         Bharat Electronics Ltd.       0.83%         Brigade Enterprises Ltd.       0.77%         Dr Reddys Laboratories Ltd.       0.77%         Eicher Motors Ltd.       0.77%         Tata Steel Ltd.       0.72%         Hindalco Industries Ltd.       0.70%         Divis Laboratories Ltd.       0.64%         Jubilant Foodworks Ltd       0.57%         Bharat Petroleum Corporation Ltd.       0.51%         Grasim Industries Ltd.       0.51%         Ashok Leyland Ltd       0.48%         Endurance Technologies Ltd.       0.42%         IndusInd Bank Ltd.       0.31%         PVR Ltd.       0.25%         Voltas Ltd.       0.25%         HDFC Life Insurance Co. Ltd.       0.23%	Navin Fluorine International Ltd.	0.90%
Bharat Electronics Ltd.       0.83%         Brigade Enterprises Ltd.       0.77%         Dr Reddys Laboratories Ltd.       0.77%         Eicher Motors Ltd.       0.77%         Tata Steel Ltd.       0.72%         Hindalco Industries Ltd.       0.70%         Divis Laboratories Ltd.       0.64%         Jubilant Foodworks Ltd       0.57%         Bharat Petroleum Corporation Ltd.       0.51%         Grasim Industries Ltd.       0.51%         Ashok Leyland Ltd       0.48%         Endurance Technologies Ltd.       0.42%         IndusInd Bank Ltd.       0.31%         PVR Ltd.       0.25%         Voltas Ltd.       0.25%         HDFC Life Insurance Co. Ltd.       0.23%	Britannia Industries Ltd.	0.87%
Brigade Enterprises Ltd.       0.77%         Dr Reddys Laboratories Ltd.       0.77%         Eicher Motors Ltd.       0.77%         Tata Steel Ltd.       0.72%         Hindalco Industries Ltd.       0.70%         Divis Laboratories Ltd.       0.64%         Jubilant Foodworks Ltd       0.57%         Bharat Petroleum Corporation Ltd.       0.51%         Grasim Industries Ltd.       0.51%         Ashok Leyland Ltd       0.48%         Endurance Technologies Ltd.       0.42%         IndusInd Bank Ltd.       0.25%         Voltas Ltd.       0.25%         Voltas Ltd.       0.25%         HDFC Life Insurance Co. Ltd.       0.23%	Nippon India Mutual Fund	0.86%
Dr Reddys Laboratories Ltd. 0.77% Eicher Motors Ltd. 0.77% Tata Steel Ltd. 0.72% Hindalco Industries Ltd. 0.70% Divis Laboratories Ltd. 0.64% Jubilant Foodworks Ltd 0.57% Bharat Petroleum Corporation Ltd. 0.51% Grasim Industries Ltd. 0.51% Ashok Leyland Ltd 0.48% Endurance Technologies Ltd. 0.42% IndusInd Bank Ltd. 0.31% PVR Ltd. 0.25% Voltas Ltd. 0.25% HDFC Life Insurance Co. Ltd. 0.23%	Bharat Electronics Ltd.	0.83%
Eicher Motors Ltd. 0.77% Tata Steel Ltd. 0.72% Hindalco Industries Ltd. 0.70% Divis Laboratories Ltd. 0.64% Jubilant Foodworks Ltd 0.57% Bharat Petroleum Corporation Ltd. 0.51% Grasim Industries Ltd. 0.51% Ashok Leyland Ltd 0.48% Endurance Technologies Ltd. 0.42% IndusInd Bank Ltd. 0.31% PVR Ltd. 0.25% Voltas Ltd. 0.25% HDFC Life Insurance Co. Ltd. 0.23%	Brigade Enterprises Ltd.	0.77%
Tata Steel Ltd. 0.72% Hindalco Industries Ltd. 0.70% Divis Laboratories Ltd. 0.64% Jubilant Foodworks Ltd 0.57% Bharat Petroleum Corporation Ltd. 0.51% Grasim Industries Ltd. 0.51% Ashok Leyland Ltd 0.48% Endurance Technologies Ltd. 0.42% IndusInd Bank Ltd. 0.31% PVR Ltd. 0.25% Voltas Ltd. 0.25% HDFC Life Insurance Co. Ltd. 0.23%	Dr Reddys Laboratories Ltd.	0.77%
Hindalco Industries Ltd. 0.70%  Divis Laboratories Ltd. 0.64%  Jubilant Foodworks Ltd 0.57%  Bharat Petroleum Corporation Ltd. 0.51%  Grasim Industries Ltd. 0.51%  Ashok Leyland Ltd 0.48%  Endurance Technologies Ltd. 0.42%  IndusInd Bank Ltd. 0.31%  PVR Ltd. 0.25%  Voltas Ltd. 0.25%  HDFC Life Insurance Co. Ltd. 0.23%	Eicher Motors Ltd.	0.77%
Divis Laboratories Ltd. 0.64%  Jubilant Foodworks Ltd 0.57%  Bharat Petroleum Corporation Ltd. 0.51%  Grasim Industries Ltd. 0.51%  Ashok Leyland Ltd 0.48%  Endurance Technologies Ltd. 0.42%  IndusInd Bank Ltd. 0.31%  PVR Ltd. 0.25%  Voltas Ltd. 0.25%  HDFC Life Insurance Co. Ltd. 0.23%	Tata Steel Ltd.	0.72%
Jubilant Foodworks Ltd0.57%Bharat Petroleum Corporation Ltd.0.51%Grasim Industries Ltd.0.51%Ashok Leyland Ltd0.48%Endurance Technologies Ltd.0.42%Industnd Bank Ltd.0.31%PVR Ltd.0.25%Voltas Ltd.0.25%HDFC Life Insurance Co. Ltd.0.23%	Hindalco Industries Ltd.	0.70%
Bharat Petroleum Corporation Ltd. 0.51% Grasim Industries Ltd. 0.51% Ashok Leyland Ltd 0.48% Endurance Technologies Ltd. 0.42% IndusInd Bank Ltd. 0.31% PVR Ltd. 0.25% Voltas Ltd. 0.25% HDFC Life Insurance Co. Ltd. 0.23%	Divis Laboratories Ltd.	0.64%
Grasim Industries Ltd. 0.51%  Ashok Leyland Ltd 0.48%  Endurance Technologies Ltd. 0.42%  IndusInd Bank Ltd. 0.31%  PVR Ltd. 0.25%  Voltas Ltd. 0.25%  HDFC Life Insurance Co. Ltd. 0.23%	Jubilant Foodworks Ltd	0.57%
Ashok Leyland Ltd 0.48% Endurance Technologies Ltd. 0.42% IndusInd Bank Ltd. 0.31% PVR Ltd. 0.25% Voltas Ltd. 0.25% HDFC Life Insurance Co. Ltd. 0.23%	Bharat Petroleum Corporation Ltd.	0.51%
Endurance Technologies Ltd.0.42%IndusInd Bank Ltd.0.31%PVR Ltd.0.25%Voltas Ltd.0.25%HDFC Life Insurance Co. Ltd.0.23%	Grasim Industries Ltd.	0.51%
IndusInd Bank Ltd. 0.31%  PVR Ltd. 0.25%  Voltas Ltd. 0.25%  HDFC Life Insurance Co. Ltd. 0.23%	Ashok Leyland Ltd	0.48%
PVR Ltd. 0.25%  Voltas Ltd. 0.25%  HDFC Life Insurance Co. Ltd. 0.23%	Endurance Technologies Ltd.	0.42%
Voltas Ltd. 0.25% HDFC Life Insurance Co. Ltd. 0.23%	IndusInd Bank Ltd.	0.31%
HDFC Life Insurance Co. Ltd. 0.23%	PVR Ltd.	0.25%
	Voltas Ltd.	0.25%
Bajaj Auto Ltd. 0.22%	HDFC Life Insurance Co. Ltd.	0.23%
	Bajaj Auto Ltd.	0.22%
Larsen & Toubro Infotech Ltd. 0.20%		0.20%
Kotak Mahindra Bank Ltd. 0.18%	Kotak Mahindra Bank Ltd.	0.18%
Cipla Ltd. 0.12%	Cipla Ltd.	0.12%





Security Name	Net Asset (%)
Goverment Securities	3.73%
07.62% Madhya Pradesh SDL 2026	2.38%
07.84% Tamil Nadu SDL 2026	1.35%
Corporate Bonds	0.48%
Indian Railway Finance Corporation Ltd	0.48%



ecurity Name	Net Asset (%
Equities	7.10%
Sun Pharmaceuticals Industries Ltd.	0.37%
Ultratech Cement Ltd.	0.37%
Mahindra & Mahindra Ltd.	0.34%
SBI Life Insurance Company Ltd.	0.30%
Bajaj Finance Ltd.	0.28%
Asian Paints Ltd.	0.27%
ITC Ltd.	0.26%
Tata Motors Ltd.	0.26%
Tata Consultancy Services Ltd.	0.24%
Kotak Mahindra Bank Ltd.	0.23%
PI Industries Ltd.	0.23%
Bajaj Finance Ltd.	0.22%
NTPC Ltd.	0.21%
Tech Mahindra Ltd.	0.21%
Titan Company Ltd.	0.20%
HCL Technologies Ltd.	0.20%
United Spirits Ltd.	0.19%
IndusInd Bank Ltd.	0.18%
Bharti Airtel Ltd.	0.18%
Navin Fluorine International Ltd.	0.17%
Page Industries Ltd.	0.17%
Bata India Ltd.	0.17%
Bharat Electronics Ltd.	0.16%
Britannia Industries Ltd.	0.16%
Brigade Enterprises Ltd.	0.14%
Dr Reddys Laboratories Ltd.	0.14%
Eicher Motors Ltd.	0.14%
Hindalco Industries Ltd.	0.13%
Tata Steel Ltd.	0.13%
Divis Laboratories Ltd.	0.12%
Jubilant Foodworks Ltd	0.10%
Ashok Leyland Ltd	0.09%
Bharat Petroleum Corporation Ltd.	0.09%
Endurance Technologies Ltd.	0.08%
Grasim Industries Ltd.	0.08%
PVR Ltd.	0.05%
Voltas Ltd.	0.05%
HDFC Life Insurance Co. Ltd.	0.04%
Avenue Supermarts Ltd.	0.04%
Bajaj Auto Ltd.	0.04%
Larsen & Toubro Infotech Ltd.	0.03%
Cipla Ltd.	0.02%
Samvardhana Motherson International Ltd.	0.01%
Mothersun Sumi Wiring India Ltd.  Goverment Securities	0.01% <b>5.19%</b>
07.80% Tamilnadu SDL 2032	1.36%
07.37% Tamil Nadu SDL 2026	1.35%
07.62% Madhya Pradesh SDL 2026	1.31%
07.38% Madhya Pradesh SDL 2026	1.09%
04.56% GOI 2023	0.08%
Corporate Bonds	0.47%
Reliance Capital Ltd.	0.47%

Piramal Capital & Housing Finance Ltd.





### Fund Annexure Details (Other Than Top 10 Securities)

ecurity Name	Net Asset (%
Equities	18.76%
Hindustan Unilever Ltd.	0.98%
Ultratech Cement Ltd.	0.96%
Mahindra & Mahindra Ltd.	0.90%
SBI Life Insurance Company Ltd.	0.76%
Asian Paints Ltd.	0.73%
Bajaj Finance Ltd.	0.71%
ITC Ltd.	0.69%
Kotak Mahindra Bank Ltd.	0.67%
Tata Motors Ltd.	0.64%
Tata Consultancy Services Ltd.	0.63%
PI Industries Ltd.	0.59%
Bajaj Finance Ltd.	0.59%
NTPC Ltd.	0.54%
Tech Mahindra Ltd.	0.53%
HCL Technologies Ltd.	0.51%
Titan Company Ltd.	0.50%
United Spirits Ltd.	0.50%
IndusInd Bank Ltd.	0.48%
Bharti Airtel Ltd.	0.48%
Navin Fluorine International Ltd.	0.44%
Page Industries Ltd.	0.44%
Bata India Ltd.	0.44%
Britannia Industries Ltd.	0.43%
Bharat Electronics Ltd.	0.42%
Dr Reddys Laboratories Ltd.	0.38%
Eicher Motors Ltd.	0.38%
Brigade Enterprises Ltd.	0.38%
Tata Steel Ltd.	0.36%
Hindalco Industries Ltd.	0.34%
Divis Laboratories Ltd.	0.31%
Jubilant Foodworks Ltd	0.28%
Grasim Industries Ltd.	0.26%
Bharat Petroleum Corporation Ltd.	0.25%
Ashok Leyland Ltd	0.24%
Endurance Technologies Ltd.	0.20%
Avenue Supermarts Ltd.	0.16%
PVR Ltd.	0.12%
Voltas Ltd.	0.12%
HDFC Life Insurance Co. Ltd.	0.11%
Larsen & Toubro Infotech Ltd.	0.10%
Bajaj Auto Ltd.	0.10%
Cipla Ltd.	0.06%
Samvardhana Motherson International Ltd.	0.03%
Mothersun Sumi Wiring India Ltd.	0.02%
Government Securities	5.94%
07.96% Maharashtra SDL 2026	1.34%
07.62% Madhya Pradesh SDL 2026	1.32%
07.37% Tamil Nadu SDL 2026	1.31%
07.80% Tamilnadu SDL 2032	1.19%
07.84% Tamil Nadu SDL 2026	0.78%
Corporate Bonds	0.08%

0.08%





Equities         35.69%           Maruri Szuki India Ltd.         1.79%           Hindustan Unilever Ltd.         1.77%           Sun Pharmaceuticals Industries Ltd.         1.77%           Ultratech Cement Ltd.         1.73%           Mahindra & Mahindra Ltd.         1.62%           Asian Paints Ltd.         1.03%           Bajoj Finance Ltd.         1.28%           SBI Life Insurance Company Ltd.         1.17%           Tata Motors Ltd.         1.17%           Tata Consultancy Services Ltd.         1.14%           Bajoj Finance Ltd.         1.07%           Pl Industries Ltd.         1.07%           ITC Ltd.         1.06%           NIPC Ltd.         0.98%           Tech Mahindra Ltd.         0.98%           Titan Company Ltd.         0.95%           United Spirits Ltd.         0.89%           Bhard Artel Ltd.         0.85%           Bota India Ltd.         0.85%           Broat India Ltd.         0.85%           Broat India Ltd.         0.79%           HCL Technologies Ltd.         0.79%           Bridannia Industries Ltd.         0.77%           Bridannia Industries Ltd.         0.69%           Bridancia Industries Ltd.	Security Name	Net Asset (%)
Hindustan Unitever Ltd.		
Sun Pharmaceuticals Industries Ltd.         1.77%           Ultratech Cement Ltd.         1.23%           Mahindra & Mahindra Ltd.         1.62%           Asian Paints Ltd.         1.28%           SBI Life Insurance Company Ltd.         1.28%           SBI Life Insurance Company Ltd.         1.17%           Iata Motors Ltd.         1.11%           Bajoj Finance Ltd.         1.07%           Pil Industries Ltd.         1.07%           ITC Ltd.         1.06%           NIPC Ltd.         0.98%           Tech Mahindra Ltd.         0.98%           Tech Mahindra Ltd.         0.98%           Tech Mahindra Ltd.         0.95%           Bharif Airel Ltd.         0.89%           Bharif Airel Ltd.         0.89%           Bharif Airel Ltd.         0.89%           Bota India Ltd.         0.89%           Bota India Ltd.         0.89%           Broge Industries Ltd.         0.79%           Page Industries Ltd.         0.79%           Britannia Industries Ltd.         0.79%           Britannia Industries Ltd.         0.69%           Eicher Motors Ltd.         0.69%           Eicher Motors Ltd.         0.69%           Icha Steel Ltd. <td< td=""><td>Maruti Suzuki India Ltd.</td><td>1.93%</td></td<>	Maruti Suzuki India Ltd.	1.93%
Ultratech Cement Etd.         1.73%           Mahindra & Mahindra Ltd.         1.62%           Asian Points Ltd.         1.30%           Bajaj Finance Ltd.         1.28%           Sil Life Insurance Company Ltd.         1.17%           Tata Motors Ltd.         1.17%           Tata Consultancy Services Ltd.         1.14%           Bajaj Finance Ltd.         1.07%           Pl Industries Ltd.         1.05%           NIPC Ltd.         0.96%           Tech Mahindra Ltd.         0.96%           Tech Mahindra Ltd.         0.95%           United Spirits Ltd.         0.95%           Brotal India Ltd.         0.89%           Brotal India Ltd.         0.89%           Brotal India Ltd.         0.89%           Brotal India Ltd.         0.89%           Brotal India Ltd.         0.79%           Page Industries Ltd.         0.79%           HCL Technologies Ltd.         0.79%           Bridancia Industries Ltd.         0.79%           Bridancia Industries Ltd.         0.69%           Bridancia Industries Ltd.         0.69%           Bridancia Industries Ltd.         0.69%           Bridancia Industries Ltd.         0.69%           Indusing Bank L	Hindustan Unilever Ltd.	1.77%
Mahindra & Mahindra Ltd.         1.2%           Asian Paints Ltd.         1.30%           Bajaj Finance Ltd.         1.28%           SBI Life Insurance Company Ltd.         1.17%           Iata Motors Ltd.         1.11%           Tata Consultancy Services Ltd.         1.10%           Bajaj Finance Ltd.         1.07%           Pl Industries Ltd.         1.07%           ITC Ltd.         1.06%           NIPC Ltd.         0.98%           Titan Company Ltd.         0.95%           United Spirits Ltd.         0.89%           Bhart Airlet Ltd.         0.89%           Bhart Airlet Ltd.         0.89%           Bata India Ltd.         0.89%           Britannia Industries Ltd.         0.79%           HCL Technologies Ltd.         0.79%           HCL Technologies Ltd.         0.79%           Britannia Industries Ltd.         0.76%           Britannia Industries Ltd.         0.76%           Britance Electronics Ltd.         0.69%           Dr Reddys Laboratories Ltd.         0.69%           Dr Reddys Laboratories Ltd.         0.69%           Tata Steel Ltd.         0.69%           Total Steel Ltd.         0.56%           Total Steel Ltd.	Sun Pharmaceuticals Industries Ltd.	1.77%
Asian Paints Ltd.         1.30%           Bajaj Finance Ltd.         1.28%           SBI Life Insurance Company Ltd.         1.28%           Tata Motors Ltd.         1.17%           Tata Consultancy Services Ltd.         1.107%           Bajaj Finance Ltd.         1.07%           PI Industries Ltd.         1.07%           ITC Ltd.         0.98%           NTPC Ltd.         0.98%           Tech Mahindra Ltd.         0.95%           United Spirits Ltd.         0.95%           United Spirits Ltd.         0.89%           Bharli Airle Ltd.         0.89%           Brata India Ltd.         0.89%           Brata India Ltd.         0.89%           Brata India Ltd.         0.89%           Brata India Ltd.         0.89%           Britannia Industries Ltd.         0.79%           Page Industries Ltd.         0.79%           Britannia Industries Ltd.         0.79%           Britannia Industries Ltd.         0.6%           Britannia Industries Ltd.         0.6%           Bridgade Enterprises Ltd.         0.6%           Bridgade Enterprises Ltd.         0.6%           Tota Steel Ltd.         0.6%           Industries Ltd.         0.5% <td>Ultratech Cement Ltd.</td> <td>1.73%</td>	Ultratech Cement Ltd.	1.73%
Bajaj Finance Itd.         1.28%           SBI Life Insurance Company Ltd.         1.28%           Tata Motors Ltd.         1.17%           Tata Consultancy Services Ltd.         1.14%           Bajaj Finance Ltd.         1.07%           PI Industries Ltd.         1.06%           NIPC Ltd.         0.98%           Tech Mahindra Ltd.         0.96%           Titan Company Ltd.         0.95%           United Spirits Ltd.         0.85%           Bharti Airtel Ltd.         0.85%           Bata India Ltd.         0.80%           Navin Fluorine International Ltd.         0.79%           Page Industries Ltd.         0.79%           HCL Technologies Ltd.         0.78%           Britannia Industries Ltd.         0.78%           Britannia Industries Ltd.         0.76%           Brigade Enterprises Ltd.         0.69%           Eicher Motors Ltd.         0.69%           Dr Reddys Laboratories Ltd.         0.69%           Industries Ltd.         0.65%           Industries Ltd.	Mahindra & Mahindra Ltd.	1.62%
SBI Life Insurance Company Ltd.         1.28%           Tata Motors Ltd.         1.17%           Tata Consultancy Services Ltd.         1.14%           Bajaj Finance Ltd.         1.07%           ITC Ltd.         1.06%           NTPC Ltd.         0.98%           Tech Mahindra Ltd.         0.95%           Titan Company Ltd.         0.95%           United Spirits Ltd.         0.85%           Bratal India Ltd.         0.79%           Page Industries Ltd.         0.78%           Britannia Industries Ltd.         0.78%           Britannia Industries Ltd.         0.76%           Brigade Enterprises Ltd.         0.69%           Eicher Motors Ltd.         0.69%           Dr Reddys Laboratories Ltd.         0.68%           Tata Steel Ltd.         0.64%           Industries Ltd.         0.65%           Industries Ltd.         0.56%           Industries Ltd.         0.46%	Asian Paints Ltd.	1.30%
Tata Motors Ltd.         1.17%           Tata Consultancy Services Ltd.         1.14%           Bajaj Finance Ltd.         1.07%           Pl Industries Ltd.         1.07%           ITC Ltd.         1.06%           NTPC Ltd.         0.98%           Tech Mahindra Ltd.         0.96%           Titan Company Ltd.         0.95%           United Spirits Ltd.         0.89%           Bharti Airlel Ltd.         0.89%           Bharti Airlel Ltd.         0.89%           Bata India Ltd.         0.89%           Bata India Ltd.         0.89%           Bata India Ltd.         0.89%           Brigate Enterofice Ltd.         0.79%           Page Industries Ltd.         0.79%           Brigate Enterofices Ltd.         0.79%           Brigate Enterprises Ltd.         0.69%           Brigate Enterprises Ltd.         0.69%           Brigate Enterprises Ltd.         0.69%           Brigate Enterprises Ltd.         0.69%           Ficher Motors Ltd.         0.69%           Ficher Motors Ltd.         0.69%           Tat Steel Ltd.         0.69%           Tat Steel Ltd.         0.69%           Tat Steel Ltd.         0.5%	Bajaj Finance Ltd.	1.28%
Tata Consultancy Services Ltd.         1.14%           Bajaj Finance Ltd.         1.07%           Pl Industries Ltd.         1.06%           NTPC Ltd.         0.98%           Tech Mahindra Ltd.         0.96%           Titan Company Ltd.         0.95%           United Spirits Ltd.         0.85%           Bharti Airtel Ltd.         0.85%           Bata India Ltd.         0.80%           Navin Fluorine International Ltd.         0.79%           Page Industries Ltd.         0.79%           HCL Technologies Ltd.         0.77%           Britannia Industries Ltd.         0.77%           Brigade Enterprises Ltd.         0.69%           Brigade Enterprises Ltd.         0.69%           Dr Reddys Laboratories Ltd.         0.69%           Dr Reddys Laboratories Ltd.         0.69%           Drivis Laboratories Ltd.         0.69%           Drivis Laboratories Ltd.         0.69%           Drivis Laboratories Ltd.         0.69%           Bharat Petroleum Corporation Ltd.         0.52%           Jubilant Foodworks Ltd         0.53%           Graim Industries Ltd.         0.46%           Bharat Petroleum Corporation Ltd.         0.45%           Kotak Mahindra Bank Ltd.	SBI Life Insurance Company Ltd.	1.28%
Bajaj Finance Ltd.         1.07%           Pl Industries Ltd.         1.07%           ITC Ltd.         1.06%           NIPC Ltd.         0.98%           Tech Mahindra Ltd.         0.95%           United Spirits Ltd.         0.85%           Bharti Airtel Ltd.         0.85%           Bata India Ltd.         0.80%           Navin Fluorine International Ltd.         0.79%           Page Industries Ltd.         0.79%           HCL Technologies Ltd.         0.78%           Britannia Industries Ltd.         0.76%           Brigade Enterprises Ltd.         0.76%           Brigade Enterprises Ltd.         0.69%           Dr Reddys Laboratories Ltd.         0.69%           Drivis Laboratories Ltd.         0.69%           Divis Laboratories Ltd.         0.69%           Industries Ltd.         0.59%           Bharat Petroleum Corporation Ltd.         0.59%           Kotak Mahindra Bank Ltd.         0.45%           Kotak Mahindra Bank Ltd.         0.45%	Tata Motors Ltd.	1.17%
PI Industries Ltd.         1.07%           ITC Ltd.         1.06%           NTPC Ltd.         0.98%           Tech Mahindra Ltd.         0.96%           Titan Company Ltd.         0.95%           United Spirits Ltd.         0.89%           Bharti Airtel Ltd.         0.89%           Bharti Airtel Ltd.         0.80%           Navin Fluorine International Ltd.         0.79%           Page Industries Ltd.         0.79%           HCL Technologies Ltd.         0.78%           Britannia Industries Ltd.         0.76%           Brigade Enterprises Ltd.         0.69%           Brigade Enterprises Ltd.         0.69%           Eicher Motors Ltd.         0.69%           Dr Reddys Laboratories Ltd.         0.69%           Tata Steel Ltd.         0.64%           Hindalco Industries Ltd.         0.63%           Divis Laboratories Ltd.         0.63%           Indusind Bank Ltd.         0.55%           Indusind Bank Ltd.         0.55%           Indusind Bank Ltd.         0.45%           Kotak Mahindra Ba	Tata Consultancy Services Ltd.	1.14%
ITC Ltd.         1.06%           NTPC Ltd.         0.98%           Tech Mahindra Ltd.         0.96%           Titan Company Ltd.         0.95%           United Spirits Ltd.         0.89%           Bharti Airtel Ltd.         0.85%           Bata India Ltd.         0.80%           Navin Fluorine International Ltd.         0.79%           Page Industries Ltd.         0.79%           Page Industries Ltd.         0.79%           Bridannia Industries Ltd.         0.79%           Bridande Enterprises Ltd.         0.69%           Brigade Enterprises Ltd.         0.69%           Bicher Mofors Ltd.         0.69%           Dr Reddys Laboratories Ltd.         0.69%           Dr Reddys Laboratories Ltd.         0.68%           Industries Ltd.         0.63%           Divis Laboratories Ltd.         0.63%           Industries Ltd.         0.55%           Industries Ltd.         0.55%           Industries Ltd.         0.55%           Industries Ltd.         0.55%           Industries Ltd.         0.46%           Bharat Petroleum Corporation Ltd.         0.45%           Kotak Mahindra Bank Ltd.         0.45%           Kotak Mahindra Bank Ltd.	Bajaj Finance Ltd.	1.07%
NTPC Ltd.         0.98%           Tech Mahindra Ltd.         0.96%           Titan Company Ltd.         0.95%           United Spirits Ltd.         0.89%           Bharti Airtel Ltd.         0.85%           Bata India Ltd.         0.80%           Navin Fluorine International Ltd.         0.79%           Page Industries Ltd.         0.79%           HCL Technologies Ltd.         0.79%           Britannia Industries Ltd.         0.77%           Briantia Electronics Ltd.         0.76%           Brigade Enterprises Ltd.         0.69%           Eicher Motors Ltd.         0.69%           Dr Reddys Laboratories Ltd.         0.68%           Tata Steel Ltd.         0.68%           Tata Steel Ltd.         0.68%           Industries Ltd.         0.63%           Divis Laboratories Ltd.         0.56%           Industria Bank Ltd.         0.55%           Industries Ltd.         0.51%           Grasim Industries Ltd.         0.45%           Kotak Mahindra Bank Ltd.         0.45%           Kotak Mahindra Bank Ltd.         0.45%           Kotak Mahindra Bank Ltd.         0.22%           Voltas Ltd.         0.22%           HDFC Life Insurance Co. Lt	PI Industries Ltd.	1.07%
Tech Mahindra Ltd.         0.96%           Titan Company Ltd.         0.95%           United Spirits Ltd.         0.89%           Bharti Airtel Ltd.         0.85%           Bata India Ltd.         0.80%           Navin Fluorine International Ltd.         0.79%           Page Industries Ltd.         0.79%           HCL Technologies Ltd.         0.76%           Britannia Industries Ltd.         0.76%           Brigade Enterprises Ltd.         0.69%           Brigade Enterprises Ltd.         0.69%           Eicher Motors Ltd.         0.69%           Dr Reddys Laboratories Ltd.         0.68%           Tata Steel Ltd.         0.64%           Hindalco Industries Ltd.         0.63%           Divis Laboratories Ltd.         0.63%           Industrial Bank Ltd.         0.55%           Industries Ltd.         0.55%           Industries Ltd.         0.55%           Bharat Petroleum Corporation Ltd.         0.45%           Kotak Mahindra Bank Ltd.         0.45%           Ashok Leyland Ltd         0.45%           Kotak Mahindra Bank Ltd.         0.45%           Kotak Mahindra Bank Ltd.         0.22%           Voltas Ltd.         0.22% <t< td=""><td>ITC Ltd.</td><td>1.06%</td></t<>	ITC Ltd.	1.06%
Titan Company Ltd.         0.95%           United Spirits Ltd.         0.89%           Bharti Airtel Ltd.         0.85%           Bata India Ltd.         0.80%           Navin Fluorine International Ltd.         0.79%           Page Industries Ltd.         0.79%           HCL Technologies Ltd.         0.78%           Britannia Industries Ltd.         0.75%           Brigade Enterprises Ltd.         0.69%           Brigade Enterprises Ltd.         0.69%           Eicher Motors Ltd.         0.69%           Dr Reddys Laboratories Ltd.         0.68%           Tata Steel Ltd.         0.64%           Hindalco Industries Ltd.         0.63%           Divis Laboratories Ltd.         0.65%           Industria Bank Ltd.         0.56%           Industria Petroleum Corporation Ltd.         0.45%           Kotak Mahindra Bank Ltd.         0.45%           Ashok Leyland Ltd         0.45%           Kotak Mahindra Bank Ltd.         0.45%           Ashok Leyland Ltd         0.22%           Voltas Ltd.         0.22%           Voltas Ltd.         0.29%           Bajc Juto Ltd.         0.17%           Larsen & Toubro Infotech Ltd.         0.17%           <	NTPC Ltd.	0.98%
Titan Company Ltd.         0.95%           United Spirits Ltd.         0.89%           Bharti Airtel Ltd.         0.85%           Bata India Ltd.         0.80%           Navin Fluorine International Ltd.         0.79%           Page Industries Ltd.         0.79%           HCL Technologies Ltd.         0.78%           Britannia Industries Ltd.         0.75%           Brigade Enterprises Ltd.         0.69%           Brigade Enterprises Ltd.         0.69%           Eicher Motors Ltd.         0.69%           Dr Reddys Laboratories Ltd.         0.68%           Tata Steel Ltd.         0.64%           Hindalco Industries Ltd.         0.63%           Divis Laboratories Ltd.         0.65%           Industria Bank Ltd.         0.56%           Industria Petroleum Corporation Ltd.         0.45%           Kotak Mahindra Bank Ltd.         0.45%           Ashok Leyland Ltd         0.45%           Kotak Mahindra Bank Ltd.         0.45%           Ashok Leyland Ltd         0.22%           Voltas Ltd.         0.22%           Voltas Ltd.         0.29%           Bajc Juto Ltd.         0.17%           Larsen & Toubro Infotech Ltd.         0.17%           <	Tech Mahindra Ltd.	0.96%
United Spirits Ltd.         0.89%           Bharti Airtel Ltd.         0.85%           Bata India Ltd.         0.80%           Navin Fluorine International Ltd.         0.79%           Page Industries Ltd.         0.79%           HCL Technologies Ltd.         0.78%           Britannia Industries Ltd.         0.76%           Brigade Enterprises Ltd.         0.69%           Eicher Motors Ltd.         0.69%           Dr Reddys Laboratories Ltd.         0.68%           Tata Steel Ltd.         0.64%           Hindalco Industries Ltd.         0.63%           Divis Laboratories Ltd.         0.56%           IndusInd Bank Ltd.         0.55%           IndusInd Bank Ltd.         0.51%           Grasim Industries Ltd.         0.45%           Bharat Petroleum Corporation Ltd.         0.45%           Kotak Mahindra Bank Ltd.         0.45%           Ashok Leyland Ltd         0.45%           Endurance Technologies Ltd.         0.22%           Voltas Ltd.         0.22%           HDFC Life Insurance Co. Ltd.         0.22%           Bajaj Auto Ltd.         0.17%           Larsen & Toubro Infotech Ltd.         0.17%           Goverment Securities         0.53%		
Bharti Airtel Ltd.         0.80%           Bata India Ltd.         0.80%           Navin Fluorine International Ltd.         0.79%           Page Industries Ltd.         0.79%           HCL Technologies Ltd.         0.78%           Britannia Industries Ltd.         0.77%           Bharat Electronics Ltd.         0.69%           Brigade Enterprises Ltd.         0.69%           Eicher Motors Ltd.         0.69%           Dr Reddys Laboratories Ltd.         0.68%           Tata Steel Ltd.         0.64%           Hindalco Industries Ltd.         0.63%           Divis Laboratories Ltd.         0.56%           IndusInd Bank Ltd.         0.55%           IndusInd Bank Ltd.         0.51%           Grasim Industries Ltd.         0.45%           Bharat Petroleum Corporation Ltd.         0.45%           Kotak Mahindra Bank Ltd.         0.45%           Ashok Leyland Ltd         0.42%           Endurance Technologies Ltd.         0.22%           Voltas Ltd.         0.22%           Voltas Ltd.         0.22%           Voltas Ltd.         0.22%           Bajaj Auto Ltd.         0.17%           Larsen & Toubro Infotech Ltd.         0.11%           G		
Bata India Ltd.         0.80%           Navin Fluorine International Ltd.         0.79%           Page Industries Ltd.         0.79%           HCL Technologies Ltd.         0.78%           Britannia Industries Ltd.         0.77%           Bharat Electronics Ltd.         0.69%           Brigade Enterprises Ltd.         0.69%           Eicher Motors Ltd.         0.69%           Dr Reddys Laboratories Ltd.         0.68%           Tata Steel Ltd.         0.68%           Hindalco Industries Ltd.         0.63%           Divis Laboratories Ltd.         0.56%           Industrial Bank Ltd.         0.52%           Jubilant Foodworks Ltd         0.51%           Grasim Industries Ltd.         0.46%           Bharat Petroleum Corporation Ltd.         0.45%           Kotak Mahindra Bank Ltd.         0.45%           Ashok Leyland Ltd         0.42%           Endurance Technologies Ltd.         0.22%           Voltas Ltd.         0.22%           Voltas Ltd.         0.22%           HDFC Life Insurance Co. Ltd.         0.29%           Bajaj Auto Ltd.         0.17%           Cipla Ltd.         0.11%           Goverment Securities         0.53%		
Navin Fluorine International Ltd.         0.79%           Page Industries Ltd.         0.79%           HCL Technologies Ltd.         0.78%           Britannia Industries Ltd.         0.77%           Bharat Electronics Ltd.         0.69%           Brigade Enterprises Ltd.         0.69%           Eicher Motors Ltd.         0.69%           Dr Reddys Laboratories Ltd.         0.69%           Tata Steel Ltd.         0.69%           Hindalco Industries Ltd.         0.69%           Divis Laboratories Ltd.         0.69%           Industrial Bank Ltd.         0.59%           Jubilant Foodworks Ltd         0.59%           Grasim Industries Ltd.         0.46%           Bharat Petroleum Corporation Ltd.         0.45%           Kotak Mahindra Bank Ltd.         0.45%           Ashok Leyland Ltd         0.45%           Endurance Technologies Ltd.         0.37%           PVR Ltd.         0.22%           Voltas Ltd.         0.22%           HDFC Life Insurance Co. Ltd.         0.29%           Bajaj Auto Ltd.         0.17%           Larsen & Toubro Infotech Ltd.         0.11%           Governent Securities         0.53%           07.37% Tamil Nadu SDL 2026         0.53%	Bata India Ltd.	
Page Industries Ltd.         0.79%           HCL Technologies Ltd.         0.78%           Britannia Industries Ltd.         0.77%           Bharat Electronics Ltd.         0.76%           Brigade Enterprises Ltd.         0.69%           Eicher Motors Ltd.         0.69%           Dr Reddys Laboratories Ltd.         0.68%           Tata Steel Ltd.         0.63%           Hindalco Industries Ltd.         0.63%           Divis Laboratories Ltd.         0.56%           Industria Bank Ltd.         0.52%           Jubilant Foodworks Ltd         0.51%           Grasim Industries Ltd.         0.46%           Bharat Petroleum Corporation Ltd.         0.45%           Kotak Mahindra Bank Ltd.         0.45%           Ashok Leyland Ltd         0.45%           Endurance Technologies Ltd.         0.37%           PVR Ltd.         0.22%           Voltas Ltd.         0.20%           Bajaj Auto Ltd.         0.19%           Larsen & Toubro Infotech Ltd.         0.17%           Cipla Ltd.         0.11%           Governent Securities         0.53%           07.37% Tamil Nadu SDL 2026         0.53%           07.84% Tamil Nadu SDL 2026         0.53%		
HCL Technologies Ltd.       0.78%         Britannia Industries Ltd.       0.77%         Bharat Electronics Ltd.       0.69%         Brigade Enterprises Ltd.       0.69%         Eicher Motors Ltd.       0.68%         Dr Reddys Laboratories Ltd.       0.68%         Tata Steel Ltd.       0.64%         Hindalco Industries Ltd.       0.63%         Divis Laboratories Ltd.       0.56%         IndusInd Bank Ltd.       0.52%         Jubilant Foodworks Ltd       0.51%         Grasim Industries Ltd.       0.46%         Bharat Petroleum Corporation Ltd.       0.45%         Kotak Mahindra Bank Ltd.       0.45%         Ashok Leyland Ltd       0.42%         Endurance Technologies Ltd.       0.22%         Voltas Ltd.       0.22%         HDFC Life Insurance Co. Ltd.       0.20%         Bajaj Auto Ltd.       0.17%         Larsen & Toubro Infotech Ltd.       0.17%         Cipla Ltd.       0.11%         Goverment Securities       1.38%         07.62% Madhya Pradesh SDL 2026       0.53%         07.37% Tamil Nadu SDL 2026       0.53%         07.84% Tamil Nadu SDL 2026       0.32%         Corporate Bonds       0.21% <td>Page Industries Ltd.</td> <td></td>	Page Industries Ltd.	
Britannia Industries Ltd.         0.77%           Bharat Electronics Ltd.         0.76%           Brigade Enterprises Ltd.         0.69%           Eicher Motors Ltd.         0.69%           Dr Reddys Laboratories Ltd.         0.68%           Tata Steel Ltd.         0.64%           Hindalco Industries Ltd.         0.63%           Divis Laboratories Ltd.         0.56%           Industnd Bank Ltd.         0.52%           Jubilant Foodworks Ltd         0.51%           Grasim Industries Ltd.         0.46%           Bharat Petroleum Corporation Ltd.         0.45%           Kotak Mahindra Bank Ltd.         0.45%           Ashok Leyland Ltd         0.42%           Endurance Technologies Ltd.         0.37%           PVR Ltd.         0.22%           Voltas Ltd.         0.22%           HDFC Life Insurance Co. Ltd.         0.22%           Bajaj Auto Ltd.         0.19%           Larsen & Toubro Infotech Ltd.         0.11%           Goverment Securities         1.38%           07.62% Madhya Pradesh SDL 2026         0.53%           07.37% Tamil Nadu SDL 2026         0.53%           07.84% Tamil Nadu SDL 2026         0.32%           Corporate Bonds         0.21%	-	
Bharat Electronics Ltd.       0.76%         Brigade Enterprises Ltd.       0.69%         Eicher Motors Ltd.       0.69%         Dr Reddys Laboratories Ltd.       0.68%         Tata Steel Ltd.       0.64%         Hindalco Industries Ltd.       0.63%         Divis Laboratories Ltd.       0.56%         IndusInd Bank Ltd.       0.52%         Jubilant Foodworks Ltd       0.51%         Grasim Industries Ltd.       0.46%         Bharat Petroleum Corporation Ltd.       0.45%         Kotak Mahindra Bank Ltd.       0.45%         Ashok Leyland Ltd       0.45%         Endurance Technologies Ltd.       0.37%         PVR Ltd.       0.22%         Voltas Ltd.       0.22%         HDFC Life Insurance Co. Ltd.       0.20%         Bajaj Auto Ltd.       0.17%         Larsen & Toubro Infotech Ltd.       0.11%         Goverment Securities       1.38%         07.62% Madhya Pradesh SDL 2026       0.53%         07.37% Tamil Nadu SDL 2026       0.53%         07.84% Tamil Nadu SDL 2026       0.53%         07.84% Tamil Nadu SDL 2026       0.32%	-	
Brigade Enterprises Ltd.       0.69%         Eicher Motors Ltd.       0.69%         Dr Reddys Laboratories Ltd.       0.68%         Tata Steel Ltd.       0.64%         Hindalco Industries Ltd.       0.63%         Divis Laboratories Ltd.       0.56%         IndusInd Bank Ltd.       0.52%         Jubilant Foodworks Ltd       0.51%         Grasim Industries Ltd.       0.46%         Bharat Petroleum Corporation Ltd.       0.45%         Kotak Mahindra Bank Ltd.       0.45%         Ashok Leyland Ltd       0.45%         Endurance Technologies Ltd.       0.37%         PVR Ltd.       0.22%         Voltas Ltd.       0.22%         HDFC Life Insurance Co. Ltd.       0.20%         Bajaj Auto Ltd.       0.11%         Cipla Ltd.       0.11%         Goverment Securities       1.38%         07.62% Madhya Pradesh SDL 2026       0.53%         07.37% Tamil Nadu SDL 2026       0.53%         07.84% Tamil Nadu SDL 2026       0.32%         Corporate Bonds       0.21%		
Eicher Motors Ltd.       0.69%         Dr Reddys Laboratories Ltd.       0.68%         Tata Steel Ltd.       0.64%         Hindalco Industries Ltd.       0.5%         Divis Laboratories Ltd.       0.56%         IndusInd Bank Ltd.       0.52%         Jubilant Foodworks Ltd       0.51%         Grasim Industries Ltd.       0.46%         Bharat Petroleum Corporation Ltd.       0.45%         Kotak Mahindra Bank Ltd.       0.45%         Ashok Leyland Ltd       0.42%         Endurance Technologies Ltd.       0.37%         PVR Ltd.       0.22%         Voltas Ltd.       0.20%         Bajaj Auto Ltd.       0.17%         Cipla Ltd.       0.11%         Goverment Securities       1.38%         07.62% Madhya Pradesh SDL 2026       0.53%         07.84% Tamil Nadu SDL 2026       0.53%         07.84% Tamil Nadu SDL 2026       0.32%         Corporate Bonds       0.21%		
Dr Reddys Laboratories Ltd.       0.68%         Tata Steel Ltd.       0.64%         Hindalco Industries Ltd.       0.5%         Divis Laboratories Ltd.       0.56%         IndusInd Bank Ltd.       0.52%         Jubilant Foodworks Ltd       0.51%         Grasim Industries Ltd.       0.46%         Bharat Petroleum Corporation Ltd.       0.45%         Kotak Mahindra Bank Ltd.       0.45%         Ashok Leyland Ltd       0.42%         Endurance Technologies Ltd.       0.37%         PVR Ltd.       0.22%         Voltas Ltd.       0.20%         Bajaj Auto Ltd.       0.11%         Cipla Ltd.       0.11%         Goverment Securities       1.38%         07.62% Madhya Pradesh SDL 2026       0.53%         07.84% Tamil Nadu SDL 2026       0.53%         07.84% Tamil Nadu SDL 2026       0.32%         Corporate Bonds       0.21%		2121,72
Tata Steel Ltd.       0.64%         Hindalco Industries Ltd.       0.63%         Divis Laboratories Ltd.       0.56%         IndusInd Bank Ltd.       0.52%         Jubilant Foodworks Ltd       0.51%         Grasim Industries Ltd.       0.46%         Bharat Petroleum Corporation Ltd.       0.45%         Kotak Mahindra Bank Ltd.       0.45%         Ashok Leyland Ltd       0.42%         Endurance Technologies Ltd.       0.37%         PVR Ltd.       0.22%         Voltas Ltd.       0.22%         HDFC Life Insurance Co. Ltd.       0.20%         Bajaj Auto Ltd.       0.11%         Cipla Ltd.       0.11%         Goverment Securities       1.38%         07.62% Madhya Pradesh SDL 2026       0.53%         07.37% Tamil Nadu SDL 2026       0.53%         07.84% Tamil Nadu SDL 2026       0.32%         Corporate Bonds       0.21%		
Hindalco Industries Ltd.       0.63%         Divis Laboratories Ltd.       0.56%         IndusInd Bank Ltd.       0.52%         Jubilant Foodworks Ltd       0.51%         Grasim Industries Ltd.       0.46%         Bharat Petroleum Corporation Ltd.       0.45%         Kotak Mahindra Bank Ltd.       0.45%         Ashok Leyland Ltd       0.42%         Endurance Technologies Ltd.       0.37%         PVR Ltd.       0.22%         Voltas Ltd.       0.22%         HDFC Life Insurance Co. Ltd.       0.20%         Bajaj Auto Ltd.       0.11%         Cipla Ltd.       0.11%         Goverment Securities       1.38%         07.62% Madhya Pradesh SDL 2026       0.53%         07.37% Tamil Nadu SDL 2026       0.53%         07.84% Tamil Nadu SDL 2026       0.32%         Corporate Bonds       0.21%		
Divis Laboratories Ltd.       0.56%         IndusInd Bank Ltd.       0.52%         Jubilant Foodworks Ltd       0.51%         Grasim Industries Ltd.       0.46%         Bharat Petroleum Corporation Ltd.       0.45%         Kotak Mahindra Bank Ltd.       0.45%         Ashok Leyland Ltd       0.42%         Endurance Technologies Ltd.       0.37%         PVR Ltd.       0.22%         Voltas Ltd.       0.22%         HDFC Life Insurance Co. Ltd.       0.20%         Bajaj Auto Ltd.       0.17%         Larsen & Toubro Infotech Ltd.       0.17%         Cipla Ltd.       0.11%         Goverment Securities       1.38%         07.62% Madhya Pradesh SDL 2026       0.53%         07.37% Tamil Nadu SDL 2026       0.53%         07.84% Tamil Nadu SDL 2026       0.53%         Corporate Bonds       0.21%		
IndusInd Bank Ltd.       0.52%         Jubilant Foodworks Ltd       0.51%         Grasim Industries Ltd.       0.46%         Bharat Petroleum Corporation Ltd.       0.45%         Kotak Mahindra Bank Ltd.       0.45%         Ashok Leyland Ltd       0.42%         Endurance Technologies Ltd.       0.37%         PVR Ltd.       0.22%         Voltas Ltd.       0.22%         HDFC Life Insurance Co. Ltd.       0.20%         Bajaj Auto Ltd.       0.17%         Larsen & Toubro Infotech Ltd.       0.17%         Cipla Ltd.       0.11%         Goverment Securities       1.38%         07.62% Madhya Pradesh SDL 2026       0.53%         07.37% Tamil Nadu SDL 2026       0.53%         07.84% Tamil Nadu SDL 2026       0.32%         Corporate Bonds       0.21%		
Jubilant Foodworks Ltd       0.51%         Grasim Industries Ltd.       0.46%         Bharat Petroleum Corporation Ltd.       0.45%         Kotak Mahindra Bank Ltd.       0.45%         Ashok Leyland Ltd       0.42%         Endurance Technologies Ltd.       0.37%         PVR Ltd.       0.22%         Voltas Ltd.       0.22%         HDFC Life Insurance Co. Ltd.       0.20%         Bajaj Auto Ltd.       0.19%         Larsen & Toubro Infotech Ltd.       0.17%         Cipla Ltd.       0.11%         Goverment Securities       1.38%         07.62% Madhya Pradesh SDL 2026       0.53%         07.37% Tamil Nadu SDL 2026       0.53%         07.84% Tamil Nadu SDL 2026       0.32%         Corporate Bonds       0.21%		
Grasim Industries Ltd.       0.46%         Bharat Petroleum Corporation Ltd.       0.45%         Kotak Mahindra Bank Ltd.       0.45%         Ashok Leyland Ltd       0.42%         Endurance Technologies Ltd.       0.37%         PVR Ltd.       0.22%         Voltas Ltd.       0.22%         HDFC Life Insurance Co. Ltd.       0.20%         Bajaj Auto Ltd.       0.19%         Larsen & Toubro Infotech Ltd.       0.17%         Cipla Ltd.       0.11%         Goverment Securities       1.38%         07.62% Madhya Pradesh SDL 2026       0.53%         07.37% Tamil Nadu SDL 2026       0.53%         07.84% Tamil Nadu SDL 2026       0.32%         Corporate Bonds       0.21%		
Bharat Petroleum Corporation Ltd.       0.45%         Kotak Mahindra Bank Ltd.       0.45%         Ashok Leyland Ltd       0.42%         Endurance Technologies Ltd.       0.37%         PVR Ltd.       0.22%         Voltas Ltd.       0.22%         HDFC Life Insurance Co. Ltd.       0.20%         Bajaj Auto Ltd.       0.19%         Larsen & Toubro Infotech Ltd.       0.17%         Cipla Ltd.       0.11%         Goverment Securities       1.38%         07.62% Madhya Pradesh SDL 2026       0.53%         07.37% Tamil Nadu SDL 2026       0.53%         07.84% Tamil Nadu SDL 2026       0.32%         Corporate Bonds       0.21%		
Kotak Mahindra Bank Ltd.       0.45%         Ashok Leyland Ltd       0.42%         Endurance Technologies Ltd.       0.37%         PVR Ltd.       0.22%         Voltas Ltd.       0.22%         HDFC Life Insurance Co. Ltd.       0.20%         Bajaj Auto Ltd.       0.19%         Larsen & Toubro Infotech Ltd.       0.17%         Cipla Ltd.       0.11%         Goverment Securities       1.38%         07.62% Madhya Pradesh SDL 2026       0.53%         07.37% Tamil Nadu SDL 2026       0.53%         07.84% Tamil Nadu SDL 2026       0.32%         Corporate Bonds       0.21%		
Ashok Leyland Ltd       0.42%         Endurance Technologies Ltd.       0.37%         PVR Ltd.       0.22%         Voltas Ltd.       0.22%         HDFC Life Insurance Co. Ltd.       0.20%         Bajaj Auto Ltd.       0.19%         Larsen & Toubro Infotech Ltd.       0.17%         Cipla Ltd.       0.11%         Goverment Securities       1.38%         07.62% Madhya Pradesh SDL 2026       0.53%         07.37% Tamil Nadu SDL 2026       0.53%         07.84% Tamil Nadu SDL 2026       0.32%         Corporate Bonds       0.21%	·	
Endurance Technologies Ltd. 0.37%  PVR Ltd. 0.22%  Voltas Ltd. 0.22%  HDFC Life Insurance Co. Ltd. 0.20%  Bajaj Auto Ltd. 0.19%  Larsen & Toubro Infotech Ltd. 0.17%  Cipla Ltd. 0.11%  Goverment Securities 1.38%  07.62% Madhya Pradesh SDL 2026 0.53%  07.37% Tamil Nadu SDL 2026 0.53%  07.84% Tamil Nadu SDL 2026 0.32%  Corporate Bonds 0.21%		
PVR Ltd.       0.22%         Voltas Ltd.       0.22%         HDFC Life Insurance Co. Ltd.       0.20%         Bajaj Auto Ltd.       0.19%         Larsen & Toubro Infotech Ltd.       0.17%         Cipla Ltd.       0.11%         Goverment Securities       1.38%         07.62% Madhya Pradesh SDL 2026       0.53%         07.37% Tamil Nadu SDL 2026       0.53%         07.84% Tamil Nadu SDL 2026       0.32%         Corporate Bonds       0.21%		
Voltas Ltd.       0.22%         HDFC Life Insurance Co. Ltd.       0.20%         Bajaj Auto Ltd.       0.19%         Larsen & Toubro Infotech Ltd.       0.17%         Cipla Ltd.       0.11%         Goverment Securities       1.38%         07.62% Madhya Pradesh SDL 2026       0.53%         07.37% Tamil Nadu SDL 2026       0.53%         07.84% Tamil Nadu SDL 2026       0.32%         Corporate Bonds       0.21%	-	
HDFC Life Insurance Co. Ltd.       0.20%         Bajaj Auto Ltd.       0.19%         Larsen & Toubro Infotech Ltd.       0.17%         Cipla Ltd.       0.11%         Goverment Securities       1.38%         07.62% Madhya Pradesh SDL 2026       0.53%         07.37% Tamil Nadu SDL 2026       0.53%         07.84% Tamil Nadu SDL 2026       0.32%         Corporate Bonds       0.21%		
Bajaj Auto Ltd.       0.19%         Larsen & Toubro Infotech Ltd.       0.17%         Cipla Ltd.       0.11%         Goverment Securities       1.38%         07.62% Madhya Pradesh SDL 2026       0.53%         07.37% Tamil Nadu SDL 2026       0.53%         07.84% Tamil Nadu SDL 2026       0.32%         Corporate Bonds       0.21%		
Larsen & Toubro Infotech Ltd.       0.17%         Cipla Ltd.       0.11%         Goverment Securities       1.38%         07.62% Madhya Pradesh SDL 2026       0.53%         07.37% Tamil Nadu SDL 2026       0.53%         07.84% Tamil Nadu SDL 2026       0.32%         Corporate Bonds       0.21%		
Cipla Ltd.       0.11%         Goverment Securities       1.38%         07.62% Madhya Pradesh SDL 2026       0.53%         07.37% Tamil Nadu SDL 2026       0.53%         07.84% Tamil Nadu SDL 2026       0.32%         Corporate Bonds       0.21%		
Goverment Securities         1.38%           07.62% Madhya Pradesh SDL 2026         0.53%           07.37% Tamil Nadu SDL 2026         0.53%           07.84% Tamil Nadu SDL 2026         0.32%           Corporate Bonds         0.21%		
07.62% Madhya Pradesh SDL 2026       0.53%         07.37% Tamil Nadu SDL 2026       0.53%         07.84% Tamil Nadu SDL 2026       0.32%         Corporate Bonds       0.21%		
07.37% Tamil Nadu SDL 2026       0.53%         07.84% Tamil Nadu SDL 2026       0.32%         Corporate Bonds       0.21%		
07.84% Tamil Nadu SDL 2026       0.32%         Corporate Bonds       0.21%		
Corporate Bonds 0.21%	07.84% Tamil Nadu SDL 2026	
	Corporate Bonds	
U.10/0	NABARD	0.18%
Piramal Capital & Housing Finance Ltd. 0.03%	Piramal Capital & Housing Finance Ltd.	





Security Name	Net Asset (%)
Equities	45.88%
Nippon India Mutual Fund	2.49%
Sun Pharmaceuticals Industries Ltd.	2.33%
Hindustan Unilever Ltd.	2.30%
Ultratech Cement Ltd.	2.16%
Mahindra & Mahindra Ltd.	2.13%
Asian Paints Ltd.	1.71%
Bajaj Finance Ltd.	1.67%
SBI Life Insurance Company Ltd.	1.67%
Nippon India Mutual Fund	1.50%
Tata Motors Ltd.	1.49%
Bajaj Finance Ltd.	1.40%
ITC Ltd.	1.39%
PI Industries Ltd.	1.36%
NTPC Ltd.	1.23%
United Spirits Ltd.	1.17%
Tech Mahindra Ltd.	1.13%
Bharti Airtel Ltd.	1.12%
Bata India Ltd.	1.05%
Titan Company Ltd.	1.05%
Britannia Industries Ltd.	1.02%
Navin Fluorine International Ltd.	1.01%
Page Industries Ltd.	1.01%
Bharat Electronics Ltd.	0.96%
Brigade Enterprises Ltd.	0.90%
Eicher Motors Ltd.	0.90%
Dr Reddys Laboratories Ltd.	0.87%
HCL Technologies Ltd.	0.85%
Tata Steel Ltd.	0.84%
Tata Consultancy Services Ltd.	0.82%
Hindalco Industries Ltd.	0.76%
Divis Laboratories Ltd.	0.68%
Jubilant Foodworks Ltd	0.65%
Bharat Petroleum Corporation Ltd.	0.60%
Ashok Leyland Ltd	0.57%
Grasim Industries Ltd.	0.57%
Endurance Technologies Ltd.	0.48%
IndusInd Bank Ltd.	0.40%
PVR Ltd.	0.29%
Voltas Ltd.	0.29%
HDFC Life Insurance Co. Ltd.	0.26%
Bajaj Auto Ltd.	0.23%
Larsen & Toubro Infotech Ltd.	0.23%
Kotak Mahindra Bank Ltd.	0.20%
Cipla Ltd.	0.14%
- <sub>1</sub> <del> </del>	0.1 1/0





ecurity Name	Net Asset (%)
Equities	43.41%
Maruti Suzuki India Ltd.	2.57%
Sun Pharmaceuticals Industries Ltd.	2.34%
ITC Ltd.	2.29%
State Bank of India	2.29%
Ultratech Cement Ltd.	2.27%
Mahindra & Mahindra Ltd.	2.16%
Asian Paints Ltd.	2.01%
Tata Motors Ltd.	1.80%
SBI Life Insurance Company Ltd.	1.70%
Bajaj Finance Ltd.	1.59%
Bharti Airtel Ltd.	1.43%
Bajaj Finance Ltd.	1.42%
Titan Company Ltd.	1.39%
Nippon India Mutual Fund	1.37%
NTPC Ltd.	1.27%
HCL Technologies Ltd.	1.14%
Tata Consultancy Services Ltd.	1.14%
Tech Mahindra Ltd.	1.10%
Bajaj Auto Ltd.	1.04%
Britannia Industries Ltd.	1.03%
Dr Reddys Laboratories Ltd.	0.98%
Eicher Motors Ltd.	0.92%
Grasim Industries Ltd.	0.90%
Hindalco Industries Ltd.	0.87%
Tata Steel Ltd.	0.85%
Divis Laboratories Ltd.	0.73%
Tata Consumer Products Ltd.	0.63%
Bharat Petroleum Corporation Ltd.	0.60%
UPL Ltd.	0.56%
Adani Ports and Special Economic Zone Ltd.	0.54%
Hero MotoCorp Ltd.	0.49%
IndusInd Bank Ltd.	0.48%
HDFC Life Insurance Co. Ltd.	0.37%
JSW Steel Ltd.	0.33%
Nestle India Ltd.	0.23%
Kotak Mahindra Bank Ltd.	0.19%
Apollo Hospitals Enterprise Ltd.	0.15%
Cipla Ltd.	0.14%
Oil & Natural Gas Corpn Ltd.	0.10%

## Pension Unit Linked Pension Secure Fund

ULIF00803/03/2005PNSNSECURE122

July 2022



ecurity Name	Net Asset (%
Equities	7.53%
Sun Pharmaceuticals Industries Ltd.	0.40%
Ultratech Cement Ltd.	0.39%
Mahindra & Mahindra Ltd.	0.36%
SBI Life Insurance Company Ltd.	0.31%
Asian Paints Ltd.	0.29%
Bajaj Finance Ltd.	0.29%
ITC Ltd.	0.28%
Kotak Mahindra Bank Ltd.	0.27%
Tata Motors Ltd.	0.27%
Tata Consultancy Services Ltd.	0.26%
Bajaj Finance Ltd.	0.24%
PI Industries Ltd.	0.24%
NTPC Ltd.	0.22%
Tech Mahindra Ltd.	0.21%
HCL Technologies Ltd.	0.20%
United Spirits Ltd.	0.20%
Bharti Airtel Ltd.	0.19%
IndusInd Bank Ltd.	0.19%
Titan Company Ltd.	0.19%
Bata India Ltd.	0.18%
Navin Fluorine International Ltd.	0.18%
Bharat Electronics Ltd.	0.17%
Britannia Industries Ltd.	0.17%
Page Industries Ltd.	0.16%
Brigade Enterprises Ltd.	0.15%
Dr Reddys Laboratories Ltd.	0.15%
Eicher Motors Ltd.	0.15%
Hindalco Industries Ltd.	0.14%
Tata Steel Ltd.	0.14%
Divis Laboratories Ltd.	0.13%
Jubilant Foodworks Ltd	0.11%
Bharat Petroleum Corporation Ltd.	0.10%
Grasim Industries Ltd.	0.10%
Ashok Leyland Ltd	0.09%
Endurance Technologies Ltd.	0.08%
Avenue Supermarts Ltd.	0.07%
PVR Ltd.	0.05%
Voltas Ltd.	0.05%
Bajaj Auto Ltd.	0.04%
HDFC Life Insurance Co. Ltd.	0.04%
Larsen & Toubro Infotech Ltd.	0.04%
Cipla Ltd.	0.02%
Samvardhana Motherson International Ltd.	0.02%
Mothersun Sumi Wiring India Ltd.	0.01%
Government Securities	4.91%
07.96% Maharashtra SDL 2026	1.90%
07.37% Tamil Nadu SDL 2026	1.86%
07.84% Tamil Nadu SDL 2026	1.15%

## Pension Unit Linked Pension Protector Fund

ULIF01408/02/2008PNSPROTECT122

July 2022



ecurity Name	Net Asset (%
Equities	7.14%
Sun Pharmaceuticals Industries Ltd.	0.37%
Ultratech Cement Ltd.	0.36%
Mahindra & Mahindra Ltd.	0.34%
SBI Life Insurance Company Ltd.	0.29%
Asian Paints Ltd.	0.28%
Bajaj Finance Ltd.	0.27%
ITC Ltd.	0.26%
Kotak Mahindra Bank Ltd.	0.26%
Tata Motors Ltd.	0.25%
Tata Consultancy Services Ltd.	0.24%
Bajaj Finance Ltd.	0.23%
PI Industries Ltd.	0.22%
NTPC Ltd.	0.20%
Tech Mahindra Ltd.	0.20%
HCL Technologies Ltd.	0.19%
Titan Company Ltd.	0.19%
United Spirits Ltd.	0.19%
Bharti Airtel Ltd.	0.18%
IndusInd Bank Ltd.	0.18%
Bata India Ltd.	0.17%
Navin Fluorine International Ltd.	0.17%
Bharat Electronics Ltd.	0.16%
Britannia Industries Ltd.	0.16%
Brigade Enterprises Ltd.	0.15%
Page Industries Ltd.	0.15%
Dr Reddys Laboratories Ltd.	0.14%
Eicher Motors Ltd.	0.14%
Tata Steel Ltd.	0.14%
Hindalco Industries Ltd.	0.13%
Divis Laboratories Ltd.	0.12%
Jubilant Foodworks Ltd	0.11%
Bharat Petroleum Corporation Ltd.	0.10%
Grasim Industries Ltd.	0.10%
Ashok Leyland Ltd	0.09%
Endurance Technologies Ltd.	0.08%
Avenue Supermarts Ltd.	0.07%
PVR Ltd.	0.05%
Voltas Ltd.	0.05%
Bajaj Auto Ltd.	0.04%
HDFC Life Insurance Co. Ltd.	0.04%
Larsen & Toubro Infotech Ltd.	0.04%
Cipla Ltd.	0.02%
Samvardhana Motherson International Ltd.	0.01%
Mothersun Sumi Wiring India Ltd.	0.01%
Goverment Securities	3.71%
07.37% Tamil Nadu SDL 2026	1.78%
07.84% Tamil Nadu SDL 2026	1.10%
07.80% Tamilnadu SDL 2032	0.83%
Corporate Bonds	0.59%

## Pension Unit Linked Pension Balanced Fund

ULIF00311/02/2003PNSBALANCE122

July 2022



Security Name	Net Asset (%
Equities	<b>16.42</b> %
Hindustan Unilever Ltd.	0.85%
Ultratech Cement Ltd.	0.83%
Mahindra & Mahindra Ltd.	0.79%
SBI Life Insurance Company Ltd.	0.67%
Asian Paints Ltd.	0.63%
Bajaj Finance Ltd.	0.62%
ITC Ltd.	0.60%
Kotak Mahindra Bank Ltd.	0.58%
Tata Motors Ltd.	0.58%
Tata Consultancy Services Ltd.	0.55%
Bajaj Finance Ltd.	0.52%
PI Industries Ltd.	0.52%
NTPC Ltd.	0.48%
Tech Mahindra Ltd.	0.46%
Titan Company Ltd.	0.44%
HCL Technologies Ltd.	0.43%
United Spirits Ltd.	0.43%
ndusInd Bank Ltd.	0.42%
Bharti Airtel Ltd.	0.41%
Page Industries Ltd.	0.40%
Bata India Ltd.	0.39%
Navin Fluorine International Ltd.	0.38%
Bharat Electronics Ltd.	0.37%
Britannia Industries Ltd.	0.37%
Eicher Motors Ltd.	
Brigade Enterprises Ltd.	0.34%
<u> </u>	0.33%
Dr Reddys Laboratories Ltd. Tata Steel Ltd.	0.31%
Hindalco Industries Ltd.	
Divis Laboratories Ltd.	0.30% 0.27%
Jubilant Foodworks Ltd	
	0.24%
Bharat Petroleum Corporation Ltd.	0.22%
Grasim Industries Ltd.	0.22%
Ashok Leyland Ltd	0.20%
Endurance Technologies Ltd.	0.19%
Avenue Supermarts Ltd.	0.16%
PVR Ltd.	0.11%
Voltas Ltd.	0.11%
HDFC Life Insurance Co. Ltd.	0.10%
Bajaj Auto Ltd.	0.09%
Larsen & Toubro Infotech Ltd.	0.08%
Cipla Ltd.	0.05%
Samvardhana Motherson International Ltd.	0.03%
Mothersun Sumi Wiring India Ltd.  Goverment Securities	0.02% <b>5.15%</b>
07.96% Maharashtra SDL 2026	1.44%
07.62% Madhya Pradesh SDL 2026	1.44%
07.37% Tamil Nadu SDL 2026	1.41%
07.84% Tamil Nadu SDL 2026	0.86%
Corporate Bonds	0.11%
Piramal Capital & Housing Finance Ltd.	0.11%

## Pension Unit Linked Pension Growth Fund

ULIF00703/03/2005PNSNGROWTH122

July 2022



ecurity Name	Net Asset (%
Equities	27.04%
Maruti Suzuki India Ltd.	1.46%
Sun Pharmaceuticals Industries Ltd.	1.35%
Hindustan Unilever Ltd.	1.34%
Ultratech Cement Ltd.	1.31%
Mahindra & Mahindra Ltd.	1.23%
Asian Paints Ltd.	0.99%
Bajaj Finance Ltd.	0.97%
SBI Life Insurance Company Ltd.	0.97%
Tata Motors Ltd.	0.90%
Tata Consultancy Services Ltd.	0.86%
Bajaj Finance Ltd.	0.81%
ITC Ltd.	0.81%
PI Industries Ltd.	0.80%
Tech Mahindra Ltd.	0.72%
NTPC Ltd.	0.72%
United Spirits Ltd.	0.68%
Bharti Airtel Ltd.	0.65%
Titan Company Ltd.	0.64%
Bata India Ltd.	0.61%
Britannia Industries Ltd.	0.59%
Navin Fluorine International Ltd.	0.59%
Page Industries Ltd.	0.59%
Bharat Electronics Ltd.	0.57%
HCL Technologies Ltd.	0.57%
Brigade Enterprises Ltd.	0.52%
Dr Reddys Laboratories Ltd.	0.52%
Eicher Motors Ltd.	0.52%
Tata Steel Ltd.	0.49%
Hindalco Industries Ltd.	0.47%
Industrid Bank Ltd.	0.44%
Divis Laboratories Ltd.	0.42%
Kotak Mahindra Bank Ltd.	0.42%
Jubilant Foodworks Ltd	0.42%
Grasim Industries Ltd.	0.35%
Bharat Petroleum Corporation Ltd.	0.34%
Ashok Leyland Ltd	0.32%
Endurance Technologies Ltd.	0.28%
Voltas Ltd.	0.17%
PVR Ltd.	0.17%
HDFC Life Insurance Co. Ltd.	0.15%
Bajaj Auto Ltd.	0.14%
Larsen & Toubro Infotech Ltd.	0.13%
Cipla Ltd.	0.08%
Goverment Securities 07.96% Maharashtra SDL 2026	3.52%
07.62% Madhya Pradesh SDL 2026	0.99% 0.98%
07.82% Madriya Fradesh 3DL 2026 07.37% Tamil Nadu SDL 2026	0.98%
07.84% Tamil Nadu SDL 2026	0.58%
Corporate Bonds  Piramal Capital & Housing Finance Ltd.	0.08%

## Pension Unit Linked Pension Index Fund

ULIF01122/01/2008PN\$NINDEXF122

July 2022



ecurity Name	Net Asset (%)
Equities	43.45%
Maruti Suzuki India Ltd.	2.57%
Sun Pharmaceuticals Industries Ltd.	2.36%
Ultratech Cement Ltd.	2.29%
ITC Ltd.	2.29%
State Bank of India	2.28%
Mahindra & Mahindra Ltd.	2.15%
Asian Paints Ltd.	2.02%
Tata Motors Ltd.	1.79%
SBI Life Insurance Company Ltd.	1.70%
Bajaj Finance Ltd.	1.60%
Bharti Airtel Ltd.	1.43%
Bajaj Finance Ltd.	1.42%
Titan Company Ltd.	1.40%
Nippon India Mutual Fund	1.38%
NTPC Ltd.	1.27%
HCL Technologies Ltd.	1.15%
Tata Consultancy Services Ltd.	1.13%
Tech Mahindra Ltd.	1.10%
Bajaj Auto Ltd.	1.04%
Britannia Industries Ltd.	1.03%
Dr Reddys Laboratories Ltd.	0.98%
Eicher Motors Ltd.	0.92%
Grasim Industries Ltd.	0.90%
Hindalco Industries Ltd.	0.87%
Tata Steel Ltd.	0.85%
Divis Laboratories Ltd.	0.73%
Tata Consumer Products Ltd.	0.63%
Bharat Petroleum Corporation Ltd.	0.60%
UPL Ltd.	0.56%
Adani Ports and Special Economic Zone Ltd.	0.54%
Hero MotoCorp Ltd.	0.49%
IndusInd Bank Ltd.	0.48%
HDFC Life Insurance Co. Ltd.	0.37%
JSW Steel Ltd.	0.33%
Nestle India Ltd.	0.22%
Kotak Mahindra Bank Ltd.	0.19%
Apollo Hospitals Enterprise Ltd.	0.15%
Cipla Ltd.	0.14%
Oil & Natural Gas Corpn Ltd.	0.10%

## Pension Unit Linked Pension Infrastructure Fund

ULIF02525/01/2010PNSNINFRAF122

July 2022



Security Name	Net Asset (%)
Equities	45.95%
Oil & Natural Gas Corpn Ltd.	2.98%
Transport Corporation of India	2.94%
Bajaj Finance Ltd.	2.89%
Indian Railway Catering and Tourism Corporation Ltd.	2.58%
Ahluwalia Contracts Ltd.	2.52%
Cholamandalam Investment and Finance Company Ltd.	2.47%
Container Corporation Of India Ltd.	2.46%
Indraprastha Gas Ltd.	2.32%
Tata Power Co. Ltd.	2.30%
Bharat Petroleum Corporation Ltd.	2.01%
Oberoi Realty Ltd.	1.98%
Bharat Electronics Ltd.	1.96%
Adani Ports and Special Economic Zone Ltd.	1.96%
Apollo Hospitals Enterprise Ltd.	1.94%
Brigade Enterprises Ltd.	1.94%
Indian Oil Corporation Ltd.	1.75%
Gail (India) Ltd.	1.68%
Ashok Leyland Ltd	1.07%
Hindustan Petroleum Corporation Ltd.	0.99%
Hindustan Aeronautics Ltd.	0.98%
State Bank of India	0.83%
Bharat Forge Ltd.	0.79%
Shree Cement Ltd.	0.74%
Kotak Mahindra Bank Ltd.	0.73%
Tata Steel Ltd.	0.59%
Hindalco Industries Ltd.	0.55%



July 2022



Security Name	Net Asset (%)
Equities	33.88%
Bharat Electronics Ltd.	4.04%
Kotak Mahindra Mutual Fund	4.00%
Indian Oil Corporation Ltd.	3.51%
Gail (India) Ltd.	3.46%
Power Finance Corporation Ltd.	3.33%
Rural Electrification Corporation	3.28%
Indraprastha Gas Ltd.	2.97%
Hindustan Aeronautics Ltd.	2.96%
Hindustan Petroleum Corporation Ltd.	2.02%
Steel Authority of India Ltd.	1.25%
National Mineral Development Corporation Ltd.	1.00%
Oil India Ltd.	0.86%
Gujarat Gas Co. Ltd.	0.71%
Gujarat State Petronet Ltd.	0.49%

## Pension Unit Linked Pension Protector Fund-II





### Fund Annexure Details (Other Than Top 10 Securities)

ecurity Name	Net Asset (%
Equities	7.36%
Hindustan Unilever Ltd.	0.37%
Ultratech Cement Ltd.	0.36%
Mahindra & Mahindra Ltd.	0.35%
SBI Life Insurance Company Ltd.	0.30%
Bajaj Finance Ltd.	0.29%
Asian Paints Ltd.	0.28%
ITC Ltd.	0.26%
Kotak Mahindra Bank Ltd.	0.26%
Tata Motors Ltd.	0.25%
Tata Consultancy Services Ltd.	0.25%
Bajaj Finance Ltd.	0.24%
PI Industries Ltd.	0.23%
Bharti Airtel Ltd.	0.20%
ndusInd Bank Ltd.	0.20%
NTPC Ltd.	0.20%
Tech Mahindra Ltd.	0.20%
HCL Technologies Ltd.	0.19%
Page Industries Ltd.	0.19%
Titan Company Ltd.	0.19%
United Spirits Ltd.	0.19%
Bata India Ltd.	0.17%
Britannia Industries Ltd.	0.17%
Bharat Electronics Ltd.	0.16%
Eicher Motors Ltd.	0.16%
Navin Fluorine International Ltd.	0.16%
Brigade Enterprises Ltd.	0.15%
Dr Reddys Laboratories Ltd.	0.15%
Tata Steel Ltd.	0.13%
Hindalco Industries Ltd.	0.14%
Divis Laboratories Ltd.	0.13%
21110 2310 01 31 01 100 21 31	
Bharat Petroleum Corporation Ltd.	0.10%
Endurance Technologies Ltd.	0.10%
Grasim Industries Ltd.	0.10%
Jubilant Foodworks Ltd	0.10%
Ashok Leyland Ltd	0.09%
Avenue Supermarts Ltd.	0.08%
Bajaj Auto Ltd.	0.05%
PVR Ltd.	0.05%
Voltas Ltd.	0.05%
HDFC Life Insurance Co. Ltd.	0.04%
Larsen & Toubro Infotech Ltd.	0.04%
Cipla Ltd.	0.02%
Samvardhana Motherson International Ltd.	0.02%
Mothersun Sumi Wiring India Ltd.	0.01%
Government Securities	7.25%
07.96% Maharashtra SDL 2026	2.44%
07.62% Madhya Pradesh SDL 2026	2.42%
07.37% Tamil Nadu SDL 2026	2 39%

2.39%

07.37% Tamil Nadu SDL 2026

## Pension Unit Linked Pension Balanced Fund-II

ULIF02325/01/2010PNBALAN-II122
July 2022



Security Name	Net Asset (%)
Equities	15.22%
Sun Pharmaceuticals Industries Ltd.	0.79%
Ultratech Cement Ltd.	0.76%
Mahindra & Mahindra Ltd.	0.73%
SBI Life Insurance Company Ltd.	0.61%
Asian Paints Ltd.	0.58%
Bajaj Finance Ltd.	0.57%
ITC Ltd.	0.56%
Kotak Mahindra Bank Ltd.	0.54%
Tata Motors Ltd.	0.53%
Tata Consultancy Services Ltd.	0.51%
Bajaj Finance Ltd.	0.47%
PI Industries Ltd.	0.47%
Page Industries Ltd.	0.44%
NTPC Ltd.	0.43%
Tech Mahindra Ltd.	0.42%
Titan Company Ltd.	0.42%
HCL Technologies Ltd.	0.40%
United Spirits Ltd.	0.40%
IndusInd Bank Ltd.	0.39%
Bharti Airtel Ltd.	0.38%
Bata India Ltd.	0.36%
Navin Fluorine International Ltd.	0.35%
Bharat Electronics Ltd.	0.34%
Britannia Industries Ltd.	0.34%
Brigade Enterprises Ltd.	0.31%
Dr Reddys Laboratories Ltd.	0.31%
Eicher Motors Ltd.	0.31%
Tata Steel Ltd.	0.29%
Hindalco Industries Ltd.	0.28%
Divis Laboratories Ltd.	0.25%
Jubilant Foodworks Ltd	0.23%
Bharat Petroleum Corporation Ltd.	0.20%
Grasim Industries Ltd.	0.20%
Ashok Leyland Ltd	0.19%
Endurance Technologies Ltd.	0.17%
Avenue Supermarts Ltd.	0.14%
PVR Ltd.	0.10%
Voltas Ltd.	0.10%
HDFC Life Insurance Co. Ltd.	0.09%
Bajaj Auto Ltd.	0.08%
Larsen & Toubro Infotech Ltd.	0.08%
Cipla Ltd.	0.05%
Samvardhana Motherson International Ltd.	0.03%
Mothersun Sumi Wiring India Ltd.	0.02%
Government Securities	4.11%
07.96% Maharashtra SDL 2026	1.38%
07.62% Madhya Pradesh SDL 2026	1.37%
07.37% Tamil Nadu SDL 2026	1.36%

### Pension Unit Linked Pension Growth Fund-II

ULIF02425/01/2010PNGROWT-II122 July 2022



Equities         26.97%           Maruli Suzuki India Ltd.         1.45%           Lindustan Unliever Ltd.         1.33%           Sun Pharmaceuticals Industries Ltd.         1.33%           Ultratech Cement Ltd.         1.22%           Mahindra & Mahindra Ltd.         1.22%           Asian Paints Ltd.         0.98%           Bajaj Finance Ltd.         0.97%           SB Life Insurance Company Ltd.         0.96%           Tata Motors Ltd.         0.92%           Tata Consultancy Services Ltd.         0.85%           PI Industries Ltd.         0.81%           Bojaj Finance Ltd.         0.81%           Broja Finance Ltd.         0.81%           Broja Finance Ltd.         0.81%           Broja Finance Ltd.         0.81%           Brojaj Finance Ltd.         0.74%           Tech Mohindra Ltd.         0.74%           Tech Mohindra Ltd.         0.66%           Bharti Airle Ltd.         0.66%           Bharti Airle Ltd. </th <th>Security Name</th> <th>Net Asset (%)</th>	Security Name	Net Asset (%)
Hindustan Unilever Ltd.         1.39%           Sun Pharmaceuticals Industries Ltd.         1.33%           Ultratech Cement Ltd.         1.22%           Makindra & Machindra Ltd.         1.22%           Asian Paints Ltd.         0.98%           Bajaj Finance Ltd.         0.97%           SBI Life Insurance Company Ltd.         0.96%           Tata Consultancy Services Ltd.         0.85%           PI Industries Ltd.         0.81%           Bajaj Finance Ltd.         0.81%           ITC Ltd.         0.80%           NTPC Ltd.         0.80%           ITC Ltd.         0.74%           Tech Mahindra Ltd.         0.73%           Titan Company Ltd.         0.71%           United Spirits Ltd.         0.66%           Bhorti Airlet Ltd.         0.64%           Page Industries Ltd.         0.65%           Broti Insuring International Ltd.         0.65%           Broti Industries Ltd.         0.65%           Britannia Industries Ltd.         0.59%           Britannia Industries Ltd.         0.57%           Britannia Industries Ltd.         0.57%           Brigade Enterprises Ltd.         0.57%           Brigade Enterprises Ltd.         0.57%	Equities	26.97%
Sun Pharmaceuticals Industries Ltd.         1.32%           Mothindra & Mahindra Ltd.         1.22%           Asian Paints Ltd.         0.98%           Bajaj Finance Ltd.         0.97%           SBI Life Insurance Company Ltd.         0.96%           Tata Motors Ltd.         0.92%           Tata Consultancy Services Ltd.         0.85%           Plandustries Ltd.         0.81%           Bojaj Finance Ltd.         0.81%           ITC Ltd.         0.80%           NIPC Ltd.         0.74%           Tech Mchindra Ltd.         0.74%           Tech Mchindra Ltd.         0.71%           United Spirits Ltd.         0.66%           Bhartl Airlel Ltd.         0.64%           Page Industries Ltd.         0.63%           Navin Fluorine International Ltd.         0.60%           Britannia Industries Ltd.         0.59%           Britannia Industries Ltd.         0.59%           Britannia Industries Ltd.         0.59%           Brigade Enterprises Ltd.         0.59%           Eicher Motors Ltd.         0.57%           Drivis Laboratories Ltd.         0.59%           Divis Laboratories Ltd.         0.38%           Jubilant Foodworks Ltd         0.38%	Maruti Suzuki India Ltd.	1.45%
Ultratech Cement Ltd.         1.32%           Mahindra & Mahindra Ltd.         1.22%           Asian Points Ltd.         0.98%           Bajaj Finance Ltd.         0.97%           Bl Life Insurance Company Ltd.         0.92%           Tata Motors Ltd.         0.92%           Tata Consultancy Services Ltd.         0.81%           Bajaj Finance Ltd.         0.81%           Bajaj Finance Ltd.         0.81%           TC Ltd.         0.80%           NIPC Ltd.         0.74%           Tech Mahindra Ltd.         0.74%           Tech Mahindra Ltd.         0.74%           Tech Mahindra Ltd.         0.71%           United Spirits Ltd.         0.65%           Bharti Airtel Ltd.         0.65%           Bharti Airtel Ltd.         0.63%           Navin Fluorine International Ltd.         0.60%           Brata India Ltd.         0.60%           HCL Technologies Ltd.         0.59%           Britannia Industries Ltd.         0.59%           Bridgade Enterprises Ltd.         0.52%           Eicher Motors Ltd.         0.52%           Eicher Motors Ltd.         0.51%           Tota Steel Ltd.         0.43%           Inidation Industries Ltd.	Hindustan Unilever Ltd.	1.39%
Mahindra & Mahindra Ltd.         1,22%           Asian Paints Ltd.         0,98%           Bajaj Finance Ltd.         0,97%           SBI Life Insurance Company Ltd.         0,92%           Tata Motors Ltd.         0,92%           Tata Consultancy Services Ltd.         0,81%           Pl Industries Ltd.         0,81%           Bajaj Finance Ltd.         0,81%           Big Finance Ltd.         0,81%           ITC Ltd.         0,80%           ITC Ltd.         0,74%           Tech Mohindra Ltd.         0,73%           Titan Company Ltd.         0,71%           United Spirits Ltd.         0,66%           Bharti Airlet Ltd.         0,66%           Bharti Airlet Ltd.         0,66%           Bata India Ltd.         0,60%           Bcta India Ltd.         0,60%           Bcta India Ltd.         0,60%           Bcta India Ltd.         0,50%           Britannia Industries Ltd.         0,55%           Britannia Industries Ltd.         0,55%           Britannia Industries Ltd.         0,52%           Brigade Enterprises Ltd.         0,52%           Britania Industries Ltd.         0,52%           Brigade Interprises Ltd.         0,5	Sun Pharmaceuticals Industries Ltd.	1.33%
Asian Paints Ltd.         0,97%           Bojoj Finance Ltd.         0,97%           SBI Life Insurance Company Ltd.         0,96%           Tata Motors Ltd.         0,85%           Tata Consultancy Services Ltd.         0,81%           Bojaj Finance Ltd.         0,81%           Bridgi Finance Ltd.         0,81%           MTC Ltd.         0,80%           NTPC Ltd.         0,74%           Tech Mahindra Ltd.         0,74%           Titan Company Ltd.         0,71%           United Spirits Ltd.         0,66%           Bharli Airlel Ltd.         0,66%           Boral India Ltd.         0,66%           Boral India Ltd.         0,60%           Bata India Ltd.         0,60%           Bota India Ltd.         0,60%           Bota India Ltd.         0,60%           Bridannia Industries Ltd.         0,59%           Britannia Industries Ltd.         0,48%           Bicher Motors Ltd.	Ultratech Cement Ltd.	1.32%
Bajaj Finance Ltd.         0.97%           SBI Life Insurance Company Ltd.         0.96%           Tata Motors Ltd.         0.92%           Tata Consultrancy Services Ltd.         0.85%           Pl Industries Ltd.         0.81%           Bajaj Finance Ltd.         0.81%           ITC Ltd.         0.80%           NTPC Ltd.         0.74%           Tech Mahindra Ltd.         0.73%           Titan Company Ltd.         0.71%           United Spirits Ltd.         0.64%           Bharti Airtel Ltd.         0.64%           Page Industries Ltd.         0.63%           Navin Fluorine International Ltd.         0.60%           Bata India Ltd.         0.60%           HCL Technologies Ltd.         0.59%           Britannia Industries Ltd.         0.59%           Britannia Industries Ltd.         0.59%           Bridannia Industries Ltd.         0.59%           Bridania Industries Ltd.         0.59%           Bridania Industries Ltd.         0.59%           Dr Reddys Laboratories Ltd.         0.59%           Dr Reddys Laboratories Ltd.         0.51%           Tata Steel Ltd.         0.48%           Hindalco Industries Ltd.         0.48%	Mahindra & Mahindra Ltd.	1.22%
SBI Life Insurance Company Ltd.         0.96%           Tata Motors Ltd.         0.92%           Tata Consultancy Services Ltd.         0.81%           Pl Industries Ltd.         0.81%           Brigoj Finance Ltd.         0.81%           ITC Ltd.         0.80%           NIPC Ltd.         0.74%           Tech Mathindra Ltd.         0.73%           Titan Company Ltd.         0.71%           United Spirits Ltd.         0.66%           Bharti Airtel Ltd.         0.64%           Page Industries Ltd.         0.63%           Navin Fluorine International Ltd.         0.60%           Bata India Ltd.         0.60%           HCL Technologies Ltd.         0.59%           Britannia Industries Ltd.         0.59%           Britannia Industries Ltd.         0.59%           Britannia Industries Ltd.         0.59%           Bridania Industries Ltd.         0.59%           Bridania Industries Ltd.         0.59%           Driva Reddys Laboratories Ltd.         0.57%           Drivis Laboratories Ltd.         0.51%           Industries Ltd.         0.47%           Divis Laboratories Ltd.         0.34%           Bhard Petroleum Corporation Ltd.         0.34%	Asian Paints Ltd.	0.98%
Tata Motors Ltd.         0.92%           Tata Consultancy Services Ltd.         0.85%           Pl Industries Ltd.         0.81%           Bajaj Finance Ltd.         0.81%           ITC Ltd.         0.80%           NTPC Ltd.         0.74%           Tech Mahindra Ltd.         0.73%           Titan Company Ltd.         0.71%           United Spirits Ltd.         0.66%           Bharti Airlel Ltd.         0.64%           Page Industries Ltd.         0.63%           Navin Fluorine International Ltd.         0.60%           Bata India Ltd.         0.60%           HCL Technologies Ltd.         0.59%           Britannia Industries Ltd.         0.59%           Britannia Industries Ltd.         0.55%           Bharat Electronics Ltd.         0.52%           Bicher Motors Ltd.         0.52%           Dr Reddys Laboratories Ltd.         0.51%           Tata Steel Ltd.         0.48%           Hindaclo Industries Ltd.         0.47%           Industries Ltd.         0.48%           Bharat Petroleum Corporation Ltd.         0.34%           Grosim Industries Ltd.         0.34%           Ashok Leyland Ltd.         0.34%           Kotak Mahindra Ba	Bajaj Finance Ltd.	0.97%
Tata Consultancy Services Ltd.         0.85%           Pl Industries Ltd.         0.81%           Bajaj Finance Ltd.         0.81%           ITC Ltd.         0.80%           NIPC Ltd.         0.74%           Tech Mahindra Ltd.         0.73%           Titan Company Ltd.         0.71%           Unified Spirits Ltd.         0.66%           Bharti Airtel Ltd.         0.64%           Page Industries Ltd.         0.63%           Navin Fluorine International Ltd.         0.60%           Bata India Ltd.         0.60%           HCL Technologies Ltd.         0.59%           Britannia Industries Ltd.         0.59%           Britannia Industries Ltd.         0.59%           Britanda Electronics Ltd.         0.57%           Brigade Enterprises Ltd.         0.52%           Eicher Motors Ltd.         0.52%           Eicher Motors Ltd.         0.51%           Tata Steel Ltd.         0.47%           Hindalco Industries Ltd.         0.47%           Ibvis Laboratories Ltd.         0.38%           Bharat Petroleum Corporation Ltd.         0.34%           Bharat Petroleum Corporation Ltd.         0.34%           Kotak Mahindra Bank Ltd.         0.30%	SBI Life Insurance Company Ltd.	0.96%
Pl Industries Ltd.         0.81%           Bajaj Finance Ltd.         0.80%           ITC Ltd.         0.80%           NIPC Ltd.         0.74%           Tech Mahindra Ltd.         0.73%           Titan Company Ltd.         0.71%           United Spirits Ltd.         0.66%           Bharti Airtel Ltd.         0.64%           Page Industries Ltd.         0.63%           Navin Fluorine International Ltd.         0.60%           Bata India Ltd.         0.60%           HCL Technologies Ltd.         0.59%           Britannia Industries Ltd.         0.59%           Britannia Industries Ltd.         0.57%           Brigade Enterprises Ltd.         0.57%           Brigade Enterprises Ltd.         0.52%           Eicher Motors Ltd.         0.52%           Eicher Motors Ltd.         0.52%           Fich Reddys Laboratories Ltd.         0.49%           Hindalco Industries Ltd.         0.47%           Divis Laboratories Ltd.         0.47%           Divis Laboratories Ltd.         0.43%           Industries End.         0.38%           Bharat Petroleum Corporation Ltd.         0.34%           Grasim Industries Ltd.         0.32%           Kotak	Tata Motors Ltd.	0.92%
Bajaj Finance Ltd.         0.80%           ITC Ltd.         0.80%           NTPC Ltd.         0.74%           Tech Mahindra Ltd.         0.73%           Titan Company Ltd.         0.71%           United Spirits Ltd.         0.66%           Bharti Airtel Ltd.         0.66%           Page Industries Ltd.         0.63%           Navin Fluorine International Ltd.         0.60%           Bata India Ltd.         0.60%           HCL Technologies Ltd.         0.59%           Britannia Industries Ltd.         0.58%           Bharat Electronics Ltd.         0.59%           Brigade Enterprises Ltd.         0.52%           Eicher Motors Ltd.         0.52%           Dr Reddys Laboratories Ltd.         0.51%           Tata Steel Ltd.         0.48%           Hindalco Industries Ltd.         0.48%           Hindalco Industries Ltd.         0.43%           Industnd Bank Ltd.         0.38%           Jubilant Foodworks Ltd         0.38%           Bharat Petroleum Corporation Ltd.         0.34%           Grasim Industries Ltd.         0.34%           Kotak Mahindra Bank Ltd.         0.32%           Endurance Technologies Ltd.         0.28%	Tata Consultancy Services Ltd.	0.85%
ITC Ltd.         0.80%           NTPC Ltd.         0.74%           Tech Mahindra Ltd.         0.73%           Titan Company Ltd.         0.71%           United Spirits Ltd.         0.66%           Bharti Airtel Ltd.         0.64%           Page Industries Ltd.         0.63%           Navin Fluorine International Ltd.         0.60%           Bata India Ltd.         0.60%           Bata India Ltd.         0.60%           Britannia Industries Ltd.         0.59%           Britannia Industries Ltd.         0.59%           Bharat Electronics Ltd.         0.57%           Brigade Enterprises Ltd.         0.52%           Eicher Motors Ltd.         0.52%           Dr Reddys Laboratories Ltd.         0.51%           Tata Steel Ltd.         0.48%           Hindalco Industries Ltd.         0.48%           Hindalco Industries Ltd.         0.47%           Divis Laboratories Ltd.         0.43%           Industria Bank Ltd.         0.38%           Bharat Petroleum Corporation Ltd.         0.34%           Grasim Industries Ltd.         0.34%           Kotak Mahindra Bank Ltd.         0.30%           Endurance Technologies Ltd.         0.28%           <	PI Industries Ltd.	0.81%
NTPC Ltd.         0.74%           Tech Mahindra Ltd.         0.73%           Titan Company Ltd.         0.71%           United Spirits Ltd.         0.66%           Bharti Airtel Ltd.         0.64%           Page Industries Ltd.         0.63%           Navin Fluorine International Ltd.         0.60%           Bata India Ltd.         0.60%           HCL Technologies Ltd.         0.59%           Britannia Industries Ltd.         0.59%           Britannia Industries Ltd.         0.58%           Bharat Electronics Ltd.         0.57%           Brigade Enterprises Ltd.         0.52%           Eicher Motors Ltd.         0.52%           Dr Reddys Laboratories Ltd.         0.51%           Tata Steel Ltd.         0.48%           Hindalco Industries Ltd.         0.48%           Industries Ltd.         0.43%           Industries Ltd.         0.43%           Industries Ltd.         0.38%           Bharat Petroleum Corporation Ltd.         0.34%           Grasim Industries Ltd.         0.34%           Kotak Mahindra Bank Ltd.         0.32%           Kotak Mahindra Bank Ltd.         0.17%           Voltas Ltd.         0.17%           HDFC Life In	Bajaj Finance Ltd.	0.81%
Tech Mahindra Ltd.         0.73%           Titan Company Ltd.         0.71%           United Spirits Ltd.         0.66%           Bharti Airtel Ltd.         0.64%           Page Industries Ltd.         0.63%           Navin Fluorine International Ltd.         0.60%           Bata India Ltd.         0.60%           HCL Technologies Ltd.         0.59%           Britannia Industries Ltd.         0.58%           Bharat Electronics Ltd.         0.55%           Brigade Enterprises Ltd.         0.52%           Bricher Motors Ltd.         0.52%           Dr Reddys Laboratories Ltd.         0.51%           Tata Steel Ltd.         0.48%           Hindalco Industries Ltd.         0.47%           Divis Laboratories Ltd.         0.43%           IndusInd Bank Ltd.         0.38%           Bharat Petroleum Corporation Ltd.         0.34%           Grasim Industries Ltd.         0.34%           Ashok Leyland Ltd         0.32%           Kotak Mahindra Bank Ltd.         0.30%           Endurance Technologies Ltd.         0.28%           PVR Ltd.         0.17%           Voltas Ltd.         0.14%           Bajaj Auto Ltd.         0.14%           Larsen	ITC Ltd.	0.80%
Titan Company Ltd.         0.71%           United Spirits Ltd.         0.66%           Bharti Airtel Ltd.         0.64%           Page Industries Ltd.         0.63%           Navin Fluorine International Ltd.         0.60%           Bata India Ltd.         0.60%           HCL Technologies Ltd.         0.59%           Britannia Industries Ltd.         0.59%           Bharat Electronics Ltd.         0.57%           Brigade Enterprises Ltd.         0.52%           Eicher Motors Ltd.         0.52%           Dr Reddys Laboratories Ltd.         0.51%           Tata Steel Ltd.         0.48%           Hindalco Industries Ltd.         0.47%           Divis Laboratories Ltd.         0.43%           Industria Bank Ltd.         0.38%           Jubilant Foodworks Ltd         0.38%           Bharat Petroleum Corporation Ltd.         0.34%           Grasim Industries Ltd.         0.34%           Kotak Mahindra Bank Ltd.         0.30%           Endurance Technologies Ltd.         0.28%           PVR Ltd.         0.17%           Voltas Ltd.         0.17%           HDFC Life Insurance Co. Ltd.         0.15%           Bajaj Auto Ltd.         0.14%	NTPC Ltd.	0.74%
United Spirits Ltd.         0.66%           Bharti Airtel Ltd.         0.64%           Page Industries Ltd.         0.63%           Navin Fluorine International Ltd.         0.60%           Bata India Ltd.         0.60%           HCL Technologies Ltd.         0.59%           Britannia Industries Ltd.         0.58%           Bharat Electronics Ltd.         0.57%           Brigade Enterprises Ltd.         0.52%           Eicher Motors Ltd.         0.52%           Dr Reddys Laboratories Ltd.         0.51%           Tata Steel Ltd.         0.48%           Hindalco Industries Ltd.         0.47%           Divis Laboratories Ltd.         0.43%           Industria Bank Ltd.         0.38%           Jubilant Foodworks Ltd         0.38%           Bharat Petroleum Corporation Ltd.         0.34%           Grasim Industries Ltd.         0.34%           Kotak Mahindra Bank Ltd.         0.30%           Endurance Technologies Ltd.         0.28%           PVR Ltd.         0.17%           Voltas Ltd.         0.17%           HDFC Life Insurance Co. Ltd.         0.15%           Bajaj Auto Ltd.         0.14%           Larsen & Toubro Infotech Ltd.         0.14%	Tech Mahindra Ltd.	0.73%
Bharti Airtel Ltd.         0.44%           Page Industries Ltd.         0.43%           Navin Fluorine International Ltd.         0.40%           Bata India Ltd.         0.60%           HCL Technologies Ltd.         0.59%           Britannia Industries Ltd.         0.58%           Bharat Electronics Ltd.         0.57%           Brigade Enterprises Ltd.         0.52%           Eicher Motors Ltd.         0.52%           Dr Reddys Laboratories Ltd.         0.51%           Tata Steel Ltd.         0.48%           Hindalco Industries Ltd.         0.47%           Divis Laboratories Ltd.         0.43%           Industrial Bank Ltd.         0.38%           Jubilant Foodworks Ltd         0.38%           Bharat Petroleum Corporation Ltd.         0.34%           Grasim Industries Ltd.         0.34%           Ashok Leyland Ltd         0.32%           Kotak Mahindra Bank Ltd.         0.30%           Endurance Technologies Ltd.         0.17%           Voltas Ltd.         0.17%           HDFC Life Insurance Co. Ltd.         0.15%           Bajaj Auto Ltd.         0.14%           Larsen & Toubro Infotech Ltd.         0.13%           Cipla Ltd.         0.08%	Titan Company Ltd.	0.71%
Bharti Airtel Ltd.         0.44%           Page Industries Ltd.         0.43%           Navin Fluorine International Ltd.         0.40%           Bata India Ltd.         0.60%           HCL Technologies Ltd.         0.59%           Britannia Industries Ltd.         0.58%           Bharat Electronics Ltd.         0.57%           Brigade Enterprises Ltd.         0.52%           Eicher Motors Ltd.         0.52%           Dr Reddys Laboratories Ltd.         0.51%           Tata Steel Ltd.         0.48%           Hindalco Industries Ltd.         0.47%           Divis Laboratories Ltd.         0.43%           Industrial Bank Ltd.         0.38%           Jubilant Foodworks Ltd         0.38%           Bharat Petroleum Corporation Ltd.         0.34%           Grasim Industries Ltd.         0.34%           Ashok Leyland Ltd         0.32%           Kotak Mahindra Bank Ltd.         0.30%           Endurance Technologies Ltd.         0.17%           Voltas Ltd.         0.17%           HDFC Life Insurance Co. Ltd.         0.15%           Bajaj Auto Ltd.         0.14%           Larsen & Toubro Infotech Ltd.         0.13%           Cipla Ltd.         0.08%		0.66%
Navin Fluorine International Ltd.         0.60%           Bata India Ltd.         0.60%           HCL Technologies Ltd.         0.59%           Britannia Industries Ltd.         0.58%           Bharat Electronics Ltd.         0.57%           Brigade Enterprises Ltd.         0.52%           Eicher Motors Ltd.         0.52%           Dr Reddys Laboratories Ltd.         0.51%           Tata Steel Ltd.         0.48%           Hindalco Industries Ltd.         0.47%           Divis Laboratories Ltd.         0.43%           Industria Bank Ltd.         0.38%           Jubilant Foodworks Ltd         0.38%           Bharat Petroleum Corporation Ltd.         0.34%           Grasim Industries Ltd.         0.34%           Ashok Leyland Ltd         0.32%           Kotak Mahindra Bank Ltd.         0.30%           Endurance Technologies Ltd.         0.28%           PVR Ltd.         0.17%           Voltas Ltd.         0.15%           Bajaj Auto Ltd.         0.15%           Larsen & Toubro Infotech Ltd.         0.13%           Cipla Ltd.         0.08%           Goverment Securities         0.99%           07.37% Tamil Nadu SDL 2026         0.99%	Bharti Airtel Ltd.	0.64%
Bata India Ltd.         0.60%           HCL Technologies Ltd.         0.59%           Britannia Industries Ltd.         0.58%           Bharat Electronics Ltd.         0.57%           Brigade Enterprises Ltd.         0.52%           Eicher Motors Ltd.         0.52%           Dr Reddys Laboratories Ltd.         0.51%           Tata Steel Ltd.         0.48%           Hindalco Industries Ltd.         0.47%           Divis Laboratories Ltd.         0.43%           IndusInd Bank Ltd.         0.38%           Jubilant Foodworks Ltd         0.38%           Bharat Petroleum Corporation Ltd.         0.34%           Grasim Industries Ltd.         0.34%           Ashok Leyland Ltd         0.32%           Kotak Mahindra Bank Ltd.         0.30%           Endurance Technologies Ltd.         0.28%           PVR Ltd.         0.17%           Voltas Ltd.         0.17%           HDFC Life Insurance Co. Ltd.         0.15%           Bajaj Auto Ltd.         0.14%           Larsen & Toubro Infotech Ltd.         0.13%           Cipla Ltd.         0.08%           Goverment Securities         0.63%           07.62% Madhya Pradesh SDL 2026         0.99%	Page Industries Ltd.	0.63%
HCL Technologies Ltd.       0.59%         Britannia Industries Ltd.       0.58%         Bharat Electronics Ltd.       0.57%         Brigade Enterprises Ltd.       0.52%         Eicher Motors Ltd.       0.52%         Dr Reddys Laboratories Ltd.       0.51%         Tata Steel Ltd.       0.48%         Hindalco Industries Ltd.       0.47%         Divis Laboratories Ltd.       0.43%         Industnd Bank Ltd.       0.38%         Jubilant Foodworks Ltd       0.38%         Bharat Petroleum Corporation Ltd.       0.34%         Grasim Industries Ltd.       0.34%         Ashok Leyland Ltd       0.32%         Kotak Mahindra Bank Ltd.       0.30%         Endurance Technologies Ltd.       0.28%         PVR Ltd.       0.17%         Voltas Ltd.       0.17%         HDFC Life Insurance Co. Ltd.       0.15%         Bajoj Auto Ltd.       0.14%         Larsen & Toubro Infotech Ltd.       0.13%         Cipla Ltd.       0.08%         Goverment Securities       2.63%         07.62% Madhya Pradesh SDL 2026       0.99%         07.37% Tamil Nadu SDL 2026       0.99%	Navin Fluorine International Ltd.	0.60%
Britannia Industries Ltd.         0.58%           Bharat Electronics Ltd.         0.57%           Brigade Enterprises Ltd.         0.52%           Eicher Motors Ltd.         0.52%           Dr Reddys Laboratories Ltd.         0.51%           Tata Steel Ltd.         0.48%           Hindalco Industries Ltd.         0.47%           Divis Laboratories Ltd.         0.43%           Industria Bank Ltd.         0.38%           Jubilant Foodworks Ltd         0.38%           Bharat Petroleum Corporation Ltd.         0.34%           Grasim Industries Ltd.         0.34%           Ashok Leyland Ltd         0.32%           Kotak Mahindra Bank Ltd.         0.30%           Endurance Technologies Ltd.         0.28%           PVR Ltd.         0.17%           HDFC Life Insurance Co. Ltd.         0.17%           Bajaj Auto Ltd.         0.15%           Larsen & Toubro Infotech Ltd.         0.13%           Cipla Ltd.         0.08%           Goverment Securities         2.63%           07.62% Madhya Pradesh SDL 2026         0.99%           07.37% Tamil Nadu SDL 2026         0.99%	Bata India Ltd.	0.60%
Britannia Industries Ltd.         0.58%           Bharat Electronics Ltd.         0.57%           Brigade Enterprises Ltd.         0.52%           Eicher Motors Ltd.         0.52%           Dr Reddys Laboratories Ltd.         0.51%           Tata Steel Ltd.         0.48%           Hindalco Industries Ltd.         0.47%           Divis Laboratories Ltd.         0.43%           Industria Bank Ltd.         0.38%           Jubilant Foodworks Ltd         0.38%           Bharat Petroleum Corporation Ltd.         0.34%           Grasim Industries Ltd.         0.34%           Ashok Leyland Ltd         0.32%           Kotak Mahindra Bank Ltd.         0.30%           Endurance Technologies Ltd.         0.28%           PVR Ltd.         0.17%           HDFC Life Insurance Co. Ltd.         0.17%           Bajaj Auto Ltd.         0.15%           Larsen & Toubro Infotech Ltd.         0.13%           Cipla Ltd.         0.08%           Goverment Securities         2.63%           07.62% Madhya Pradesh SDL 2026         0.99%           07.37% Tamil Nadu SDL 2026         0.99%	HCL Technologies Ltd.	0.59%
Brigade Enterprises Ltd.       0.52%         Eicher Motors Ltd.       0.52%         Dr Reddys Laboratories Ltd.       0.51%         Tata Steel Ltd.       0.48%         Hindalco Industries Ltd.       0.47%         Divis Laboratories Ltd.       0.43%         IndusInd Bank Ltd.       0.38%         Jubilant Foodworks Ltd       0.38%         Bharat Petroleum Corporation Ltd.       0.34%         Grasim Industries Ltd.       0.34%         Ashok Leyland Ltd       0.32%         Kotak Mahindra Bank Ltd.       0.30%         Endurance Technologies Ltd.       0.28%         PVR Ltd.       0.17%         Voltas Ltd.       0.17%         HDFC Life Insurance Co. Ltd.       0.15%         Bajaj Auto Ltd.       0.14%         Larsen & Toubro Infotech Ltd.       0.13%         Cipla Ltd.       0.08%         Goverment Securities       2.63%         07.62% Madhya Pradesh SDL 2026       0.99%         07.37% Tamil Nadu SDL 2026       0.99%	-	0.58%
Eicher Motors Ltd.       0.52%         Dr Reddys Laboratories Ltd.       0.51%         Tata Steel Ltd.       0.48%         Hindalco Industries Ltd.       0.47%         Divis Laboratories Ltd.       0.43%         IndusInd Bank Ltd.       0.38%         Jubilant Foodworks Ltd       0.38%         Bharat Petroleum Corporation Ltd.       0.34%         Grasim Industries Ltd.       0.34%         Ashok Leyland Ltd       0.32%         Kotak Mahindra Bank Ltd.       0.30%         Endurance Technologies Ltd.       0.28%         PVR Ltd.       0.17%         Voltas Ltd.       0.17%         HDFC Life Insurance Co. Ltd.       0.15%         Bajaj Auto Ltd.       0.13%         Larsen & Toubro Infotech Ltd.       0.13%         Cipla Ltd.       0.08%         Goverment Securities       2.63%         07.62% Madhya Pradesh SDL 2026       0.99%         07.37% Tamil Nadu SDL 2026       0.99%	Bharat Electronics Ltd.	0.57%
Eicher Motors Ltd.       0.52%         Dr Reddys Laboratories Ltd.       0.51%         Tata Steel Ltd.       0.48%         Hindalco Industries Ltd.       0.47%         Divis Laboratories Ltd.       0.43%         IndusInd Bank Ltd.       0.38%         Jubilant Foodworks Ltd       0.38%         Bharat Petroleum Corporation Ltd.       0.34%         Grasim Industries Ltd.       0.34%         Ashok Leyland Ltd       0.32%         Kotak Mahindra Bank Ltd.       0.30%         Endurance Technologies Ltd.       0.28%         PVR Ltd.       0.17%         Voltas Ltd.       0.17%         HDFC Life Insurance Co. Ltd.       0.15%         Bajaj Auto Ltd.       0.13%         Larsen & Toubro Infotech Ltd.       0.13%         Cipla Ltd.       0.08%         Goverment Securities       2.63%         07.62% Madhya Pradesh SDL 2026       0.99%         07.37% Tamil Nadu SDL 2026       0.99%	Brigade Enterprises Ltd.	0.52%
Tata Steel Ltd.       0.48%         Hindalco Industries Ltd.       0.47%         Divis Laboratories Ltd.       0.43%         IndusInd Bank Ltd.       0.38%         Jubilant Foodworks Ltd       0.38%         Bharat Petroleum Corporation Ltd.       0.34%         Grasim Industries Ltd.       0.34%         Ashok Leyland Ltd       0.32%         Kotak Mahindra Bank Ltd.       0.30%         Endurance Technologies Ltd.       0.28%         PVR Ltd.       0.17%         Voltas Ltd.       0.17%         HDFC Life Insurance Co. Ltd.       0.15%         Bajaj Auto Ltd.       0.14%         Larsen & Toubro Infotech Ltd.       0.13%         Cipla Ltd.       0.08%         Goverment Securities       0.63%         07.62% Madhya Pradesh SDL 2026       0.99%         07.37% Tamil Nadu SDL 2026       0.98%		
Tata Steel Ltd.       0.48%         Hindalco Industries Ltd.       0.47%         Divis Laboratories Ltd.       0.43%         IndusInd Bank Ltd.       0.38%         Jubilant Foodworks Ltd       0.38%         Bharat Petroleum Corporation Ltd.       0.34%         Grasim Industries Ltd.       0.34%         Ashok Leyland Ltd       0.32%         Kotak Mahindra Bank Ltd.       0.30%         Endurance Technologies Ltd.       0.28%         PVR Ltd.       0.17%         Voltas Ltd.       0.17%         HDFC Life Insurance Co. Ltd.       0.15%         Bajaj Auto Ltd.       0.14%         Larsen & Toubro Infotech Ltd.       0.13%         Cipla Ltd.       0.08%         Goverment Securities       0.63%         07.62% Madhya Pradesh SDL 2026       0.99%         07.37% Tamil Nadu SDL 2026       0.98%	Dr Reddys Laboratories Ltd.	0.51%
Divis Laboratories Ltd.       0.43%         IndusInd Bank Ltd.       0.38%         Jubilant Foodworks Ltd       0.38%         Bharat Petroleum Corporation Ltd.       0.34%         Grasim Industries Ltd.       0.34%         Ashok Leyland Ltd       0.32%         Kotak Mahindra Bank Ltd.       0.30%         Endurance Technologies Ltd.       0.28%         PVR Ltd.       0.17%         Voltas Ltd.       0.17%         HDFC Life Insurance Co. Ltd.       0.15%         Bajaj Auto Ltd.       0.14%         Larsen & Toubro Infotech Ltd.       0.13%         Cipla Ltd.       0.08%         Goverment Securities       2.63%         07.62% Madhya Pradesh SDL 2026       0.99%         07.37% Tamil Nadu SDL 2026       0.98%		
Industed Bank Ltd.       0.38%         Jubilant Foodworks Ltd       0.38%         Bharat Petroleum Corporation Ltd.       0.34%         Grasim Industries Ltd.       0.34%         Ashok Leyland Ltd       0.32%         Kotak Mahindra Bank Ltd.       0.30%         Endurance Technologies Ltd.       0.28%         PVR Ltd.       0.17%         Voltas Ltd.       0.17%         HDFC Life Insurance Co. Ltd.       0.15%         Bajaj Auto Ltd.       0.14%         Larsen & Toubro Infotech Ltd.       0.13%         Cipla Ltd.       0.08%         Goverment Securities       2.63%         07.62% Madhya Pradesh SDL 2026       0.99%         07.37% Tamil Nadu SDL 2026       0.98%	Hindalco Industries Ltd.	0.47%
Industand Bank Ltd.       0.38%         Jubilant Foodworks Ltd       0.38%         Bharat Petroleum Corporation Ltd.       0.34%         Grasim Industries Ltd.       0.34%         Ashok Leyland Ltd       0.32%         Kotak Mahindra Bank Ltd.       0.30%         Endurance Technologies Ltd.       0.28%         PVR Ltd.       0.17%         Voltas Ltd.       0.17%         HDFC Life Insurance Co. Ltd.       0.15%         Bajaj Auto Ltd.       0.14%         Larsen & Toubro Infotech Ltd.       0.13%         Cipla Ltd.       0.08%         Goverment Securities       2.63%         07.62% Madhya Pradesh SDL 2026       0.99%         07.37% Tamil Nadu SDL 2026       0.98%	Divis Laboratories Ltd.	0.43%
Jubilant Foodworks Ltd       0.38%         Bharat Petroleum Corporation Ltd.       0.34%         Grasim Industries Ltd.       0.34%         Ashok Leyland Ltd       0.32%         Kotak Mahindra Bank Ltd.       0.30%         Endurance Technologies Ltd.       0.28%         PVR Ltd.       0.17%         Voltas Ltd.       0.17%         HDFC Life Insurance Co. Ltd.       0.15%         Bajaj Auto Ltd.       0.14%         Larsen & Toubro Infotech Ltd.       0.13%         Cipla Ltd.       0.08%         Goverment Securities       2.63%         07.62% Madhya Pradesh SDL 2026       0.99%         07.37% Tamil Nadu SDL 2026       0.98%	IndusInd Bank Ltd.	
Bharat Petroleum Corporation Ltd.       0.34%         Grasim Industries Ltd.       0.34%         Ashok Leyland Ltd       0.32%         Kotak Mahindra Bank Ltd.       0.30%         Endurance Technologies Ltd.       0.28%         PVR Ltd.       0.17%         Voltas Ltd.       0.17%         HDFC Life Insurance Co. Ltd.       0.15%         Bajaj Auto Ltd.       0.14%         Larsen & Toubro Infotech Ltd.       0.13%         Cipla Ltd.       0.08%         Goverment Securities       2.63%         07.62% Madhya Pradesh SDL 2026       0.99%         07.37% Tamil Nadu SDL 2026       0.98%		
Grasim Industries Ltd.       0.34%         Ashok Leyland Ltd       0.32%         Kotak Mahindra Bank Ltd.       0.30%         Endurance Technologies Ltd.       0.28%         PVR Ltd.       0.17%         Voltas Ltd.       0.17%         HDFC Life Insurance Co. Ltd.       0.15%         Bajaj Auto Ltd.       0.14%         Larsen & Toubro Infotech Ltd.       0.13%         Cipla Ltd.       0.08%         Goverment Securities       2.63%         07.62% Madhya Pradesh SDL 2026       0.99%         07.37% Tamil Nadu SDL 2026       0.98%		
Ashok Leyland Ltd       0.32%         Kotak Mahindra Bank Ltd.       0.30%         Endurance Technologies Ltd.       0.28%         PVR Ltd.       0.17%         Voltas Ltd.       0.17%         HDFC Life Insurance Co. Ltd.       0.15%         Bajaj Auto Ltd.       0.14%         Larsen & Toubro Infotech Ltd.       0.13%         Cipla Ltd.       0.08%         Goverment Securities       2.63%         07.62% Madhya Pradesh SDL 2026       0.99%         07.37% Tamil Nadu SDL 2026       0.98%	·	
Kotak Mahindra Bank Ltd.       0.30%         Endurance Technologies Ltd.       0.28%         PVR Ltd.       0.17%         Voltas Ltd.       0.17%         HDFC Life Insurance Co. Ltd.       0.15%         Bajaj Auto Ltd.       0.14%         Larsen & Toubro Infotech Ltd.       0.13%         Cipla Ltd.       0.08%         Goverment Securities       2.63%         07.62% Madhya Pradesh SDL 2026       0.99%         07.37% Tamil Nadu SDL 2026       0.98%		
Endurance Technologies Ltd. 0.28%  PVR Ltd. 0.17%  Voltas Ltd. 0.17%  HDFC Life Insurance Co. Ltd. 0.15%  Bajaj Auto Ltd. 0.14%  Larsen & Toubro Infotech Ltd. 0.13%  Cipla Ltd. 0.08%  Goverment Securities 2.63%  07.37% Tamil Nadu SDL 2026 0.99%  0.98%		
PVR Ltd.       0.17%         Voltas Ltd.       0.17%         HDFC Life Insurance Co. Ltd.       0.15%         Bajaj Auto Ltd.       0.14%         Larsen & Toubro Infotech Ltd.       0.13%         Cipla Ltd.       0.08%         Goverment Securities       2.63%         07.62% Madhya Pradesh SDL 2026       0.99%         07.37% Tamil Nadu SDL 2026       0.98%		
Voltas Ltd.       0.17%         HDFC Life Insurance Co. Ltd.       0.15%         Bajaj Auto Ltd.       0.14%         Larsen & Toubro Infotech Ltd.       0.13%         Cipla Ltd.       0.08%         Goverment Securities       2.63%         07.62% Madhya Pradesh SDL 2026       0.99%         07.37% Tamil Nadu SDL 2026       0.98%		
HDFC Life Insurance Co. Ltd. 0.15%  Bajaj Auto Ltd. 0.14%  Larsen & Toubro Infotech Ltd. 0.13%  Cipla Ltd. 0.08%  Government Securities 2.63%  07.62% Madhya Pradesh SDL 2026 0.99%  07.37% Tamil Nadu SDL 2026 0.98%		
Bajaj Auto Ltd.       0.14%         Larsen & Toubro Infotech Ltd.       0.13%         Cipla Ltd.       0.08%         Goverment Securities       2.63%         07.62% Madhya Pradesh SDL 2026       0.99%         07.37% Tamil Nadu SDL 2026       0.98%		
Larsen & Toubro Infotech Ltd.       0.13%         Cipla Ltd.       0.08%         Goverment Securities       2.63%         07.62% Madhya Pradesh SDL 2026       0.99%         07.37% Tamil Nadu SDL 2026       0.98%		
Cipla Ltd.       0.08%         Goverment Securities       2.63%         07.62% Madhya Pradesh SDL 2026       0.99%         07.37% Tamil Nadu SDL 2026       0.98%		
Government Securities         2.63%           07.62% Madhya Pradesh SDL 2026         0.99%           07.37% Tamil Nadu SDL 2026         0.98%		
07.62% Madhya Pradesh SDL 2026       0.99%         07.37% Tamil Nadu SDL 2026       0.98%		
07.37% Tamil Nadu SDL 2026 0.98%		
07.84% Tamil Nadu SDL 2026 0.66%	07.37% Tamil Nadu SDL 2026	
	07.84% Tamil Nadu SDL 2026	0.66%

## Pension Unit Linked Pension Index Fund-II

ULIF02625/01/2010PNINDEX-II122

July 2022



Security Name	Net Asset (%)
Equities	43.75%
Axis Bank Ltd.	2.62%
Sun Pharmaceuticals Industries Ltd.	2.41%
ITC Ltd.	2.37%
Ultratech Cement Ltd.	2.34%
State Bank of India	2.24%
Mahindra & Mahindra Ltd.	2.16%
Asian Paints Ltd.	2.01%
Tata Motors Ltd.	1.82%
SBI Life Insurance Company Ltd.	1.70%
Bajaj Finance Ltd.	1.62%
Bajaj Finance Ltd.	1.45%
Bharti Airtel Ltd.	1.44%
Titan Company Ltd.	1.38%
NTPC Ltd.	1.30%
Nippon India Mutual Fund	1.29%
Tata Consultancy Services Ltd.	1.15%
HCL Technologies Ltd.	1.14%
Tech Mahindra Ltd.	1.12%
Bajaj Auto Ltd.	1.03%
Britannia Industries Ltd.	1.03%
Dr Reddys Laboratories Ltd.	1.00%
Eicher Motors Ltd.	0.95%
Grasim Industries Ltd.	0.91%
Hindalco Industries Ltd.	0.85%
Tata Steel Ltd.	0.85%
Divis Laboratories Ltd.	0.74%
Tata Consumer Products Ltd.	0.64%
Bharat Petroleum Corporation Ltd.	0.60%
UPL Ltd.	0.56%
Adani Ports and Special Economic Zone Ltd.	0.53%
Hero MotoCorp Ltd.	0.50%
IndusInd Bank Ltd.	0.47%
HDFC Life Insurance Co. Ltd.	0.39%
JSW Steel Ltd.	0.34%
Nestle India Ltd.	0.23%
Kotak Mahindra Bank Ltd.	0.19%
Apollo Hospitals Enterprise Ltd.	0.15%
Cipla Ltd.	0.14%
Oil & Natural Gas Corpn Ltd.	0.09%

Risk control: As a measure of risk control, the investment committee reviews on a quarterly basis, the portfolio composition and the performance vis-a-vis benchmarks of all the funds under management. The investment committee lays down the Investment Mandates and Philosophy which are reviewed periodically. All investments are made within the Parameters laid down by the Investment Mandates and Philosophy.

#### WHERE AND HOW YOU CAN MAKE YOUR PREMIUM PAYMENTS:



Branch Offices

Walk Into any of our branch offices and pay your premium through multiple modes (cash payments upto ₹75,000/- only).



Make payments through Net banking or by submitting the NEFT form to the bank.



Pay your premium online using your Visa or MasterCard Credit Card.



Give ECS instructions to your bank account and make premium payments.



Pay your premium online via net-banking (available with selected banks).



Pay your Premium at any of the Axis Bank Branches.



Free Cheque

Avail this facility if your premium amount is above ₹5,000.



Pay your premium with your credit card (VISA or Master Card) by calling us on 1800-180-2266/1800-103-7766.

#### **CAGR- Compounded Annualised Growth Rate**

For more details on risk factors, terms & condition, please read sales brochures carefully before concluding a sale. Tax benefits are as per applicable tax laws which are subject to change. Past performance are not indicative of future returns. Unit-Linked Life Insurance products are different from traditional insurance products and are subject to risk factors. The premium paid in unit-linked life Insurance policies are subject to investment risks associated with capital markets and the NAVs of the units may go up or down based on the performance of the fund and factors influencing the capital market. The insured is responsible for his/her decisions. Aviva Life Insurance Company India Limited is only the name of the Insurance Company and the various funds offered under this contract are the names of the unit linked life insurance contract and do not in any way indicate the quality of the contract, its future prospects or returns. Please know the associated risks and the applicable charges, from your sales representative or the Intermediary or policy document issued by insurance company. The premiums and funds are subject to certain charges related to the fund or to the premium paid and there is a possibility of increase in charges. The various funds offered under this contract are the names of the funds and do not in any way indicate the quality of these plans, their future prospects and returns. Unit-linked funds are subjects to market risks and there is no assurance or guarantee that the objective of the investment fund will be achieved. Past performance of the investment funds do not indicate the future performance of the same. Investors in the Scheme are not being offered any guaranteed / assured results.

#### Benchmark Indices Provided by CRISIL

The composite indices are computed based on national Asset Allocation (weights for sub indices) provided by Aviva from time to time. Such weights for the sub indices would impact the return of the composite index. CRISIL does not take responsibility of variations in the returns due to such changes in weights for sub indices. CRISIL indices are sole property of CRISIL Limited (CRISIL) indices shall not be copied, retransmitted or redistributed in any manner for any commercial use. CRISIL has taken due care and caution in computation of indices, based on data obtained for any errors or for the results obtained from the use of the indices. CRISIL especially states that it has no financial liability whatsoever to the users of CRISIL indices.

Aviva Trade logo displayed above belongs to Aviva Brands Limited and is used by Aviva Life Insurance Company India Limited under License.

#### **BEWARE OF SPURIOUS I FRAUD PHONE CALLS!**

IRDAI is not involved in activities like selling insurance policies, announcing bonus or investment of premiums. Public receiving such phone calls are requested to lodge a police complaint.

Advt. no. AN Aug 2/22 IRDAI Registration Number: 122



For non-MTNL/BSNL users the number is

0124-2709046

(Monday to Saturday, 8 a.m to 8 p.m)

www.avivaindia.com

#### **Aviva Life Insurance Company India Limited**

401, 4th Floor, Block A, DLF Cyber Park, Sector -20, NH-8, Gurugram, Haryana – 122008

**CIN:** U66010DL2000PLC107880

Tel: +91(0) 124 270 9000-01, Fax: +91(0) 124 257 1214

E-mail: customer services @avivain dia.com

Registered Office: 2nd Floor, Prakashdeep Building, 7 Tolstoy Marg, New Delhi - 110 001